OFFICIAL STATEMENT DATED JUNE 7, 2016

NEW ISSUE-Book-Entry Only

RATINGS: Fitch Ratings "AAA" Moody's "Aa2" Standard & Poor's "AAA" See "OTHER INFORMATION – Ratings"

In the opinion of Bond Counsel, under existing law, interest on the Bonds is excludable from gross income for federal income tax purposes and the Bonds are not private activity bonds. See "Tax Matters" for a discussion of the opinion of Bond Counsel, including a description of alternative minimum tax consequences for corporations.

THE BONDS HAVE NOT BEEN DESIGNATED AS "QUALIFIED TAX-EXEMPT OBLIGATIONS" FOR FINANCIAL INSTITUTIONS.

\$39,185,000 CITY OF ARLINGTON, TEXAS (Tarrant County, Texas) Water and Wastewater System Revenue Bonds, Series 2016A

Due: June 1, as shown on inside of cover page

Dated: June 1, 2016 Interest to accrue from date of delivery.

PAYMENT TERMS...Interest on the \$39,185,000 City of Arlington, Texas, Water and Wastewater System Revenue Bonds, Series 2016A (the "Bonds") will accrue from the date of their delivery to the Initial Purchaser (the "Delivery Date") and will be payable on June 1 and December 1 of each year commencing December 1, 2016 until maturity or prior redemption, and will be calculated on the basis of a 360-day year consisting of twelve 30-day months. The definitive Bonds will be initially registered and delivered only to Cede & Co., as nominee of The Depository Trust Company, New York, New York ("DTC") pursuant to the Book-Entry-Only System described herein. Beneficial ownership of the Bonds may be acquired in denominations of \$5,000 or integral multiples thereof within a maturity. No physical delivery of the Bonds will be made to the owners thereof. Principal of and interest on the Bonds will be payable by the Paying Agent/Registrar to Cede & Co., which will make distribution of the amounts so paid to the participating members of DTC for subsequent payment to the Beneficial Owners of the Bonds. See "THE BONDS - Book-Entry-Only System" herein. The initial Paying Agent/Registrar is Bank of New York Mellon Trust Company N.A., Dallas, Texas (see "THE BONDS - Paying Agent/Registrar").

AUTHORITY FOR ISSUANCE... The Bonds are issued as special obligations of the City of Arlington, Texas (the "City"), issued on parity with the currently Outstanding Bonds (as hereinafter defined). The Bonds are being issued pursuant to the general laws of the State of Texas, particularly Chapter 1502, Texas Government Code, as amended, Article XIII of the City's Home Rule Charter and an ordinance passed by the City Council (the "Ordinance"). The Bonds are special obligations of the City, and together with the Outstanding Bonds and any Additional Bonds, are payable, both as to principal and interest, solely from and secured by a lien on and pledge of the Net Revenues (as defined in the Ordinance) of the City's Water and Wastewater System (the "System"). The Bonds shall not be a charge upon any other income or revenues of the City and shall never constitute an indebtedness or pledge of the general credit or taxing powers of the City. The Ordinance does not create any lien or mortgage on the System and any judgment against the City may not be enforced by the levy and execution against the property owned by the City.

PURPOSE...The proceeds from the sale of the Bonds are being used to provide funds to (i) improve and extend the System; and (ii) to pay costs of issuance associated with the sale of the Bonds.

SEPARATE ISSUES...The Bonds are being offered by the City concurrently with the "City of Arlington, Texas, Combination Tax and Revenue Certificates of Obligation, Taxable Series 2016C" (the "Certificates"). The Bonds and the Certificates are separate and distinct securities offerings being issued and sold independently pursuant to separate official statements and should be reviewed and analyzed independently, including the type of obligation being offered, their terms for payment, the security for its payment, the rights of the holders, and other features.

OPTIONAL REDEMPTION... The City reserves the right, at its option, to redeem Bonds having stated maturities on and after June 1, 2027, in whole or in part in principal amounts of \$5,000 or any integral multiple thereof, on June 1, 2026, or any date thereafter, at the par value thereof plus accrued interest to the date of redemption (see "THE BONDS – Optional Redemption").

LEGALITY... The Bonds are offered for delivery when, as and if issued and received by the Initial Purchasers and subject to the approving opinion of the Attorney General of Texas and the opinion of Bracewell LLP, Dallas, Texas (see Appendix C, "Form of Bond Counsel's Opinion").

DELIVERY... It is expected that the Bonds will be available for delivery through DTC on June 28, 2016.

Maturity Schedule

Maturity	Amount	Rate	Yield	CUSIP ⁽¹⁾	_	Maturity	 Amount	Rate	Yield	CUSIP ⁽¹⁾
2017	\$ 1,955,000	2.000%	0.650%	04184KQP3	-	2027	\$ 1,960,000	5.000%	1.930% (2)	04184KQZ1
2018	1,960,000	2.000%	0.760%	04184KQQ1		2028	1,960,000	5.000%	2.010% (2)	04184KRA5
2019	1,960,000	2.000%	0.910%	04184KQR9		2029	1,960,000	5.000%	2.060% (2)	04184KRB3
2020	1,960,000	2.000%	1.100%	04184KQS7		2030	1,960,000	3.000%	2.550% (2)	04184KRC1
2021	1,960,000	2.000%	1.210%	04184KQT5		2031	1,960,000	3.000%	2.650% (2)	04184KRD9
2022	1,960,000	2.000%	1.340%	04184KQU2		2032	1,960,000	3.000%	2.750% (2)	04184KRE7
2023	1,960,000	2.000%	1.450%	04184KQV0		2033	1,960,000	3.000%	2.850% (2)	04184KRF4
2024	1,960,000	2.000%	1.550%	04184KQW8		2034	1,960,000	3.000%	2.950% (2)	04184KRG2
2025	1,955,000	2.000%	1.670%	04184KQX6		2035	1,960,000	3.000%	3.000%	04184KRH0
2026	1,960,000	5.000%	1.790%	04184KQY4		2036	1,955,000	3.000%	3.050%	04184KRJ6

(Interest to accrue from date of initial delivery)

- ⁽¹⁾ CUSIP is a registered trademark of the American Bankers Association. CUSIP data herein is provided by CUSIP Global Services, managed by S&P Capital IQ on behalf of the American Bankers Association. This data is not intended to create a database and does not serve in any way as a substitute for the CUSIP Services. Neither the City nor the Financial Advisor is responsible for the selection or correctness of the CUSIP numbers set forth herein.
- (2) Yield calculated based upon the assumption that the Bonds designated and sold at a premium will be redeemed on June 1, 2026, the first optional redemption date for the Bonds, at a redemption price of par plus accrued interest to the redemption date.

This Official Statement, which includes the cover page, schedules and the Appendices hereto, does not constitute an offer to sell or the solicitation of an offer to buy in any jurisdiction to any person to whom it is unlawful to make such offer, solicitation or sale.

No dealer, broker, salesperson or other person has been authorized to give information or to make any representation other than those contained in this Official Statement, and, if given or made, such other information or representations must not be relied upon as having been authorized by the City or the Purchasers. This Official Statement, including the appendices and cover page thereto, does not constitute an offer to sell the Bonds in any jurisdiction to any person to whom it is unlawful to make such offer in such jurisdiction.

The information set forth herein has been obtained from the City and other sources believed to be reliable, but such information is not guaranteed as to accuracy or completeness and is not to be construed as the representation, promise or guaranty of the Financial Advisor or the City. Any information and expressions of opinion herein contained are subject to change without notice, and neither the delivery of this Official Statement nor any sale made hereunder shall, under any circumstances, create any implication that there has been no change in the affairs of the City or other matters described herein since the date hereof. See "CONTINUING DISCLOSURE OF INFORMATION" for a description of the City's undertaking to provide certain information on a continuing basis.

Neither the City nor its Financial Advisor makes any representation as to the accuracy, completeness, or adequacy of the information regarding the Depository Trust Company, or its book-entry-only system as such information has been supplied by the Depository Trust Company for use in this Official Statement.

THE BONDS HAVE NOT BEEN REGISTERED UNDER THE SECURITIES ACT OF 1933, AS AMENDED, IN RELIANCE UPON EXEMPTIONS CONTAINED IN SUCH ACT. THE REGISTRATION OF QUALIFICATION OF THE BONDS IN ACCORDANCE WITH APPLICABLE PROVISIONS OF SECURITIES LAW OF THE STATES IN WHICH THE BONDS HAVE BEEN REGISTERED OR QUALIFIED AND THE EXEMPTION FROM REGISTRATION OR QUALIFICATION IN OTHER STATES CANNOT BE REGARDED AS A RECOMMENDATION THEREOF.

The cover page contains certain information for general reference only and is not intended as a summary of this offering. Investors should read the entire Official Statement, including all schedules and appendices attached hereto, to obtain information essential to making an informed investment decision.

THIS OFFICIAL STATEMENT CONTAINS "FORWARD-LOOKING" STATEMENTS WITHIN THE MEANING OF SECTION 21E OF THE SECURITIES EXCHANGE ACT OF 1934, AS AMENDED. SUCH STATEMENTS MAY INVOLVE KNOWN AND UNKNOWN RISKS, UNCERTAINTIES AND OTHER FACTORS WHICH MAY CAUSE THE ACTUAL RESULTS, PERFORMANCE AND ACHIEVEMENTS TO BE DIFFERENT FROM THE FUTURE RESULTS, PERFORMANCE AND ACHIEVEMENTS EXPRESSED OR IMPLIED BY SUCH FORWARD-LOOKING STATEMENTS. INVESTORS ARE CAUTIONED THAT THE ACTUAL RESULTS COULD DIFFER MATERIALLY FROM THOSE SET FORTH IN THE FORWARD-LOOKING STATEMENTS. SEE "OTHER INFORMATION – FORWARD LOOKING STATEMENTS DISCLAIMER."

TABLE OF CONTENTS

OFFICIAL STATEMENT SUMMARY......v

CITY OFFICIALS, STAFF, CONSULTANTS...... vii

INTRODUCTION	1
DESCRIPTION OF THE CITY	
DESCRIPTION OF THE SYSTEM	1

THE BONDS	. 1
DESCRIPTION OF THE BONDS	. 1
PURPOSE	. 1
AUTHORITY FOR ISSUANCE	. 2
SOURCES AND USES OF PROCEEDS	. 2
SECURITY AND RATE COVENANT	2
DEBT SERVICE RESERVE FUND	3
OPTIONAL REDEMPTION	3
NOTICE OF REDEMPTION	3
DEFEASANCE	3
BOOK ENTRY ONLY SYSTEM	4
USE OF CERTAIN TERMS IN OTHER SECTIONS OF THIS OFFICI.	AL
STATEMENT	. 5
EFFECT OF TERMINATION OF BOOK ENTRY ONLY SYSTEM	5
REGISTRATION	. 5
PAYING AGENT/REGISTRAR	. 6
HOLDERS REMEDIES	. 6

THE SYSTEM7
WATER TREATMENT FACILITY
THE DISTRIBUTION SYSTEM
WATER SUPPLY
DROUGHT CONTINGENCY PLAN 10
CONSUMER ANALYSIS DATA11
WASTEWATER FACILITIES12
TREATMENT CONTRACT WITH TRINITY RIVER AUTHORITY 12
TABLE 1 – DEBT SERVICE REQUIREMENTS 14
WATER & WASTEWATER SYSTEM CAPITAL IMPROVEMENT
PROGRAM
PROPOSED CAPITAL IMPROVEMENT PROGRAM15
WATER & WASTEWATER RATES15
HISTORICAL RATE ADJUSTMENTS 17
OPERATING RESERVE
HISTORICAL FINANCIAL INFORMATION
TABLE 2 – WATER & WASTEWATER SYSTEM STATEMENT OF NET
Assets
TABLE 3 – HISTORICAL NET REVENUE AVAILABLE FOR DEBT
Service
TABLE 4 – HISTORICAL NET REVENUES OF THE SYSTEM AND
FINANCIAL RATIOS
INVESTMENTS

INVESTMENTS	
LEGAL INVESTMENTS	
INVESTMENT POLICIES	

Additional Provisions	22
CURRENT INVESTMENTS	22
TABLE 5 – CURRENT INVESTMENTS	22
SELECTED PROVISIONS OF THE ORDINANCE	23
DEFINITIONS	23
RATES	23
VARIOUS FUNDS	
Additional Bonds	25
Amendments	
COVENANTS BY THE CITY	26
TAX MATTERS	
TAX EXEMPTION	
ADDITIONAL FEDERAL INCOME TAX CONSIDERATIONS	
COLLATERAL TAX CONSEQUENCES	
TAX ACCOUNTING TREATMENT OF ORIGINAL ISSUE PREM	
Bonds	
TAX ACCOUNTING TREATMENT OF ORIGINAL ISSUE DISCO	
Bonds	28
	•
CONTINUING DISCLOSURE OF INFORMATION	
ANNUAL REPORTS	
DISCLOSURE EVENT NOTICES	
AVAILABILITY OF INFORMATION FROM NRMSIRS & SID	
LIMITATIONS & AMENDMENTS	
COMPLIANCE WITH PRIOR UNDERTAKINGS	29
OTHER INFORMATION	30
RATINGS	
LITIGATION	
REGISTRATION AND QUALIFICATION OF BONDS FOR SALE	
LEGAL MATTERS	
LEGAL INVESTMENTS & ELIGIBILITY TO SECURE PUBLIC	50
FUNDS IN TEXAS	30
INITIAL PURCHASERS OF THE BONDS	
FINANCIAL ADVISOR	
Forward Looking Statements Disclaimer	
MISCELLANEOUS	
APPENDIX A	
General Information Regarding the City	A
APPENDIX B	
Audited Basic Financial	
Statements of the City of Arlington	
Year Ended September 30, 2015	B
• '	
APPENDIX C	
Form of Bond Counsel Opinion	C

OFFICIAL STATEMENT SUMMARY

This summary is subject in all respects to the more complete information and definitions contained or incorporated in this Official Statement. The offering of the Bonds to potential investors is made only by means of this entire Official Statement. No person is authorized to detach this data page from this Official Statement or to otherwise use it without the entire Official Statement.

ТНЕ СТТҮ	The City of Arlington, Texas (the "City"), is located at the center of the Dallas-Fort Worth Metroplex, between Dallas and Fort Worth and eight miles south of the Dallas/Fort Worth International Airport. The City, which encompasses 99.5 square miles operates under a Council/Manager form of government (see "INTRODUCTION – Description of the City").
THE BONDS	The \$39,185,000 City of Arlington, Texas, Water and Wastewater System Revenue Bonds, Series 2016A, dated June 1, 2016, are issued as serial bonds maturing on June 1 in each of the years 2017 through 2036. (see "THE BONDS - Description of the Bonds").
PAYMENT OF INTEREST	Interest on the Bonds accrues from the delivery date and will be paid on December 1, 2016, and on each June 1 and December 1 thereafter until the earlier of maturity or prior redemption. (See "THE BONDS - Description of the Bonds" and "THE BONDS – Optional Redemption").
AUTHORITY FOR ISSUANCE	The Bonds are authorized and issued pursuant to authority granted by the Constitution and the general laws of the State of Texas, including particularly Chapter 1502, Texas Government Code, as amended, Article XIII of the City's Home Rule Charter and an ordinance passed by the City Council authorizing the issuance of Bonds (the "Ordinance")
SECURITY FOR THE BONDS	The Bonds, together with certain outstanding previously issued bonds (the "Outstanding Bonds") and any additional parity bonds which may be issued in the future (the "Additional Bonds"), constitute special obligations of the City payable as to principal and interest solely from and secured by a pledge of and a lien on the Net Revenues of the City's Water and Wastewater System (the "System") (see "SELECTED PROVISIONS OF THE ORDINANCE – Definitions"). The Bonds are not general obligations of the City, Tarrant County or the State of Texas. Neither the full faith and credit nor the taxing power of the City, Tarrant County or the State of Texas is pledged to the payment of the Bonds.
OPTIONAL REDEMPTION	The City reserves the right, at its option, to redeem the Bonds having stated maturities on and after June 1, 2027, in whole or in part in principal amounts of \$5,000 or any integral multiple thereof, on June 1, 2026, or any date thereafter, at the par value thereof plus accrued interest to the date of redemption (see "THE BONDS – Optional Redemption").
TAX EXEMPTION	In the opinion of Bond Counsel, under existing law, the interest on the Bonds will be excludable from gross income for federal income tax purposes and the Bonds are not private activity bonds. See "TAX MATTERS" herein for a discussion of the opinion of Bond Counsel, including a description of the alternative minimum tax consequences on corporations.
USE OF PROCEEDS	The proceeds from the sale of the Bonds are being used to provide funds to (i) improve and extend the System; and (ii) to pay costs of issuance associated with the sale of the Bonds.
RATINGS	The Bonds have been rated "Aa2" by Moody's Investors Service, Inc. ("Moody's), "AAA" by Standard & Poor's Rating Services, a Standard & Poor's Financial Services LLC business, ("S&P") and "AAA" by Fitch Ratings ("Fitch"). The City's presently outstanding System revenue supported debt has underlying ratings of "Aa2" by Moody's, "AAA" by S&P and "AAA" by Fitch. (see "OTHER INFORMATION – Ratings").
BOOK-ENTRY-ONLY System	The definitive Bonds will be initially registered and delivered only to Cede & Co., the nominee of DTC pursuant to the Book-Entry-Only System described herein. Beneficial ownership of the Bonds may be acquired in denominations of \$5,000 or integral multiples thereof within a maturity. No physical delivery of the Bonds will be made to the beneficial owners thereof. Principal of, premium, if any, and interest on the Bonds will be payable by the Paying Agent/Registrar to Cede & Co., which will make distribution of the amounts so paid to the beneficial owners of the Bonds (see "THE BONDS - Book-Entry-Only System").
PAYMENT RECORD	The City has never defaulted on its revenue obligations and has not defaulted on its bonds payable from ad valorem taxation since 1935, when all such bonds were refunded at par with a reduction in interest rate.

SELECTED FINANCIAL INFORMATION

Fiscal					Net Revenue		
Year		Average	Maximum	Total	Available	Annual Debt	Calculated
Ended	Estimated	Daily	Daily Water	Water	For	Service	Coverage
30-Sep	Population (1)	Pumpage ⁽²⁾	Pumpage ⁽²⁾	Pumped ⁽³⁾	Debt Service	Requirements	of Debt Service
2011	365,530	64.25	114.69	23,451	\$ 45,242,000	\$ 14,804,000	3.06X
2012	365,860	57.99	106.45	21,166	37,471,000	14,250,000	2.63X
2013	365,930	55.20	95.76	20,148	41,788,000	14,777,000	2.83X
2014	369,508	53.04	88.82	19,473	37,967,000	14,683,000	2.59X
2015	369,592	52.48	104.26	19,155	44,279,000	15,602,000	2.84X

⁽¹⁾Estimated by City staff.
 ⁽²⁾Listed in millions of gallons per day.
 ⁽³⁾Listed in millions of gallons.

CITY OFFICIALS, STAFF AND CONSULTANTS

ELECTED OFFICIALS

	Length of	Term	
City Council	Service	Expires	Occupation
Jeff Williams Mayor	1 year	May, 2017	Engineer
Charlie Parker Council Member	4 years	May, 2018	Community Volunteer
Sheri Capehart Council Member	16 years $^{(1)}$	May, 2018	Computer Security Analyst, Retired
Robert Rivera Council Member	11 years	May, 2017	Banker/Vice President
Kathryn Wilemon Mayor Pro Tem	13 years	May, 2017	Community Volunteer
Lana Wolff Council Member	13 years	May, 2017	Community Volunteer
Robert Shepard Council Member	8 years	May, 2018	Attorney
Victoria Farrar – Myers Council Member	Newly Elected	May, 2018	Professor at UTA
Michael Glaspie Council Member	4 years	May, 2017	Church Minister

⁽¹⁾ Served as Council member from May 1999 to May 2003.

SELECTED ADMINISTRATIVE STAFF

		Years of Employment
Name	Position	with City
Trey Yelverton	City Manager	23
Gilbert Perales	Deputy City Manager	9
Theron Bowman	Deputy City Manager	33
Jim Parajon	Deputy City Manager	10
Mike Finley	Director of Finance	20
Teris Solis	City Attorney	25
Mary Supino	City Secretary	6

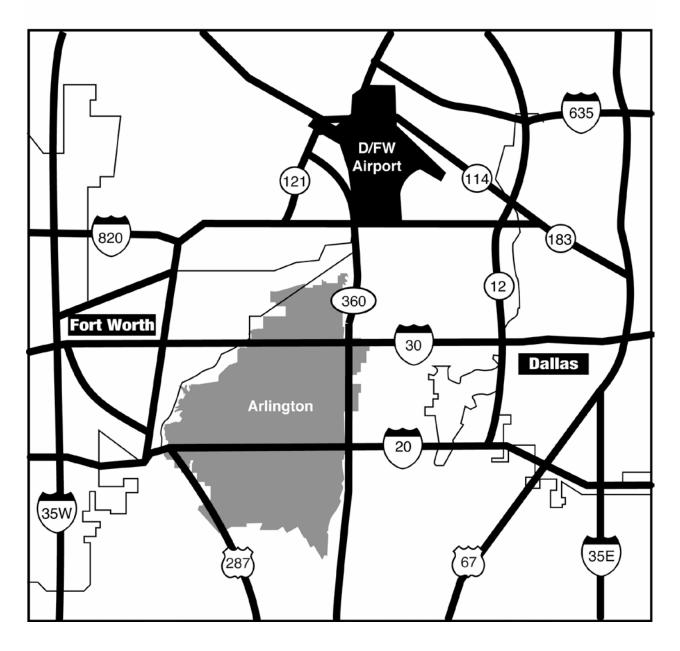
CONSULTANTS, ADVISORS AND INDEPENDENT AUDITORS

Independent Auditors	Grant Thronton L.L.P., Dallas, Texas
Bond Counsel	Bracewell L.L.P., Dallas Texas
Financial Advisor	Estrada Hinojosa & Company, Inc., Dallas, Texas

For additional information regarding the City, please contact:

Mr. Mike Finley		Mr. Dave Gordon
City of Arlington		Estrada Hinojosa & Company, Inc.
101 W. Abram Street, 3 rd Floor	or	1717 Main Street, Suite 4700
Arlington, Texas		Dallas, Texas 75201
(817) 459-6100		(214) 658-1670

Dallas/Fort Worth/Arlington Metropolitan Area



OFFICIAL STATEMENT

RELATING TO

CITY OF ARLINGTON, TEXAS (Tarrant County, Texas)

\$39,185,000 Water and Wastewater System Revenue Bonds, Series 2016A

INTRODUCTION

This Official Statement, which includes the Schedules and Appendices hereto, provides certain information regarding the issuance of \$39,185,000 City of Arlington, Texas Water and Wastewater System Revenue Bonds, Series 2016A (the "Bonds"). Capitalized terms used in this Official Statement have the same meanings assigned to such terms in the Ordinance (hereinafter defined) authorizing the issuance of the Bonds, except as otherwise indicated herein. Reference is made to "Selected Provisions of the Ordinance" which contains defined terms and selected provisions of the Ordinance that are summarized under "The Bonds."

All financial and other information presented in this Official Statement has been provided by the City from its records, except for information expressly attributed to other sources. The presentation of information, including tables of receipts from taxes and other sources, is intended to show recent historic information and is not intended to indicate future or continuing trends in the financial position or other affairs of the City. No representation is made that past experience, as is shown by that financial and other information, will necessarily continue or be repeated in the future (see "FORWARD-LOOKING STATEMENTS").

DESCRIPTION OF THE CITY... The City of Arlington, Texas (the "City"), is located at the center of the Dallas-Fort Worth Metroplex, between Dallas and Fort Worth and eight miles south of the Dallas/Fort Worth International Airport. The City, which encompasses 99.5 square miles, had a 2010 census population of 365,438. The City's Community Development and Planning Department estimates the current population of the City to be 379,370 residents. The City operates under a Council/Manager form of government and provides the following services to the citizens of the City: public safety (police and fire), public works, public welfare, parks and recreation, public health, water and wastewater utilities, and general administrative services. The City operates its water and wastewater system and its sanitary landfill operation as self supporting enterprise funds.

DESCRIPTION OF THE SYSTEM... The City's Water and Wastewater System (the "System") serves a 99.7 square mile area which is relatively coterminous with the corporate boundaries of the City. Administered and managed by the Arlington Water Utilities Department, the System serves approximately 147,685 water utility units.

The City owns and has water rights in Lake Arlington and contracts for additional water supply with the Tarrant Regional Water District ("TRWD"). TRWD provides the City water from the Cedar Creek, Richland Chambers and Benbrook Reservoirs.

Approximately 1,294 miles of sanitary sewer mains ranging in size from six to seventy-two inches comprise the wastewater collection system that services all developed areas within the City limits. Although the City owns and maintains an extensive wastewater collection system, it does not treat its own sewage. The wastewater produced in the City is treated by the Trinity River Authority's Central Regional Wastewater Treatment Plant. (See "The System" herein for a detailed description of the System.)

THE BONDS

DESCRIPTION OF THE BONDS... The Bonds are dated June 1, 2016 (the "Dated Date"), and mature on June 1 in each of the years and in the amounts shown on page ii hereof. Interest will accrue from the Delivery Date and will be computed on the basis of a 360-day year of twelve 30-day months, and will be payable on June 1 and December 1, commencing December 1, 2016 until maturity or prior redemption. The definitive Bonds will be issued only in fully registered form in any integral multiple of \$5,000 for any one maturity and will be initially registered and delivered only to Cede & Co., the nominee of The Depository Trust Company ("DTC") pursuant to the Book-Entry-Only System described herein. No physical delivery of the bonds will be made to the owners thereof. Principal of and interest on the Bonds will be payable by the Paying Agent/Registrar to Cede & Co., which will make distribution of the amounts so paid to the participating members of DTC for subsequent payment to the beneficial owners of the Bonds. See "The Bonds – Book-Entry-Only System" herein.

PURPOSE... The proceeds from the sale of the Bonds are being used to provide funds to (i) improve and extend the System; and (ii) to pay costs of issuance associated with the sale of the Bonds.

AUTHORITY FOR ISSUANCE OF THE BONDS... The Bonds are issued as special obligations of the City, and are being issued pursuant to the general laws of the State of Texas, particularly Chapter 1502, Texas Government Code, as amended, Article XIII, Section 1 of the City's Home Rule Charter and an ordinance (the "Ordinance") passed by the City Council, and are special obligations of the City of Arlington, Texas (the "City"), payable, both as to principal and interest, solely from and secured by a lien on and pledge of the Net Revenues of the Water and Wastewater System (the "System").

SOURCES AND USES OF PROCEEDS... The sources and uses of funds for the Bonds are approximately as follows:

Sources:	
Par amount of the Bonds	\$ 39,185,000.00
Net Premium	 2,567,657.85
Total Sources of Funds	\$ 41,752,657.85
Uses:	
Deposit to Construction Fund	\$ 41,535,000.00
Costs of Issuance	 217,657.85
Total Uses of Funds	\$ 41,752,657.85

SECURITY AND RATE COVENANT...The Bonds, together with certain outstanding previously issued bonds (the "Outstanding Bonds") and any additional parity bonds which may be issued in the future (the "Additional Bonds"), constitute special obligations of the City payable as to principal and interest solely from and secured by a pledge of and a lien on the Net Revenues of the System (see "SELECTED PROVISIONS OF THE ORDINANCE - Definitions"). The Bonds are not general obligations of the City, Tarrant County or the State of Texas. Neither the full faith and credit nor the taxing power of the City, Tarrant County or the State of Texas is pledged to the payment of the Bonds.

The City Council has covenanted in the Ordinance that it will maintain and collect charges for the use of the facilities and the services afforded by the System sufficient to pay all operation, maintenance, depreciation, replacement and betterment charges of the System, establish and maintain the Interest and Sinking Fund and Reserve Fund required for the Outstanding Bonds, the Bonds, and any Additional Bonds, and to produce Net Revenues each year in an amount not less than 1.25 times the average annual principal and interest requirements of the Outstanding Bonds, the Bonds and any Additional Bonds from time to time outstanding.

As of June 28, 2016, the City will have Outstanding Bonds secured by and payable from Net Revenues on parity with the Bonds as follows:

		Outstanding
Issue	Dated Date	Principal Amount
		4 4 6 6 6 6 6 6 6 6 6 6
Water & Wastewater System Revenue Bonds, Series 2007	7/15/2007	\$ 1,200,000
Water & Wastewater System Revenue Bonds, Series 2008	6/15/2008	22,800,000
Water & Wastewater System Revenue Refunding Bonds, Series 2009	4/15/2009	3,670,000
Water & Wastewater System Revenue and Refunding Bonds, Series 2010	6/15/2010	11,820,000
Water & Wastewater System Revenue Bonds, Series 2010	11/19/2010	9,720,000
Water & Wastewater System Revenue Bonds, Series 2012	6/1/2012	13,305,000
Water & Wastewater System Revenue Bonds, Series 2013A	6/1/2013	7,585,000
Water & Wastewater System Revenue Refunding Bonds, Series 2013B	6/1/2013	5,475,000
Water & Wastewater System Revenue Bonds, Series 2014	3/15/2014	3,080,000
Water & Wastewater System Revenue Bonds, Series 2014A	6/1/2014	11,990,000
Water & Wastewater System Revenue Refunding Bonds, Series 2014B	6/1/2014	7,010,000
Water & Wastewater System Revenue Bonds, Series 2015A	5/15/2015	17,325,000
Water & Wastewater System Revenue Refunding Bonds, Series 2015B	5/15/2015	11,910,000
Water & Wastewater System Revenue Bonds, Series 2016	5/1/2016	2,080,000
		\$ 128,970,000

DEBT SERVICE RESERVE FUND... The City has covenanted that it will maintain in the Reserve Fund an amount equal to not less than the average annual principal and interest requirements on the Outstanding Bonds, the Bonds and any Additional Bonds from time to time outstanding (the "Reserve Fund Requirement"), and that upon the issuance of Additional Bonds, it will increase, if necessary, and accumulate such Reserve Fund Requirement in not more than 60 months from the date of such Additional Bonds. As of September 30, 2015, the Debt Service Reserve Fund balance was \$14,143,405. Following delivery of the Bonds, the City will accumulate additional funds into the Reserve Fund, if necessary, to meet the Reserve Fund Requirement for the Bonds and the Outstanding Bonds. (See "SELECTED PROVISIONS OF THE ORDINANCE - Various Funds.")

OPTIONAL REDEMPTION... The City has reserved the right at its option to redeem the Bonds scheduled to mature on and after June 1, 2027 prior to their scheduled maturities, in whole or in part, on June 1, 2026, or on any date thereafter, at par plus accrued interest to the date fixed for redemption in principal amounts of \$5,000 or any integral multiple thereof. If less than all of the Bonds are to be redeemed the City reserves the right to determine the maturity or maturities and the amounts thereof to be redeemed and if less than a maturity is to be redeemed, the Paying Agent/Registrar (or DTC while the Bonds are in Book-Entry-Only form) shall determine by lot or other method that results in random selection, which of the Bonds of such maturities, or portions thereof, shall be redeemed. If any Bond (or portion of the principal amount thereof) shall have been called for redemption and notice of such redemption shall have been given, such Bonds (or the principal amount thereof to be redeemed) shall become due and payable on such redemption date and interest thereon shall cease to accrue from and after the redemption date, provided funds for the payment of the redemption price and accrued interest thereon are held by the Paying Agent/Registrar on the redemption date.

NOTICE OF REDEMPTION... Not less than 30 days prior to an optional redemption date for the Bonds, the City shall cause a notice of redemption to be sent by United States mail, first class, postage prepaid, to the registered owners of the Bonds to be redeemed by optional redemption, in whole or in part, at the address of the registered owner appearing on the registration books of the Paying Agent/Registrar at the close of business on the business day next preceding the date of mailing such notice.

The City reserves the right, in the case of an optional redemption, to give notice of its election or direction to redeem Bonds conditioned upon the occurrence of subsequent events. Such notice may state (i) that the redemption is conditioned upon the deposit of moneys and/or authorized securities, in an amount equal to the amount necessary to effect the redemption, with the Paying Agent/Registrar, or such other entity as may be authorized by law, no later than the redemption date, or (ii) that the City retains the right to rescind such notice at any time on or prior to the scheduled redemption date if the City delivers a certificate of the City to the Paying Agent/Registrar instructing the Paying Agent/Registrar to rescind the redemption notice, and such notice and redemption shall be of no effect if such moneys and/or authorized securities are not so deposited or if the notice is rescinded. The Paying Agent/Registrar shall give prompt notice of any such rescission of a conditional notice of redemption to the affected Owners. Any obligations subject to conditional redemption if such redemption has been rescinded shall remain outstanding, and the rescission of such redemption shall not constitute an event of default. Further, in the case of a conditional redemption, the failure of the City to make moneys and/or authorized securities available in part or in whole on or before the redemption date shall not constitute an event of default.

ANY NOTICE SO MAILED SHALL BE CONCLUSIVELY PRESUMED TO HAVE BEEN DULY GIVEN, WHETHER OR NOT THE REGISTERED OWNER RECEIVES SUCH NOTICE. NOTICE HAVING BEEN SO GIVEN, THE BONDS CALLED FOR REDEMPTION SHALL BECOME DUE AND PAYABLE ON THE SPECIFIED REDEMPTION DATE, AND NOTWITHSTANDING THAT ANY BOND OR PORTION THEREOF HAS NOT BEEN SURRENDERED FOR PAYMENT, INTEREST ON SUCH BOND OR PORTION THEREOF SHALL CEASE TO ACCRUE.

DEFEASANCE... The Ordinance provides that the City may discharge its Bonds to the registered owners of any or all of the Bonds to pay principal, interest and redemption price thereon in any manner permitted by law. Under current Texas law, such discharge may be accomplished by either (i) depositing with the Comptroller of Public Accounts of the State of Texas a sum of money equal to the principal of, premium, if any, and all interest to accrue on the Bonds to maturity or prior redemption or (ii) by depositing with a paying agent, or other authorized escrow agent, amounts sufficient to provide for the payment and/or redemption of the Bonds; provided that such deposits may be invested and reinvested in (a) direct, noncallable obligations of the United States of America, including obligations that are unconditionally guaranteed by the United State of America, (b) noncallable obligations of an agency or instrumentality of the United States of America, including obligations that are unconditionally guaranteed or insured by the agency or instrumentality of the United States of America, including Bonds that are unconditionally guaranteed or insured by the agency or instrumentality and that are rated as to investment quality by a nationally recognized investment rating firm not less than AAA or its equivalent, and (c) noncallable obligations of a state or an agency or a county, municipality, or other political subdivision of a state that have been refunded and on the date the governing body of the City adopts or approves the proceedings authorizing the issuance of refunding bonds to refund the obligations, that are rated as to investment quality by a nationally recognized investment rating firm not less than AAA or its equivalent. The foregoing obligations may be in book-entry-only form, and shall mature and/or bear interest in such amounts as will be sufficient to provide for the scheduled payment and/or redemption of the Bonds. If any such Bonds are to be redeemed prior to their respective dates of maturity, provision must have been made for giving notice of redemption as provided in the Ordinance.

Under current state law, after such deposit as described above, such bonds shall no longer be regarded as outstanding or unpaid. After firm banking and financial arrangements for the discharge and final payment or redemption of the Bonds have been made as described above, all rights of the City to initiate proceedings to call the Bonds for redemption or take any other action amending the terms of the Bonds are extinguished; provided, however, that the right to call the Bonds for redemption is not extinguished if the City: (i) in the proceedings providing for the firm banking and financial arrangements, expressly reserves the right to call the Bonds for redemption; (ii) gives notice of the reservation of that right to the owners of the Bonds immediately following the making of the firm banking and financial arrangements; and (iii) directs that notice of the reservation be included in any redemption notices that it authorizes.

There is no assurance that the current law will not be changed in a manner which would permit investments other than those described above to be made with amounts deposited to defease the Bonds. Because the Ordinance does not contractually limit such investments, registered owners may be deemed to have consented to defeasance with such other investments, notwithstanding the fact that such investments may not be of the same investment quality as those currently permitted under Texas law.

BOOK-ENTRY-ONLY SYSTEM ... This section describes how ownership of the Bonds is to be transferred and how the principal of, premium, if any, and interest on the Bonds are to be paid to and credited by The Depository Trust Company ("DTC"), New York, New York, while the Bonds are registered in its nominee name. The information in this section concerning DTC and the Book-Entry-Only System has been provided by DTC for use in disclosure documents such as this Official Statement. The City and the Purchaser believe the source of such information to be reliable, but take no responsibility for the accuracy or completeness thereof.

The City and the Purchasers cannot and do not give any assurance that (1) DTC will distribute payments of debt service on the Bonds, or redemption or other notices, to DTC Participants, (2) DTC Participants or others will distribute debt service payments paid to DTC or its nominee (as the registered owner of the Bonds), or redemption or other notices, to the Beneficial Owners, or that they will do so on a timely basis, or (3) DTC will serve and act in the manner described in this Official Statement. The current rules applicable to DTC are on file with the Securities and Exchange Commission, and the current procedures of DTC to be followed in dealing with DTC Participants are on file with DTC.

DTC will act as securities depository for the Bonds. The Bonds will be issued as fully-registered securities registered in the name of Cede & Co. (DTC's partnership nominee) or such other name as may be requested by an authorized representative of DTC. One fully-registered certificate will be issued for each maturity of the Bonds, each in the aggregate principal amount of such maturity, and will be deposited with DTC.

DTC, the world's largest depository, is a limited-purpose trust company organized under the New York Banking Law, a "banking organization" within the meaning of the New York Banking Law, a member of the Federal Reserve System, a "clearing corporation" within the meaning of the New York Uniform Commercial Code, and a "clearing agency" registered pursuant to the provisions of Section 17A of the Securities Exchange Act of 1934. DTC holds and provides asset servicing for over 3.5 million issues of U.S. and non-U.S. equity, corporate and municipal debt issues, and money market instruments from over 100 countries that DTC's participants ("Direct Participants") deposit with DTC. DTC also facilitates the post-trade settlement among Direct Participants of sales and other securities transactions in deposited securities, through electronic computerized book-entry transfers and pledges between Direct Participants' accounts. This eliminates the need for physical movement of securities certificates. Direct Participants include both U.S. and non-U.S. securities brokers and dealers, banks, trust companies, clearing corporations, and certain other organizations. DTC is a wholly-owned subsidiary of The Depository Trust & Clearing Corporation ("DTCC"). DTCC is the holding company for DTC, the National Securities Clearing Corporation, and Fixed Income Clearing Corporation, all of which are registered clearing agencies. DTC is owned by the users of its registered securities. Access to the DTC system is also available to others such as both U.S. and non-U.S. securities brokers and dealers, banks, trust companies, and clearing corporations that clear through or maintain a custodial relationship with a Direct Participant, either directly or indirectly ("Indirect Participants"). DTC has a Standard & Poor's rating of AA+. The DTC Rules applicable to its Participants are on file with the Securities and Exchange Commission. More information about DTC can be found at www.dtcc.com and www.dtc.org.

Purchases of Bonds under the DTC system must be made by or through Direct Participants, which will receive a credit for the Bonds on DTC's records. The ownership interest of each actual purchaser of each Bond ("Beneficial Owner") is in turn to be recorded on the Direct and Indirect Participants' records. Beneficial Owners will not receive written confirmation from DTC of their purchase. Beneficial Owners are, however, expected to receive written confirmations providing details of the transaction, as well as periodic statements of their holdings, from the Direct or Indirect Participant through which the Beneficial Owner entered into the transaction. Transfers of ownership interests in the Bonds are to be accomplished by entries made on the books of Direct and Indirect Participants acting on behalf of Beneficial Owners. Beneficial Owners will not receive certificates representing their ownership interests in Bonds, except in the event that use of the book-entry system for the Bonds is discontinued.

To facilitate subsequent transfers, all Bonds deposited by Direct Participants with DTC are registered in the name of DTC's partnership nominee, Cede & Co., or such other name as may be requested by an authorized representative of DTC. The deposit of Bonds with DTC and their registration in the name of Cede & Co. or such other DTC nominee do not effect any change in beneficial ownership. DTC has no knowledge of the actual Beneficial Owners of the Bonds; DTC's records reflect only the identity of the Direct Participants to whose accounts such Bonds are credited, which may or may not be the Beneficial Owners. The Direct and Indirect Participants will remain responsible for keeping account of their holdings on behalf of their customers.

Conveyance of notices and other communications by DTC to Direct Participants, by Direct Participants to Indirect Participants, and by Direct Participants and Indirect Participants to Beneficial Owners will be governed by arrangements among them, subject to any statutory or regulatory requirements as may be in effect from time to time. Beneficial Owners of Bonds may wish to take certain steps to augment the transmission to them of notices of significant events with respect to the Bonds, such as redemptions, tenders, defaults, and proposed amendments to the Security documents. For example, Beneficial Owners of Bonds may wish to ascertain that the nominee holding the Bonds for their benefit has agreed to obtain and transmit notices to Beneficial Owners. In the alternative, Beneficial Owners may wish to provide their names and addresses to the registrar and request that copies of notices be provided directly to them.

Redemption notices shall be sent to DTC. If less than all of the Bonds within a maturity are being redeemed, DTC's practice is to determine by lot the amount of the interest of each Direct Participant in such maturity to be redeemed.

Neither DTC nor Cede & Co. (nor any other DTC nominee) will consent or vote with respect to Bonds unless authorized by a Direct Participant in accordance with DTC's Procedures. Under its usual procedures, DTC mails an Omnibus Proxy to the City as soon as possible after the record date. The Omnibus Proxy assigns Cede & Co.'s consenting or voting rights to those Direct Participants to whose accounts Bonds are credited on the record date (identified in a listing attached to the Omnibus Proxy).

Payment of redemption proceeds and principal and interest payments on the Bonds will be made to Cede & Co., or such other nominee as may be requested by an authorized representative of DTC. DTC's practice is to credit Direct Participants' accounts upon DTC's receipt of funds and corresponding detail information from the City or Paying Agent/Registrar, on the payable date in accordance with their respective holdings shown on DTC's records. Payments by Participants to Beneficial Owners will be governed by standing instructions and customary practices, as is the case with securities held for the accounts of customers in bearer form or registered in "street name," and will be the responsibility of such Participant and not of DTC nor its nominee, Paying Agent/Registrar, or the City, subject to any statutory or regulatory requirements as may be in effect from time to time. Payment of redemption proceeds and principal, and interest payments to Cede & Co. (or such other nominee as may be requested by an authorized representative of DTC) is the responsibility of the City or Paying Agent/Registrar, disbursement of such payments to Direct Participants will be the responsibility of DTC, and disbursement of such payments to the Beneficial Owners will be the responsibility of Direct and Indirect Participants.

DTC may discontinue providing its services as depository with respect to the Bonds at any time by giving reasonable notice to the City or Paying Agent/Registrar. Under such circumstances, in the event that a successor depository is not obtained, Bond certificates are required to be printed and delivered.

The City may decide to discontinue use of the system of book-entry transfers through DTC (or a successor securities depository). In that event, certificates will be printed and delivered.

<u>Use of Certain Terms in Other Section of this Official Statement</u>. In reading this Official Statement it should be understood that while the Bonds are in the Book-Entry-Only System, references in other sections of this Official Statement to registered owners should be read to include the person for which the Participant acquires an interest in the Bonds, but (i) all rights of ownership must be exercised through DTC and the Book-Entry-Only System, and (ii) except as described above, notices that are to be given to registered owners under the Ordinance will be given only to DTC.

Information concerning DTC and the Book-Entry-Only System has been obtained from DTC and is not guaranteed as to accuracy or completeness by, and is not to be construed as a representation by the City, the Financial Advisor or the Purchasers.

Effect of Termination of Book-Entry-Only System. In the event the Book-Entry-Only System with respect to the Bonds is discontinued by DTC, or the use of the Book-Entry-Only System with respect to the Bonds is discontinued by the City, printed certificates will be issued to the respective holders of the Bonds, as the case may be, and the respective Bonds will be subject to transfer, exchange, and registration provisions as set forth in the Ordinance, summarized under "THE BONDS- Registration" below.

In the event the Bonds are no longer in the book-entry form at DTC, if less than all the Bonds are to be redeemed by the City, the City shall determine the maturity or maturities and the amounts thereof to be redeemed and shall direct the Paying Agent/Registrar to call by lot within a maturity the Bonds or portions thereof to be redeemed.

REGISTRATION...<u>Registration and Payment.</u> The Bonds will be initially issuable only in the name of Cede & Co., as nominee of DTC which will act as securities depository for the Bonds. Principal and semiannual interest on the Bonds will be paid by the Paying Agent/Registrar to Cede & Co., as nominee for DTC, which shall disburse such payments to the DTC Participants who will distribute such payments to the Beneficial Owners as described herein. (See "BOOK-ENTRY ONLY SYSTEM" herein)

For so long as DTC is the securities depository for the Bonds, then "Owner" shall refer solely to DTC. In the event that DTC is no longer the securities depository for the Bonds, the term "Owner" shall refer to a successor securities depository or the Beneficial Owners of the Bonds which are shown as registered Owners on the registration books of the Paying Agent/Registrar. So long as Cede & Co. is the registered owner of the Bonds, principal and interest on the Bonds will be made as described in "THE BONDS - Book-Entry-Only System".

<u>Future Registration</u>. In the event that DTC is no longer the securities depository for the Bonds and a successor securities depository is not appointed by the City, printed certificates will be issued to the Owners and thereafter, the Bonds may be transferred, registered and assigned only on the registration books of the Paying Agent/Registrar and such registration shall be at the expense of the City except for any tax or other governmental charges required to be paid with respect to such registration, exchange and transfer. A Bond may be assigned by execution of an assignment form on the Bonds or by other instruments of transfer and assignment acceptable to the Paying Agent/Registrar to the last assignee (the new Owner) in exchange for such transferred and assigned Bond in accordance with the provisions of the Ordinance. Such new Bonds must be in the denomination of \$5,000 for any one maturity or any integral multiple thereof and for a like aggregate designated amount as the Bond surrendered for exchange or transfer. The last assignee's claim of title to the Bond must be proved to the satisfaction of the Paying Agent/Registrar. See "Book-Entry Only System" herein for a description of the system to be utilized initially in regard to to ownership and transferability of the Bonds. Neither the City nor the Paying Agent/Registrar shall be required to transfer or exchange any Bonds called for redemption, in whole or in part, within 45 days of the date fixed for redemption provided however, such limitation of transfer shall be applicable to an exchange by the registered owner of the uncalled balance of the Bond.

PAYING AGENT/REGISTRAR... The initial Paying Agent/Registrar is Bank of New York Mellon Trust Company N.A., Dallas, Texas. In the Ordinance, the City retains the right to replace the Paying Agent/Registrar. If the City replaces the Paying Agent/Registrar, such Paying Agent/Registrar shall, promptly upon the appointment of a successor, deliver the Paying Agent/Registrar's records to the successor Paying Agent/Registrar, and the successor Paying Agent/Registrar shall act in the same capacity as the previous Paying Agent/Registrar. The City covenants to maintain and provide a Paying Agent/Registrar at all times until the Bonds are duly paid and any successor Paying Agent/Registrar shall be a commercial bank or trust company organized under the laws of the State of Texas or other entity duly qualified and legally authorized to serve as and perform the duties and services of Paying Agent/Registrar for the Bonds. Upon any change in the Paying Agent/Registrar for the Bonds, the City agrees to promptly cause a written notice thereof to be sent to each registered owner of the Bonds by United States mail, first class, postage prepaid, which notice shall also give the address of the new Paying Agent/Registrar.

Principal of the Bonds will be payable to the Owner at maturity or prior redemption upon presentation to the Paying Agent/Registrar. Interest on the Bonds will be payable by check, dated as of the interest payment date, and mailed by the Paying Agent/Registrar to the Owners as shown on the records of the Paying Agent/Registrar on the fifteenth calendar day of the month preceding such interest payment date (the "Record Date"), or by such other customary banking arrangements, acceptable to the Paying Agent/Registrar, requested by, and at the risk and expense of, the Owner. If the date for the payment of the principal of or interest on the Bonds shall be a Saturday, Sunday, a legal holiday, or a day on which banking institutions in the city where the Paying Agent/Registrar is located are authorized by law or executive order to close, then the date for such payment shall be the next succeeding day which is not such a Saturday, Sunday, legal holiday, or day on which banking institutions are authorized to close; and payment on such date shall have the same force and effect as if made on the original date payment was due.

In the event use of the Book-Entry-Only System should be discontinued, interest on the Bonds shall be paid to the registered owners appearing on the registration books of the Paying Agent/Registrar at the close of business on the Record Date (hereinafter defined), and such interest shall be paid (i) by check sent United States Mail, first class postage prepaid to the address of the registered owner recorded in the registration books of the Paying Agent/Registrar or (ii) by such other method, acceptable to the Paying Agent/Registrar requested by, and at the risk and expense of, the registered owner.

HOLDERS' REMEDIES... The Ordinance establishes as "events of default" (i) the failure to make payments, and defaults in payments to be made to the Interest and Sinking Fund or the Reserve Fund as required by the Ordinance; or (ii) defaults in the observance or performance of any other of the covenants, conditions or obligations set forth in the Ordinance. The Ordinance provides that the bondholders are entitled to a writ of mandamus issued by a court of proper jurisdiction, compelling and requiring the City and its officers to observe and perform any covenant, condition or obligation prescribed in the Ordinance. Under State law there is no right to the acceleration of maturity of the Bonds upon the failure of the City to observe any covenant under the Ordinance. Although a registered owner of Bonds could presumably obtain a judgment against the City if a default occurred in the payment of principal of or interest on any such Bonds, such judgment could not be satisfied by execution against any property of the City. Such registered owner's only practical remedy, if a default occurs, is to seek to enforce the covenants of the City through an action for specific performance or mandamus. The enforcement of any such remedy may be difficult and time consuming and a registered owner could be required to enforce such remedy on a periodic basis.

On June 30, 2006, the Texas Supreme Court ruled in Tooke v. City of Mexia, 197 S.W.3d 325 (Tex. 2006) ("*Tooke*") that a waiver of sovereign immunity must be provided for by statute in "clear and unambiguous" language. Because it is not clear that the Texas Legislature has effectively waived the City's immunity from suit for money damages, any Bondholder may not be able to bring such a suit against the City for breach of the Bonds or covenants in the Ordinance. In Tooke, the Court noted the enactment in 2005 of sections 271.151-.160, Texas Local Government Code (the "Local Government Immunity Waiver Act"), which, according to the Court, waives "immunity from suit for contract claims against most local governmental entities in certain circumstances." The Local Government Immunity Waiver Act covers cities and relates to contracts entered into by Cities for providing goods or services to cities. The City is not aware of any Texas court construing the Local Government Immunity Waiver Act in the context of whether contractual undertakings of local governments that relate to their borrowing powers are contracts covered by the Act. As noted above, the Ordinance provides that Bondholders may exercise the remedy of mandamus to enforce the obligations of the City under the Ordinance. Neither the remedy of mandamus nor any other type of injunctive relief was at issue in Tooke, and it is unclear whether Tooke will be construed to have any

effect with respect to the exercise of mandamus, as such remedy has been interpreted by Texas courts. In general, Texas courts have held that a writ of mandamus may be issued to require public officials to perform ministerial acts that clearly pertain to their duties. Texas courts have held that a ministerial act is defined as a legal duty that is prescribed and defined with a precision and certainty that leaves nothing to the exercise of discretion or judgment, though mandamus is not available to enforce purely contractual duties. However, mandamus may be used to require a public officer to perform legally-imposed ministerial duties necessary for the performance of a valid contract to which the State or a political subdivision of the State is a party (including the payment of monies due under a contract).

The Ordinance does not provide for the appointment of a trustee to represent the interests of the bondholders upon any failure of the City to perform in accordance with the terms of the Ordinance, or upon any other condition. Furthermore, the City is eligible to seek relief from its creditors under Chapter 9 of the U.S. Bankruptcy Code. Chapter 9 provides for the recognition of a security interest represented by a specifically pledged source of revenues, such as the pledged Net Revenues, and also includes an automatic stay provision that would prohibit, without Bankruptcy Court approval, the prosecution of any other legal action by creditors or bondholders of an entity which has sought protection under Chapter 9. Therefore, should the City avail itself of Chapter 9 protection from creditors, the ability to enforce would be subject to the approval of the Bankruptcy Court (which could require that the action be heard in Bankruptcy Court in administering any proceeding brought before it. The opinion of Bond Counsel will note that all opinions relative to the enforceability of the Ordinance and the Bonds are qualified with respect to the customary rights of debtors relative to their creditors.

THE SYSTEM

WATER TREATMENT FACILITIES... Arlington currently operates two water treatment plants that treat raw water and purify it to meet or exceed state and federal drinking water standards. Treated water is then pumped to the distribution system for customer use.

The Pierce-Burch Water Treatment Plant (PBWTP) is located in west Arlington and treats raw water from Lake Arlington that is pumped to the water treatment plant. The south PBWTP was constructed in 1957 and with subsequent expansions has a treatment capacity of 75 million gallons per day (MGD). The plant uses a sedimentation, ozonation, and filtration treatment process. The north PBWTP was constructed in 1954, but has been decommissioned and is no longer in service. There are no plans to expand the PBWTP, but land is available at the site for future expansion if needed.

The John F. Kubala Water Treatment Plant (JKWTP) is located in southwest Arlington and receives its raw water directly from the Tarrant Regional Water District's (TRWD) Richland Chambers and Cedar Creek pipelines. The JKWTP was constructed in 1989 and with subsequent expansions currently has a treatment capacity of 97.5 MGD. The plant uses a sedimentation, ozonation, and filtration treatment process. Population growth and development in the southern part of the City necessitated the construction of JKWTP. The plant began serving Arlington's citizens in May 1989. Beginning in August 1998, TRWD also began delivering water from Lake Benbrook, a U.S. Army Corps of Engineers-owned reservoir. There are no plans to expand the JKWTP. The plant was designed for ultimate build out capacity of 130 MGD.

THE DISTRIBUTION SYSTEM... The City's water distribution system has three pressure planes, referred to as the Upper pressure plane, West pressure plane, and Lower pressure plane. Either of the two City-owned and operated water treatment facilities can fully provide the average day demand to each of the pressure zones. Thus, the City has 100% redundancy for water treatment and distribution. When both plants are operating concurrently the JKWTP supplies the Upper and West pressure planes and the PBWTP supplies the lower pressure plane. A combination of electrically driven and natural gas pumps transfer water from the plants into the distribution system. There are ten elevated storage tanks with a combined capacity of 17.5 million gallons.

The City's water distribution system is fully metered and consists of 1,425 miles of pipe. The City has 108,071 water meters of which 34.3% are automated. The System includes concrete cylinder, cast iron, polyvinyl chloride (PVC), ductile iron pipes, and high density polyethylene (HDPE). The entire System meets the minimum standards prescribed by the Texas Fire Insurance Commission, the United States Environmental Protection Agency and the Texas Commission on Environmental Quality (TCEQ).

The City's water system has adequately met the demand for treating and distributing water during the past ten fiscal years as follows:

Fiscal Year	Average Daily Pumpage	Maximum Daily Pumpage (MGD)
2006	67.26	116.72
2007	51.52	86.04
2008	58.51	109.49
2009	59.54	115.20
2010	55.44	102.24
2011	64.25	114.69
2012	57.99	106.45
2013	55.20	95.76
2014	53.04	88.82
2015	52.48	104.26

Source: City Water Utilities Department

WATER SUPPLY... The Tarrant Regional Water District (TRWD) is the primary supplier of raw water used by over 50 municipal and non-municipal entities located both within and outside of Tarrant County. Among the major customers of the District are the cities of Fort Worth, Arlington, and Mansfield, and a wholesale water provider, the Trinity River Authority (TRA).

The City receives water from TRWD's Benbrook, Cedar Creek and Richland Chambers Reservoirs. Water from these reservoirs is transported through transmission facilities to Lake Arlington and the John F. Kubala Water Treatment Plant. This water supply service was initially provided under the terms and provisions of a contract dated July 13, 1971. Under that contract, TRWD agrees to supply all of the City's municipal water requirements during its term.

On September 1, 1982, TRWD entered into a revised water supply contract ("Amendatory Contract") with the City, and the cities of Fort Worth, Mansfield and TRA. The revised contract will continue in effect until all bonds of TRWD relating to TRWD's System have been paid, and thereafter during the useful life of TRWD's System. Under the Amendatory Contract, the City is required to purchase all of its raw water needs from TRWD. TRWD is obligated to meet the City's needs by developing additional water supply sources, subject to force majeure, the ability of TRWD to obtain suitable financing and a determination of feasibility. If TRWD is unable to supply all of the City's raw water requirements or if it should become apparent that TRWD will become unable to supply such requirements, the Amendatory Contract provides a procedure by which the City would be permitted to develop or obtain a supplemental water supply to meet its needs. The City is depending upon TRWD to meet its full raw water needs under the Amendatory Contract and, at present, the City has no assurance of the availability of a supplemental water supply if TRWD should fail to meet such needs. TRWD's current sources as well as additional supplies that are actively under development are projected to provide an adequate water supply through 2030.

TRWD's most recent system enhancements include completion of the Eagle Mountain Pipeline and George W. Shannon Wetlands at Richland-Chambers Reservoir.

In March 2002, TRWD issued \$331,430,000 in Water Revenue Refunding and Improvement Bonds (Series 2002) to refund the Series 1993 Bonds and to fund the acquisition and expansion of the Wetland Water Treatment System for Richland Chambers, for design/engineering of the pipeline connection to Eagle Mountain Lake and other construction, improvements and repairs to TRWD's Water System. Construction of the Richland Chambers Dam and Reservoir Project was funded with proceeds derived from the sale of Water Revenue Bonds, which were originally issued in 1979 (Series 1979-A) and have since been refunded with the Series 2002 Bonds.

In 2006, TRWD issued \$182,905,000 in Water Revenue Bonds for:

- acquisition and expansion of the Wetland Water Treatment system for Richland Chambers Reservoir;
- initial cost for a Wetland Water Treatment system for the Cedar Creek Reservoir;
- expansion and improvements to TRWD's water supply transmission system to Eagle Mountain Lake;
- acquisition and installation of control equipment for the Eagle Mountain Pipeline connection and Richland Chambers Wetland projects;
- engineering, acquisition and construction of a new communication system;
- engineering and studies for expansion of discharge facilities at Lake Arlington;
- acquisition and improvements to TRWD's existing water supply security system;
- acquisition of right-of-way and permanent and perpetual flowage easements for the System together with all other design, construction, improvements and repairs and studies and plans for TRWD's Water System;
- to fund a debt service reserve fund; and
- to pay the costs associated with the issuance of the Bonds.

Two bond issues were made in 2008, Series 2008A-RC Water Revenue Bond (\$3,135,000) and 2008B-CC Water Revenue Bond (\$6,755,000). The 2008A-RC Bonds were issued to support pre-construction efforts to complete the Richland-Chambers Reservoir Wetland Project. The 2008B-CC Bonds were issued to support pre-construction efforts for the Cedar Creek Wetlands Project. These bonds were issued as a part of the Texas Water Development Board (TWDB) Water Infrastructure Fund established to finance implementation of projects identified in the 2007 State Water Plan.

In March 2009, TRWD issued \$69,535,000 in bonds to refund \$16,895,000 of the Series 1999 Water and Revenue Refunding and Improvement Bonds and to pay for construction of a parallel pipeline segment; the design of additional pipeline and pumping facilities; the construction of a balancing reservoir on the Eagle Mountain pipeline; major repairs, replacements and additions of valves, vaults, pumps, variable frequency drives, switchgear, aeration facilities, and tank recoating related to the water transmission system; expansion and rehabilitation of chemical and dechlorination facilities related to the District's water transmission system; dam stability analysis and remediation, water transportation improvements, including log jam removal; design of hydro generation facilities at Lake Arlington; development of new water resources, including costs related to the acquisition of out of state water, and associated legal, engineering and consultation costs; other design, construction, improvements and repairs and studies and plans for the District's Water System.

In 2010, TRWD had three bond issues, 2010, 2010A and 2010B. The 2010 issue for \$89,250,000 was issued for engineering and initial right of way costs related to additional pipeline and pumping facilities; engineering and construction of the build-out phase of the Richland-Chambers wetlands facilities; land and right-of-way for construction of the Cedar Creek wetlands; construction of hydro generation facilities at Lake Arlington; development of new water resources, including costs related to the acquisition of out of state water, and associated legal, engineering, and consulting costs; other design, construction, improvements and repairs and studies and plans for the District's Water System. The 2010A, (\$17,835,000) and 2010B, (\$83,785,000) series were issued to support development costs related to the Integrated Pipeline Project (IPL) and were issued as a part of the Texas Water Development Board (TWDB) Water Infrastructure Fund established to finance implementation of projects identified in the 2007 State Water Plan. The IPL Project is an integrated water delivery transmission system that will deliver water supply from Lake Palestine, Cedar Creek and Richland-Chambers Reservoirs integrated with TRWD's existing pipelines and provide flexibility in water sources and delivery as well as quick response to fluctuating customer demands. The IPL Project consists of 150 miles of pipeline, three new lake pump stations, and three new booster pump stations. The City of Dallas is funding a portion of the cost to design, construct and operate the IPL in proportion to delivery of Dallas water supply from Lake Palestine.

In January 2012, the TRWD board approved a resolution authorizing the issuance, sale, and delivery of the Tarrant Regional Water District, Water Transmission Facilities Contract Revenue Bbonds (City of Dallas Project) \$131,935,000 to pay for the design, acquisition, and construction of the "Dallas Project Component" of the integrated pipeline project. The board also approved revenue refunding and improvement bonds for TRWD, \$150,375,000 to refund a portion of the outstanding Series 2002 Bonds, pay for the design, construction and right of way costs related to the District's Water System, including additional water transmission facilities and pumping facilities, development of new water resources, including costs related to the acquisition of out of state water and associated legal, engineering, and consulting costs, additions to the Kennedale balancing reservoirs, construction of hydro generation facilities at Lake Arlington, and other construction, improvements, and repairs to the District's Water System, fund a debt service reserve fund and pay costs of issuance of the bonds.

In October 2012, the TRWD board approved a resolution authorizing the issuance, sale, and delivery of the Tarrant Regional Water District, a water control and improvement district Water Revenue Refunding Bonds Series 2012A to refund a portion of the District's debt for debt service savings and to pay costs of issuance of the bonds.

In January 2014, the TRWD board approved a resolution authorizing the issuance, sale, and delivery of the Tarrant Regional Water District, Water Transmission Facilities Contract Revenue Bonds, Series 2014 (City of Dallas Project), \$226,930,000, to pay for the design, acquisition, and construction of the "Dallas Project Component" of the integrated pipeline project, and Tarrant Regional Water District, Water Transmission Facilities Revenue Bonds Series 2014, \$335,425,000, to pay for the planning, design, construction, and right of way costs related to the District's Water System, including additional water transmission and pumping facilities; development of new water resources, including costs related to the acquisition of out of state water and associated legal, engineering, and consulting costs; Cedar Creek Dam stabilization, pump station pump room cooling, rebuilding Benbrook Dechlor Facilities, access bridges, monitoring equipment, generators, switches, instrumentation and other electrical equipment and improvements, and other construction improvements, and repairs to the District's Water System, to fund a debt service reserve fund and to pay costs of issuance of the Bonds.

In January 2015 the TRWD sold water revenue refunding bonds to refund a portion of the District's debt for debt service savings and to pay issuance costs of the Bonds.

Tarrant Regional Water District estimates that the existing and permitted water supply system has adequate water to meet its customers' projected water requirements through the year 2030. TRWD continues to participate in statewide and regional water supply planning authorized by the 1997 passage of Senate Bill 1. The regional plan for the Dallas-Fort Worth region includes plans for TRWD to develop an additional 622 MGD through the year 2060 at an estimated cost of \$4.7 billion. These projects include water conservation, reuse, reservoir, and pipeline construction.

Under the terms of the Amendatory Contract, the City pays TRWD an amount equal to the City's proportionate share of TRWD's "Annual Requirement." Said annual requirement includes the costs of operation and maintenance of TRWD's raw water supply facilities, debt service on TRWD's bonds and any future bonds it might issue, including deposits to any special or reserve fund established in TRWD's bond resolutions. Based upon the projected usage of the City for the 2015-2016 fiscal year, the budgeted monthly purchase price to be paid by the City under the revised water contract is \$1,903,558, which results in a rate of approximately \$1.19 per one thousand gallons. Such amount is subject to adjustment as provided in the Amendatory Contract. The City is obligated to pay TRWD for all water used by it, and under the Amendatory Contract, the minimum amount of water the City shall be deemed to have used shall be calculated at an amount equal to the greater of 30 MGD or the average MGD actually used by the City during the period of the immediately preceding five consecutive annual periods.

The Amendatory Contract provides that all payments to be made under said Contract shall constitute reasonable and necessary operating expenses of the System, and thus the City's requirement to make such payments from its revenues to the System shall have priority over any obligation to make any other payments from such revenues, including payment of principal and interest on the City's Outstanding Bonds, the Bonds and any additional Bonds.

DROUGHT CONTINGENCY PLAN... The City continues to work closely with TRWD to plan for and execute drought contingency measures.

TRWD updated its Water Conservation and Drought Contingency Plans in May 2014, in accordance with the Texas Commission of Environmental Quality (TCEQ) directives. Regular meetings were held to discuss evolving approaches to water conservation and extending supplies during drought or emergency situations. TRWD's customers had extensive input defining drought conditions and prescribing conservation measures related to each drought stage. All major customers agreed to specific, staged measures related to emergency conditions brought on by drought-induced water supply depletion or failure of components in TRWD's supply system.

Arlington Water Utilities also updated its Water Conservation and Drought Contingency Plan in 2014. The drought plan is based on a statistical analysis of 43-year weather patterns in North Texas and their potential effects on water supplies to establish drought triggers. The responses for each drought stage are triggered by two sets of conditions – water supply levels or excessive demand and emergency situations. Drought stages are triggered when the total combined raw water supply within the TRWD reservoir system drops below 75, 60 and 45 percent of conservation storage. Other conditions that would activate a drought response would include situations where:

- Water demand exceeds the amount that can be delivered to customers.
- Water demand for all or part of the TRWD delivery system exceeds delivery capacity because delivery capacity is inadequate.
- One or more of TRWD's water supply sources has become limited in availability.
- Water demand is projected to approach the limit of permitted supply.
- Supply source becomes contaminated.
- Water supply system is unable to deliver water due to the failure or damage of major water system components.
- The General Manager, with concurrence of the TRWD Board of Directors, finds that conditions warrant the declaration of a drought stage.

The summer of 2013 began with Stage 1 drought restrictions due to lack of rainfall during the winter and spring months. Per the Drought Contingency Plan, when TRWD reservoirs dropped to 75% capacity on June 3, 2013, Stage 1 drought restrictions were implemented. The same Stage 1 drought restrictions were implemented for all of 2014 and included a mandatory maximum two-day a week watering schedule to reduce water consumption by 5%. Water consumption goals were met locally in Arlington and regionally with TRWD. Stage 1 drought restrictions worked as intended and the City did not have any irreparable system supply problems during the restrictions. Stage 1 drought restrictions have been lifted, as all reservoirs are currently at 100% capacity.

The City coordinated with TRWD, its customer cities and other North Texas water suppliers to take a regional approach in updating its Drought Contingency Plan in the spring of 2014. The Drought Contingency Plan, per TCEQ requirements, was adopted in May 2014. The Water Conservation Plan was also updated and adopted by the Arlington City Council in May 2014. Because of this proactive approach to addressing drought conditions and managing emergency demand, combined with planning and system development initiatives, the City does not anticipate, and did not recently experience with implementation of the Drought Contingency Plan, any system supply problems. However, steps will be taken in the event of a prolonged drought to ensure that the financial condition of the System remains strong.

CONSUMER ANALYSIS DATA... The following data provides information as to the average daily water consumption, excluding sales to municipalities, by user category for the fiscal years ended September 30, 2011 through September 30, 2015.

-	Average Daily Consumption (MGD)						
Category	2015	2014	2013	2012	2011		
Residential	24.50	24.90	26.50	33.70	30.57		
Commercial	8.88	8.72	9.10	12.00	10.60		
Fire lines, Sprinkers	4.25	4.43	5.00	6.40	6.41		
Apartment Units	7.61	7.62	7.80	9.60	8.10		
Mobile Homes, Condominiums, Townhouses	0.64	0.65	0.65	0.80	0.63		
Total	45.88	46.32	49.05	62.50	56.31		

The following table shows the number of units served; excluding sales to municipalities, by user category for the fiscal years ended September 30, 2011 through September 30, 2015.

-	Number of Units Served						
Category	2015	2014	2013	2012	2011		
Residential	94,435	93,764	93,589	92,945	92,594		
Commercial	4,808	4,821	4,800	4,857	4,922		
Fire lines, Sprinkers	1,061	1,066	1,076	969	966		
Apartment Units	45,876	45,950	46,682	46,844	46,917		
Mobile Homes, Condominiums, Townhouses	2,087	2,084	2,079	2,089	2,089		
Total	148,267	147,685	148,226	147,704	147,488		

The following is a listing of the top ten water customers of the City, ranked by consumption during the fiscal year ended September 30, 2015. Billing will vary based on the number of meters, increased minimum charges for larger meters, and higher commodity charges for sprinkler usage. During this period, the top ten customers' total annual water billings, which represented 8.75 percent of the System's water sales, were as follows:

	Consumption	
	in 1,000	
	Gallons	Billing
EUSB/General Motors	327,321	\$902,604
University of Texas at Arlington	272,728	981,135
Arlington Independent School District	207,861	1,017,061
City of Arlington	196,905	1,128,638
Hurricane Harbor	104,921	286,979
Vantage Fort Worth Energy, LLC	89,291	627,623
Six Flags Over Texas	74,102	244,469
AT&T Stadium	70,924	299,354
Mansfield Independent School District	69,702	384,768
Arlington Memorial Hospital	55,983	182,824
Total	\$1,469,738	\$6,055,455

The following table lists certain data on historical water consumption during the last five fiscal years.

Historical Water Consumption Data (Inside City Limits)									
Fiscal Year Ended	Year Total Water Water Day Ratio								
(9/30)	Accounts in Service	Pumped MG	Pumped MGD	Pumpage MGD	Account	Maximum Day to Average Day			
2011	106,021	23,451	64.25	114.69	606	1.79			
2012	106,081	21,166	57.99	106.45	547	1.84			
2013	106,848	20,148	55.20	95.76	517	1.72			
2014	107,408	19,473	53.35	88.82	515	1.60			
2015	107,926	19,155	52.48	104.26	487	1.99			

Source: City of Arlington's Water Utilities Department

WASTEWATER FACILITIES... The wastewater collection system that serves all developed areas within the City limits is comprised of approximately 1,306 miles of sanitary sewer mains ranging in size from six to seventy-two inches. Although the City owns and maintains an extensive wastewater collection system, it does not treat its own wastewater. Wastewater produced in the City is treated under contract by the Trinity River Authority's (TRA) Central Regional Wastewater System (CRWS). The City's annual volume of contributing flow amounts to approximately 28.2 percent of the total wastewater flow into the CRWS Plant. As the city with the largest population in the CRWS service area, Arlington contributes the highest daily flow of all TRA regional plant customers. The CRWS Plant meets the effluent permit conditions to treat 162 MGD as set by the TCEQ and Environmental Protection Agency (EPA).

The following is a list of Arlington's wastewater flows treated by TRA's CRWS plant during the last five fiscal years.

-	Wastewater Treated (Millions of Gallons)						
-	2015	2014	2013	2012	2011		
TRA CRWS Plant	13,417	12,408	12,510	13,510	13,329		

TREATMENT CONTRACT WITH TRINITY RIVER AUTHORITY (TRA)... The City's wastewater is treated under the terms of a 50-year contract with TRA dated October 10, 1973. TRA is the owner and operator of the CRWS Plant and the interceptor pipeline system, which serves part of Dallas, Dallas-Fort Worth International Airport, and 19 other Dallas County and Tarrant County municipalities. Under the terms of the contract, each contracting party contributes to TRA's "Annual Requirements" in proportion to its contributing flow of wastewater into the CRWS Plant. The "Annual Requirements" include cost of operation and maintenance of the system and debt service on TRA's bonds issued to construct the system, including deposits to special funds established by the bond resolution. Based upon actions approved in 1996, TRA began treating all of Arlington's wastewater to TRA System facilities, and on to the TRA treatment plant for final treatment. This Arlington to TRA pipeline project cost was \$11,000,000.

In 1989, TRA sold \$134.75 million in System Revenue Bonds to fund an expansion of the System's treatment plant from 100 to 135 MGD, which was placed into operation in early 1994. Subsequently in 1992, an additional \$33.0 million in System Revenue Bonds were issued to fund improvements required primarily in the System's 200 mile network of large diameter pipelines over the first half of a five-year planning period. These improvements increased the capacity of numerous segments of the pipelines, rehabilitated pipelines and initiated several engineering evaluations to define required improvements to the plant and pipelines in the future. In 1995, TRA issued \$43.515 million in System Revenue bonds to fund the remaining portions of the 1992-1996 capital plans. A five-year plan for 1997-2001 resulted in relief and rehabilitation of interceptors and plant improvements. Initial funds of \$49 million were obtained from the 1998A bond issue. Also in 1998, \$67 million in bonds were refunded through TRA's issuance of the 1998B Revenue Refunding Bonds. In 2001, TRA issued an additional \$88.2 million in System Revenue Bonds through the Texas Water Development Board for plant improvements and relief pipeline construction as identified in the 2001 Capital Improvement Plan update. In early fiscal year 2003, TRA issued \$136 million in refunding bonds to pay off the Series 1993 bonds. This results in a decrease water treatment expense to the City.

TRA's five-year capital improvement plan for 2004-2009 included treatment process improvements and interceptor rehabilitation. Initial funds of \$106 million were obtained from a 2004 bond issue. Additional bonds in the amount of \$9.5 million were issued in 2005 for land acquisition and other related wastewater system improvements. In April 2007, a new update of the five-year capital improvement plan was issued outlining plans for expanding plant capacity from 162 MGD to 189 MGD, as well as badly needed relief (parallel) pipeline system construction. Estimated cost for these projects totals \$300 million, and funding was obtained from the Texas Water Development Board at below-market rates. The current plan includes a \$120 million bond issuance which took place in June 2007, and two additional issuances of \$90 million in February 2008 and March 2009 to complete the objectives of the updated capital improvement plan. An additional Texas Water Development Board bond of \$127.005 million was issued in 2010, and in June 2011, the Authority issued \$69.280 million in Revenue Refunding Bonds, Series 2011, for refunding the Series 2001 Bonds, producing a total debt service savings of \$5,046,248 through the life of the bonds. In October 2011, the Authority issued Series 2011A Texas Water Development Bonds in the amount of \$108.395 million and in August 2012, the Authority issued Series 2012 Texas Water Development Bonds in the amount of \$108.395 million and in August 2012, the Authority issued Series 2012 Texas Water Development Bonds in the amount of \$74,270,000. These funds were needed to continue various plant and pipeline improvements. In 2013, TRA issued \$26,740,000 in System Revenue Bonds to fund collection system and treatment plant improvements. Additional bond issues are scheduled in outlying years to continue process and collection system improvements. The timing and amounts of these bonds will be determined at a later date.

The 162 MGD CRWS Plant is situated on a 500 acre site in Grand Prairie. The CRWS Plant uses a conventional activated sludge process enhanced for nitrification followed by filtration. Effluent quality discharged to the West Fork of the Trinity River has been excellent, meeting all regulatory requirements. The plant was selected by the state and federal regulatory agencies as the best large treatment plant in EPA's Region 6 five-state area during 1996 and has received the National Association of Clean Water Agencies Platinum Award for the second time in 2006, each award signifying five continuous years of Gold Awards (100% permit compliance). The CRWS Plant received the Platinum Award for fiscal year 2007, 2008, 2009, 2010 and 2011 under the Agencies' revised rules. A portion of the treated effluent is delivered for beneficial reuse to lakes in the Las Colinas area of Irving, where it is used for irrigation and lake and canal level control. Revenue from this sale is credited to the parties of the System.

Plant solids removed by this treatment-plant are now being beneficially reused by a land application program, which exports all biosolids from the plant site. An onsite sludge monofill exists with a 20-year remaining life, as a backup to the land application program and to provide an alternative disposal method in the event contractor failure or other unanticipated failure occurs.

For TRA's fiscal year beginning December 1, 2015, the volume of contributing flow by the City is estimated to average 34.439 MGD, which amounts to approximately 27.08 percent of the total volume of wastewater flow into the CRWS plant. This percentage of wastewater flow is used to determine the City's annual requirements under this contract. Arlington has the largest service area population and contributes the highest average daily flow of all TRA CRWS Plant customers. The City's cost of wastewater treatment budgeted for 2016 is \$30,002,217.

TABLE 1 - DEBT SERVICE REQUIREMENTS

The following table sets forth the debt service requirements on the Bonds and the Outstanding Bonds of the Water and Wastewater Syste	em.

Fiscal								
Year	Water & Wastewater Revenue							% of
Ended	E	xisting Debt Servi	ice	В	onds, Series 2016	Debt Service	Principal	
9/30	Principal	Interest	Total	Princip al	Interest	Total	Requirements	Retired
2016	\$ 11,870,000	\$ 4,368,087	\$ 16,238,087	\$ -	\$ -	\$ -	\$ 16,238,087	
2017	11,330,000	4,064,152	15,394,152	1,955,000	1,069,346	3,024,346	18,418,498	
2018	11,305,000	3,717,834	15,022,834	1,960,000	1,116,950	3,076,950	18,099,784	
2019	10,875,000	3,367,044	14,242,044	1,960,000	1,077,750	3,037,750	17,279,794	
2020	10,920,000	3,028,339	13,948,339	1,960,000	1,038,550	2,998,550	16,946,889	35.63%
2021	9,825,000	2,665,772	12,490,772	1,960,000	999,350	2,959,350	15,450,122	
2022	9,030,000	2,321,514	11,351,514	1,960,000	960,150	2,920,150	14,271,664	
2023	9,005,000	2,061,725	11,066,725	1,960,000	920,950	2,880,950	13,947,675	
2024	8,225,000	1,794,266	10,019,266	1,960,000	881,750	2,841,750	12,861,016	
2025	7,390,000	1,527,794	8,917,794	1,955,000	842,550	2,797,550	11,715,344	65.22%
2026	7,380,000	1,284,552	8,664,552	1,960,000	803,450	2,763,450	11,428,002	
2027	7,375,000	1,046,432	8,421,432	1,960,000	705,450	2,665,450	11,086,882	
2028	6,210,000	828,672	7,038,672	1,960,000	607,450	2,567,450	9,606,122	
2029	4,305,000	643,500	4,948,500	1,960,000	509,450	2,469,450	7,417,950	
2030	4,300,000	514,570	4,814,570	1,960,000	411,450	2,371,450	7,186,020	87.09%
2031	3,125,000	383,624	3,508,624	1,960,000	352,650	2,312,650	5,821,274	
2032	3,125,000	280,968	3,405,968	1,960,000	293,850	2,253,850	5,659,818	
2033	2,290,000	178,112	2,468,112	1,960,000	235,050	2,195,050	4,663,162	
2034	1,845,000	98,011	1,943,011	1,960,000	176,250	2,136,250	4,079,261	
2035	1,010,000	34,428	1,044,428	1,960,000	117,450	2,077,450	3,121,878	98.86%
2036	100,000	750	100,750	1,955,000	58,650	2,013,650	2,114,400	100.00%
	\$ 140,840,000	\$ 34,210,145	\$175,050,145	\$ 39,185,000	\$13,178,496	\$ 52,363,496	\$227,413,641	

WATER AND WASTEWATER SYSTEM CAPITAL IMPROVEMENT PROGRAM... The City's Water Utilities Department maintains a program of annually updating its estimate of foreseeable System capital improvements. This is accomplished through the joint efforts of the Operations, Treatment and Business Services Divisions of the Water Utilities Department and independent consulting engineers. The Water Utilities Department annually reviews its proposed Capital Improvement Program with the City Council.

The following table represents the estimated amount of financing needed to meet the proposed Capital Improvement Program for the fiscal years shown.

PROPOSED CAPITAL IMPROVEMENT PROGRAM

PROPOSED CAPITAL IMPROVEMENT PROGRAM								
Fiscal Year		nned Capital xpenditures	-			ther Capital ncial Sources (1)		
2016	\$	41,535,000	\$	2,439,700	\$	41,535,000	\$	-
2017		68,873,000		-		51,203,000		17,670,000
2018		77,734,000		-		62,554,000		15,180,000

⁽¹⁾ Includes annual budgeted amounts for the water and wastewater main replacement program, cash contributions from the operating fund to the capital fund and remaining bond proceeds.

WATER AND WASTEWATER RATES... The Council is authorized by its home rule charter and by laws of the State of Texas to establish and to amend rates charged for water and wastewater service. Rates fixed by the Council for domestic application are not subject to review by any other regulatory agency.

The two components of the rate structure are a fixed monthly charge based upon meter size and a volumetric charge per 1,000 gallons used. A separate fixed monthly fee was established for residential class customers with 5/8 inch meters whose water and wastewater use is less than 2,000 gallons per month. The fixed charge, for meter sizes other than 5/8 inch, increases with meter size to recognize the additional demands that large meter installations can place on the system.

The water volumetric charge is designed to encourage customers to efficiently use water. The volumetric charge increases with higher volumes of water usage for both residential and commercial class customers. Unlike the variable water volumetric rate, the wastewater volumetric rate per 1,000 gallons is a set, single rate for all account classifications that will not change based on usage.

CITY OF ARLINGTON WATER UTILITIES FIXED MONTHLY FEE Effective January 1, 2016

CITY OF ARLINGTON WATER UTILITIES FIXED MONTHLY FEE

Meter Size	Water	Wastewater		
5/8" (<2,000 gal)	\$ 6.40	\$ 5.10		
5/8" (>2,000 gal)	9.00	9.30		
1"	15.00	16.00		
1 1/2"	34.30	36.50		
2"	60.00	59.10		
3"	141.00	131.00		
4"	225.00	210.00		
6"	524.00	526.00		
8"	820.00	751.00		
10"	1,232.00	1,110.00		

CITY OF ARLINGTON WATER UTILITIES CONSERVATION RATES BLOCK STRUCTURE Effective January 1, 2016

RESIDENTIAL

Usage (1,000 gal)	W	ater	Was	tewater
0-2	\$	2.02	\$	3.71
3-10		2.79		3.71
11-15		4.02		3.71
16-29		4.79		3.71
\geq 30		5.94		3.71

COMMERCIAL

Usage (1,000 gal)	W	ater	Was	tewater
0-15 ≥ 16	\$	2.70 2.84	\$	3.71 3.71

IRRIGATION

Usage (1,000 gal)	F	Rate
0-29 ≥ 30	\$	4.29 5.94

CONSTRUCTION

Usage		
(1,000 gal)	F	Rate
0-99	\$	5.52
≥ 100		6.96

HISTORICAL RATE ADJUSTMENTS... Changes in revenue requirements during the past twenty years have resulted in the following changes in rates for the average residential customer. An average residential customer uses 8,000 gallons of water. Since March 1990, wastewater flows have been based on average winter water consumption. Each residential customer's average winter wastewater flows are calculated according to their water use during the billing periods of December through March. The overall system winter average for a residential customer is approximately 5,000 gallons.

Rate Changes by Percent Average Residential Customer Using 10,000 Gallons Water and 6,000 Gallons Wastewater

Fiscal Year	Water	Wastewater	Total
2006	0.0	4.1	1.9
2007	(1.1)	10.2	4.2
2008	6.6	3.1	4.8
2009	10.2	9.5	9.9
2010	0.6	2.7	1.6
2011	2.8	3.5	3.2
2012	0.1	1.8	0.9
2013	0.0	2.4	1.2
2014	9.7	8.0	8.8
2015	6.6	2.8	4.7

Source: City Water Utilities Department.

OPERATING RESERVE... The current policy, authorized by the City Council, requires the operating reserve to equal a minimum of 60 days of the proposed operating and maintenance expense budget, excluding debt service (Resolution No. 11-363). Additionally, the reserve can be increased to a 60 day level using excess unbudgeted revenues, if available. The reserve fund balance as of September 30, 2015 was \$15,696,745, which equals 60 days of operating and maintenance expenses.

RATE STABILITY FUND... The Water Utilities Department maintains a rate stabilization fund to assist in offsetting temporary increases to the budget and increases from mid-year settle-ups from Trinity River Authority (TRA) and Tarrant Regional Water District (TRWD). Use of the funds requires authorization from the City Council. Additionally, the fund shall not exceed 3% of the total Water Utilities expenditure budget, less interfund transfers. The rate stabilization fund balance as of September 30, 2015 was \$2,958,204.

HISTORICAL FINANCIAL INFORMATION... The following three tables present five-year historical information and selected financial ratios for the System. Unless otherwise noted, all information is from the City's respective comprehensive annual financial reports. The tables are titled Water and Wastewater Statement of Net Assets, Historical Net Revenues Available for Debt Service, and Historical Net Revenues of the System and Financial Ratios.

TABLE 2- WATER AND WASTEWATER SYSTEM SCHEDULE OF NET ASSETS

	Fiscal Years Ended 9/30, (000's)				
	2015	2014	2013	2012	2011
Assets					
Cash and cash equivalents	\$ 19,053	\$ 13,674	\$ 15,564	\$ 12,650	\$ 13,033
Receivable (net allowances for uncollectibles)	22,044	14,673	14,946	15,063	17,997
Inventory of Supplies, at cost	1,230	643	460	412	461
Restricted assets					
Bond Contingency	14,096	13,435	12,658	13,440	12,198
Capital/Bond contruction	60,875	70,728	63,876	163,239	68,690
Meter deposits	5,351	5,211	5,107	4,973	4,904
Property, plant and equipment less					
accumulated depreciation	632,577	616,977	603,111	492,142	558,815
Total Assets	\$ 755,226	\$ 735,341	\$ 715,722	\$ 701,919	\$ 676,098
Deferred Outflows of Resources:					
Deferred Loss on Debt Refunding	3,975	1,479	-	-	
Total Assets & Deferred Outflows of Resources	\$ 759,201	\$ 736,820	\$ 715,722	\$ 701,919	\$ 676,098
Liabilities and Net Assets					
Current Liabilities:					
Accounts payable and accrued liabilities	\$ 3,321	\$ 4,028	\$ 3,711	\$ 3,402	\$ 3,311
Payable from restricted assets	20,504	21,654	21,483	15,031	11,650
Accrued compensated absences					
Current	141	130	151	133	147
Non Current/Long Term	1,660	1,645	1,599	1,534	1,311
Revenue bonds, net of discount, payable from					
unrestricted assets	131,148	122,374	111,551	119,057	113,287
Net Pension Liability	7,249				
Total Liabilities	\$ 164,023	\$ 149,831	\$ 138,495	\$ 139,157	\$ 129,706
Net Assets/Equity					
Deferred Inflows of Resources:					
Deferred Inflow - Actuarial Assumption GASB 6	5 \$ 599	\$ -	\$-	\$ -	\$ -
Invested in Capital Assets	\$ 548,811	\$ 550,595	\$ 539,251	\$ 522,753	\$ 501,255
Restricted	14,947	16,169	14,299	18,655	19,706
Unrestricted	30,821	20,226	23,677	21,354	25,431
Total Assets/Equity	\$ 594,579	\$ 586,990	\$ 577,227	\$ 562,762	\$ 546,392
Total Liabilities and Net Assets/Equity	\$ 759,201	\$ 736,820	\$ 715,722	\$ 701,919	\$ 676,098

TABLE 3 - HISTORICAL NET REVENUES AVAILABLE FOR DEBT SERVICE

	Fiscal Years Ended 9/30, (000's)				
	2015	2014	2013	2012	2011
Revenues					
Water Sales	\$64,606	\$59,327	\$59,007	\$61,937	\$70,339
Wastewater Service	53,874	52,096	50,162	47,999	48,076
Interest Income	413	329	170	375	565
Other Income	5,390	4,722	5,065	4,783	5,027
Total Revenues	\$124,283	\$116,474	\$114,404	\$115,094	\$124,007
Expenses					
Labor Costs	\$14,398	\$14,688	\$14,413	\$13,955	\$13,039
Supplies	1,860	3,476	3,456	3,448	3,264
Maintenance	4,798	4,235	3,831	3,508	3,487
Water Supply (The District)	22,335	21,191	18,821	17,931	16,531
Wastewater Treatment Contracts	29,373	28,151	25,274	23,979	23,987
Utilities	2,956	2,806	2,831	3,183	3,088
Other Expenses	4,213	4,125	4,315	4,296	4,528
Total Operating Expenses Before Depreciation	\$79,933	\$78,672	\$72,941	\$70,300	\$67,924
Net Revenues of the System	\$44,350	\$37,802	\$41,463	\$44,794	\$56,083
Interest During Construction Included Above	(71)	(64)	(67)	(71)	(129)
Net Revenues Available for Debt Service	\$44,279	\$37,738	\$41,396	\$44,723	\$55,954
Debt Service Paid ⁽¹⁾	\$15,602	\$14,683	\$14,777	\$14,262	\$14,696
Debt Service Coverage (times)	2.84 x	2.57 x	2.80 x	3.14 x	3.81 x

⁽¹⁾ Excludes TRA Revenue Bonds.

TABLE 4- HISTORICAL NET REVENUES OF THE SYSTEM AND FINANCIAL RATIOS

	Fiscal Years Ended 9/30,				
	2015	2014	2013	2012	2011
	¢102.070	¢116 145	¢114.024	¢114 710	¢102.440
Gross Operating Revenues	\$123,870	\$116,145	\$114,234	\$114,719	\$123,442
Contruction)	342	265	103	304	436
Operating Expenses Before Depreciation	(79,933)	(78,672)	(72,941)	(70,300)	(67,924)
Net Revenues Available for Debt Service	\$ 44,279	\$ 37,738	\$ 41,396	\$ 44,723	\$ 55,954
Average Annual Debt Service	8,644	8,208	7,684	7,769	7,663
Average Annual Debt Service Coverage (times)	5.12 x	4.60 x	5.39 x	5.76 x	7.30 x
Accounts Receivable to Gross Operating Revenues (%)	18%	13%	13%	13%	15%
Unrestricted Cash to Unrestricted Current Liabilities (times)	2.84 x	2.57 x	2.81 x	3.14 x	3.81 x
Unrestricted Current Assets to Unrestricted Current Liabilities (times)	12.23 x	6.97 x	8.02 x	7.96 x	9.11 x
Long-term debt to Net Plant (%)	21%	20%	18%	19%	19%

INVESTMENTS

The City invests its funds in investments authorized by Texas law in accordance with investment policies approved by the City Council of the City. Both state law and the City investment policies are subject to change.

LEGAL INVESTMENTS... Under Texas law, the City is authorized to invest in (1) obligations of the United States or its agencies and instrumentalities, including letters of credit; (2) direct obligations of the State of Texas or its agencies and instrumentalities; (3) collateralized mortgage obligations directly issued by a federal agency or instrumentality of the United States, the underlying security for which is guaranteed by an agency or instrumentality of the United States; (4) other obligations, the principal and interest of which is guaranteed or insured by or backed by the full faith and credit of, the State of Texas or the United States or their respective agencies and instrumentalities; (5) obligations of states, agencies, counties, cities and other political subdivisions of any state rated as to investment quality by a nationally recognized investment rating firm not less than A or its equivalent; (6) bonds issued, assumed or guaranteed by the State of Israel; (7) certificates of deposit (i) issued by a depository institution that has its main office or a branch office in the State of Texas, that are guaranteed or insured by the Federal Deposit Insurance Corporation or the National Credit Union Share Insurance Fund, or are secured as to principal by Bonds described in clauses (1) through (6) or in any other manner and amount provided by law for City deposits, or a) where the funds are invested by an investing entity through: (i) a broker that has its main office or a branch office in this state and is selected from a list adopted by the City; or (ii) a depository institution that has its main office or a branch office in this state and that is selected by the investing entity; (b) where the broker or the depository institution selected by the investing entity under (a) arranges for the deposit of the funds in certificates of deposit in one or more federally insured depository institutions, wherever located, for the account of the City; (iii) the full amount of the principal and accrued interest of each of the certificates of deposit is insured by the United States or an instrumentality of the United States; and (iv) the investing entity appoints the depository institution selected by the investing entity under (a), an entity described by Section 2257.041(d), or a clearing broker-dealer registered with the Securities and Exchange Commission and operating pursuant to Securities and Exchange Commission Rule 15c3-3 (17 C.F.R. Section 240.15c3-3) as custodian for the investing entity with respect to the certificates of deposit issued for the account of the City, (8) fully collateralized repurchase agreements that have a defined termination date, are fully secured by a combination of cash and obligations described in clause (1), which are pledged to the City, held in the City's name, and deposited at the time the investment is made with the City with a third party selected and approved by the City and are placed through a primary government securities dealer or a financial institution doing business in the State of Texas, (9) securities lending programs if (i) the securities loaned under the program are 100% collateralized, a loan made under the program allows for termination at any time and a loan made under the program is either secured by (a) obligations that are described in clauses (1) through (6) above, (b) irrevocable letters of credit issued by a state or national bank that is continuously rated by a nationally recognized investment rating firm at not less than "A" or its equivalent or (c) cash invested in obligations described in clauses (1) through (6) above, clauses (11) through (13) below, or an authorized investment pool; (ii) securities held as collateral under a loan are pledged to the City, held in the City's name and deposited at the time the investment is made with the City or a third party designated by the City; (iii) a loan made under the program is placed through either a primary government securities dealer or a financial institution doing business in the State of Texas; and (iv) the agreement to lend securities has a term of one year or less, (10) certain bankers' acceptances with the remaining term of 270 days or less, if the short-term obligations of the accepting bank or its parent are rated at least "A-1" or "P-1" or the equivalent by at least one nationally recognized credit rating agency, (11) commercial paper with a stated maturity of 270 days or less that is rated at least "A-1" or "P-1" or the equivalent by either (a) two nationally recognized credit rating agencies or (b) one nationally recognized credit rating agency if the paper is fully secured by an irrevocable letter of credit issued by a U.S. or state bank, (12) no-loan money market mutual funds registered with and regulated by the Securities and Exchange Commission that have a dollar weighted average stated maturity of 90 days or less and include in their investment objectives the maintenance of a stable net asset value of \$1 for each share and (13) no-load mutual funds registered with the Securities and Exchange Commission that have an average weighted maturity of less than two years, invest exclusively in obligations described in this paragraph, and are continuously rated as to investment quality by at least one nationally recognized investment rating firm of not less than "AAA" or its equivalent. In addition, bond proceeds may be invested in guaranteed investment contracts that have a defined termination date and are secured by obligations, including letters of credit, of the United States or its agencies and instrumentalities in an amount at least equal to the amount of bond proceeds invested under such contract, other than the prohibited obligations described in the next succeeding paragraph.

The City may invest in such obligations directly or through government investment pools that invest solely in such obligations provided that the pools are rated no lower than "Aaa" or "AAAm" or an equivalent by at least one nationally recognized rating service. The City is specifically prohibited from investing in: (1) obligations whose payment represents the coupon payments on the outstanding principal balance of the underlying mortgage-backed security collateral and pays no principal; (2) obligations whose payment represents the principal stream of cash flow from the underlying mortgage-backed security and bears no interest; (3) collateralized mortgage obligations that have a stated final maturity of greater than 10 years; and (4) collateralized mortgage obligations the interest rate of which is determined by an index that adjusts opposite to the changes in a market index.

INVESTMENT POLICIES... Under Texas law, the City is required to invest its funds under written investment policies that primarily emphasize safety of principal and liquidity and that address investment diversification, yield, maturity, and the quality and capability of investment management, and all City funds must be invested in investments that protect principal, and consistent with the operating requirements of the City, and yield a market rate of return. Under Texas law, City investments must be made "with judgment and care, under prevailing circumstances, that a person of prudence, discretion, and intelligence would exercise in the management of the person's own affairs, not for speculation, but for investment, considering the probable safety of capital and the probable income to be derived." No person may invest City funds without express written authority from the City Council or Chief Financial Officer of the City.

At least quarterly the investment officers of the City shall submit an investment report detailing: (1) the investment position of the City, (2) that all investment officers jointly prepared and signed the report, (3) the beginning market value, the ending market value and fully accrued interest during the reporting period of each pooled fund group, (4) the book value and market value of each separately listed asset at the beginning and end of the reporting period, (5) the maturity date of each separately invested asset, (6) the account or fund or pooled fund group for which each individual investment was acquired, and (7) the compliance of the investment portfolio as it relates to: (a) adopted investment strategy statements and (b) state law. No person may invest City funds without express written authority from the City Council.

ADDITIONAL PROVISIONS... Under Texas law the City is additionally required to: (1) annually review its adopted policies and strategies; (2) adopt an order or resolution stating that it has reviewed its investment policy and investment strategies and records any changes made to either its investment policy or investment strategy in the said order or resolution, (3) require any investment officers' with personal business relationships or relatives with firms seeking to sell securities to the entity to disclose the relationship and file a statement with the Texas Ethics Commission and the City Council; (4) require the registered principal of firms seeking to sell securities to the City to: (a) receive and review the City's investment policy, (b) acknowledge that reasonable controls and procedures have been implemented to preclude imprudent investment activities, and (c) deliver a written statement attesting to these requirements; (5) perform an annual audit of the management controls on investments and adherence to the City's investment policy; (6) provide specific investment training for the Treasurer, Chief Financial Officer and investment officers; (7) restrict reverse repurchase agreements to not more than 90 days and restrict the investment of reverse repurchase agreement funds to no greater than the term of the reverse repurchase agreement; (8) restrict the investment in mutual funds in the aggregate to no more than 15% of the City's monthly average fund balance, excluding bond proceeds and reserves and other funds held for debt services, and to invest no portion of bond proceeds, reserves and funds held for debt service in mutual funds; (9) require local government investment pools to conform to the new disclosure, rating, net asset value, yield calculation, and advisory board requirements; and (10) at least annually review, revise, and adopt a list of qualified brokers that are authorized to engage in investment transactions with the City.

CURRENT INVESTMENTS... The City's primary investment objective is to provide for the protection of principal with an emphasis on safety and liquidity. The City maintains a comprehensive cash management program that includes prudent investment of its available funds. Investment maturities are targeted to provide available cash for the operating requirements of the City.

As of March 31, 2016, the following percentages of the City's operating funds were invested in the following categories of investments:

TABLE 5 - CURRENT INVESTMENTS (1)

Type of Investment	% Invested
Federal Agencies	74,77%
Statewide Local Government Investment Pools ⁽²⁾	9.56%
Municipals	9.24%
Cash	6.43%
Totals	100.00%

⁽¹⁾ Reflects current investments for all City funds.

⁽²⁾Currently invested in TexStar, TexPool, and Texas Daily.

As of March 31, 2016, the weighted average maturity of the City's operating portfolio was 404 days and the market value of the operating portfolio was 100 percent of its book value. No funds of the City are invested in derivative securities, i.e., securities whose rate of return is determined by reference to some other instrument, index, or commodity.

SELECTED PROVISIONS OF THE ORDINANCE

The following is a summary of certain provisions of the Ordinance that authorizes the issuance of the Bonds. Such summary does not purport to be complete and reference should be made to the Ordinance for the complete provisions and the precise wording thereof. Copies of the Ordinance are available from the Department of Finance of the City of Arlington upon request.

The Bonds are parity "Additional Bonds" as defined in the Ordinance. The Bonds, the Outstanding Bonds and any Additional Bonds hereafter issued, are and shall be equally and ratably secured by and payable from a first lien on and pledge of the Net Revenues of the System.

DEFINITIONS

- (a) The term "Additional Bonds" means the additional parity bonds which the City reserves the right to issue under the Ordinance.
- (b) The term "Bonds" means the City's Water and Wastewater System Revenue Bonds, Series 2016A.

(c) The term "Net Revenues" means all income, revenues, and receipts of every nature derived from and received by virtue of the operation of the System (including interest income and earnings received from the investment of monies in the special Funds created by the Ordinance or ordinances authorizing the issuance of the Outstanding Bonds and any Additional Bonds) after deducting and paying, and making provision for the payment of, current expenses of maintenance and operation thereof, including all salaries, labor, materials, repairs and extensions necessary to render efficient service; provided, however that only such expenses for repairs and extensions as in the judgment of the City Council, reasonably and fairly exercised, are necessary to keep the System in operation and to render adequate service to the City and the inhabitants thereof, or such as might be necessary to meet some physical accident or condition which would otherwise impair any obligations payable from the Net Revenues of the System, shall be deducted in determining "Net Revenues." Contractual payments for the purchase of water or the treatment of sewage shall be maintenance and operating expense of the System to the extent provided in the contract incurred therefore and as may be authorized by law. Depreciation shall never be considered as an expense of operation and maintenance.

(d) The term "Outstanding Bonds" means the City's outstanding: Water and Wastewater System Revenue Bonds, Series 2005, authorized by an Ordinance of the City Council passed on March 8, 2005; Water and Wastewater System Revenue Bonds, Series 2007, authorized by an Ordinance of the City Council passed on July 17, 2007; Water and Wastewater System Revenue Bonds, Series 2008, authorized by an Ordinance of the City Council passed on June 15, 2008; Water and Wastewater System Revenue Refunding Bonds, Series 2009, authorized by an Ordinance of the City Council passed April 7, 2009; Water and Wastewater System Revenue Refunding Bonds, Series 2010 authorized by an Ordinance of the City Council passed June 22, 2010 Water and Wastewater System Revenue Bonds, Series 2010, authorized by an Ordinance of the City Council passed October 19, 2010; Water and Wastewater System Revenue Bonds, Series 2012 authorized by an Ordinance of the City Council passed June 5, 2012; Water and Wastewater System Revenue Bonds, Series 2013A authorized by an Ordinance of the City Council passed June 18, 2013; Water and Wastewater System Revenue Bonds, Series 2014A and Water and Wastewater System Revenue Bonds, Series 2014A and Water and Wastewater System Revenue Bonds, Series 2014A and Water and Wastewater System Revenue Refunding Bonds, Series 2015A authorized by an Ordinance of the City Council passed June 18, 2013; Water and Wastewater System Revenue Bonds, Series 2014A and Water and Wastewater System Revenue Bonds, Series 2015A and Water and Wastewater System Revenue Bonds, Series 2015B authorized by an Ordinance of the City Council passed May, 26, 2015; and Water and Wastewater System Revenue Bonds, Series 2015B authorized by an Ordinance of the City Council passed May, 26, 2015; and Water and Wastewater System Revenue Bonds, Series 2015B authorized by an Ordinance of the City Council passed May, 26, 2015; and Water and Wastewater System Revenue Bonds, Series 2015B authorized by an Ordinance of the City Council passed May, 26, 2015; and Wate

(e) The term "System" means the City's existing combined water system and wastewater system, formerly known as the City's combined waterworks and sewer system, including all properties (real, personal or mixed and tangible or intangible) owned, operated, maintained, and vested in, the City for the supply, treatment and distribution of treated water for domestic, commercial, industrial and other uses and the collection and treatment of water-carried wastes, together with all future additions, extensions, replacements and improvements thereto.

RATES...The City will fix and maintain rates and charges for the facilities and services afforded by the System which will provide revenues annually at least equal to the amount required to pay for all operation, maintenance, replacement and betterment charges of the System; establish and maintain the Interest and Sinking Fund and Reserve Fund requirements contained in the Ordinance and in ordinances relating to the Outstanding Bonds and any Additional Bonds; and produce Net Revenues (exclusive of depreciation) each year in an amount not less than 1.25 times the average annual principal and interest requirements of the Bonds, the Outstanding Bonds and any Additional Bonds from time to time outstanding.

VARIOUS FUNDS...The City covenants and agrees that all revenues derived from the operation of the System shall be kept separate from other funds of the City. To that end, the following special Funds shall be established and maintained in an official depository bank of the City so long as any of the Bonds, the Outstanding Bonds and any Additional Bonds or interest coupons appertaining thereto are outstanding and unpaid: the "Revenue Fund," the "Interest and Sinking Fund" and the "Reserve Fund."

<u>Revenue Fund.</u> The City shall deposit, from day to day as collected, all revenues of every nature derived from the operation of the System into the Revenue Fund and the money from time to time on deposit therein shall be appropriated to the following uses in the following order of priority, to wit: (a) to the payment of all necessary and reasonable expenses of operation and maintenance of the System as said expenses are defined by law; (b) to the Interest and Sinking Fund and Reserve Fund when and in the amounts required by the Ordinance and ordinances authorizing the Outstanding Bonds, and any Additional Bonds and for the payment of the principal of and interest on the Bonds the Outstanding Bonds and any Additional Bonds when and as due and payable and for the creation of a reserve therefore; and (c) to any other purpose of the City now or hereafter permitted by law.

Interest and Sinking Fund. The Interest and Sinking Fund shall be used solely for the purpose of paying the principal of and interest on the Outstanding Bonds, the Bonds, and any Additional Bonds as such principal matures and such interest becomes due and payable.

Reserve Fund. The City covenants and agrees that it will continuously maintain in the Reserve Fund an amount of Reserve Fund Obligations equal to not less than the average annual principal and interest requirements on the Bonds, the Outstanding Bonds and any Additional Bonds from time to time outstanding (the "Reserve Fund Requirement"), and that, upon the issuance of Additional Bonds, it will increase, if necessary, and accumulate the amount to be deposited in the Reserve Fund in accordance with the requirements set forth in the Ordinance and the ordinances authorizing the Outstanding Bonds. For so long as the funds on deposit in the Reserve Fund are equal to the Reserve Fund Requirement, no additional deposits need to be made therein, but should the Reserve Fund at any time contain less than the Reserve Fund Requirement, then, subject and subordinate to making the required deposits to the credit of the Interest and Sinking Fund, the City shall restore such deficiency by depositing additional Reserve Fund Obligations into the Reserve Fund in monthly installments of not less than 1/24th of the Reserve Fund Requirement on or before the 10th day of each month following such deficiency, termination, or expiration. The money on deposit in the Reserve Fund shall be used solely for the purpose of paying the principal of and interest on the Bonds, the Outstanding Bonds and any Additional Bonds in the event that there are not sufficient monies on deposit in the Interest and Sinking Fund for such purpose. The City may, at its option, withdraw all surplus in the Reserve Fund over the Reserve Fund Requirement and deposit same in the Revenue Fund; provided, however, that to the extent such monies constitute bond proceeds, including interest and income derived therefrom, such amounts shall not be deposited to the Revenue Fund and shall only be used for the purposes for which bond proceeds may be used. For the purpose of determining compliance with the aforesaid requirements, Reserve Fund Obligations shall be valued each year as of the last day of the City's fiscal year, at their cost or market value, whichever is lower, except that any direct obligations of the United States (State and Local Government Series) held for the benefit of the Reserve Fund in book-entry form shall be continuously valued at their par value or face principal amount.

"Reserve Fund Obligations" means cash, investment securities of any of the type or types permitted under the Ordinance, any "Credit Facility" or any combination thereof. "Credit Facility" means (i) a policy of insurance or a surety bond, issued by an issuer of policies of insurance insuring the timely payment of debt service on governmental obligations, provided that a "Rating Agency" having an outstanding rating on such obligations would rate such obligations which are fully insured by a standard policy issued by the issuer in its two highest generic rating categories for such obligations; and (ii) a letter or line of credit issued by any financial institution, provided that a "Rating Agency" having an outstanding rating on the Bonds would rate the Bonds in its two highest generic rating categories for such obligations if the letter or line of credit proposed to be issued by such financial institution secured the timely payment of the entire principal amount of the bonds and the interest thereon. As used herein, "Rating Agency" means any nationally recognized securities rating agency which has assigned a rating to the Bonds.

Investment of Certain Funds. Money in any Fund established pursuant to the Ordinance or any ordinance authorizing the issuance of Outstanding Bonds, and any Additional Bonds, may, at the option of the City, be invested in time deposits or certificates of deposit secured in the manner required by law for public funds, or invested in direct obligations of, including obligations the principal and interest on which are unconditionally guaranteed by, the United States of America, in obligations of any agencies or instrumentalities thereof, or in such other investments as are permitted under the Public Funds Investment Act of 1987, Chapter 2256, Texas Government Code, as amended, or any successor law, as in effect from time to time; provided that all such deposits and investments shall be made in such manner (which may include repurchase agreements for such investment with any primary dealer of such agreements) that the money required to expended from any Fund will be available at the proper time or times. Such investment returns, to the extent permitted by law, money in such Funds may be invested in common investments of the kind described above, or in a common pool of such investment which shall be kept and held at an official depository bank, which shall not be deemed to be or constitute a commingling of such money or funds provided that safekeeping receipts or certificates or participation clearly evidencing the investment or investment pool in which such money is invested and the share thereof purchased with such money or owned by such fund are held by or on behalf of each such Fund. If necessary, such investments shall be promptly sold to prevent any default.

ADDITIONAL BONDS... In addition to the right to issue bonds of inferior lien as authorized by law, the City reserves the right to issue Additional Bonds under and in accordance with the Ordinance for the purpose of improving, extending, equipping and repairing the System and for the purpose of refunding, in any lawful manner, any part or all of the Bonds, the Outstanding Bonds and any Additional Bonds then outstanding. The Additional Bonds shall be secured by and payable from a first and superior lien on and pledge of the Net Revenues in the same manner and to the same extent as the Bonds, the Outstanding Bonds and any Additional Bonds; and the Additional Bonds, any then outstanding Additional Bonds, and the Additional Bonds then proposed to be issued shall in all respects be on a parity and of equal dignity as to lien and right. Additional Bonds may be issued under the Ordinance in one or more installments; provided, however, that none of the Additional Bonds shall be issued unless and until the following conditions have been met:

(a) The City is not then in default as to any covenant, condition or obligation prescribed by any ordinance authorizing the issuance of the Bonds or the Outstanding Bonds:

(b) Each of the special Funds created for the payment and security of the Bonds and the Outstanding Bonds contain the amount of money then required to be on deposit therein;

(c) The City has secured from a Certified Public Accountant a certificate showing that the Net Earnings (definition under, paragraph (f) below) of the System for either the completed fiscal year next preceding the date of the Additional Bonds or a consecutive twelvemonth period out of the last fifteen months next preceding the date of the Additional Bonds is equal to at least 1.25 times the average annual principal and interest requirements (calculated on a fiscal year basis) of all bonds, which will be outstanding after the issuance of the proposed Additional Bonds. However, should the certificate of the accountant certify that the Net Earnings of the System for the period covered thereby were less than required above, and a change in the rates and charges for water and wastewater afforded by the System became effective at least 60 days prior to the last day of the period covered by the accountant's certificate, and an independent engineer or engineering firm having a favorable reputation with respect to such matters will certify, that, had such change in rates and charges been effective for the entire period covered by the accountant's certificate, the Net Earnings of the System covered by the accountant's certificate would have been, in his or their opinion, equal to at least 1.25 times the average annual principal and interest requirements (calculated on a fiscal year basis) of the Outstanding Bonds after giving effect to the issuance of the Additional Bonds, then, in such event, the coverage specified in the first sentence of this paragraph shall not be required for the period specified, and such accountant's certificate will be sufficient if accompanied by an engineer's certificate to the above effect;

(d) The ordinance authorizing the Additional Bonds requires that deposits shall be made into the Interest and Sinking Fund in amounts adequate to pay the principal and interest requirements of the Additional Bonds as the same become due; and provides that the aggregate amount to be accumulated and maintained in the Reserve Fund shall be increased to an amount equal to the Reserve Fund Requirement for all Bonds to be outstanding after the issuance of said Additional Bonds. Such additional amount shall be so accumulated in not more than sixty months from the date of the Additional Bonds;

(e) The Additional Bonds are scheduled to mature only on June 1, and the interest thereon is scheduled to be paid on June 1 and December 1; and

(f) The term "Net Earnings" shall mean all income, receipts and revenues derived from the operation of the System, including interest earned on invested monies in the special Funds created for the payment and security of obligations payable from the Net Revenues, after deduction of maintenance and operating expenses but not deducting depreciation, debt service payments on the Bonds, the Outstanding Bonds and any Additional Bonds and other expenditures which, under standard accounting practice, should be classified as capital expenditures. Revenues and receipts resulting solely from the ownership of the System (grants, meter deposits and gifts) and interest earned on construction funds created from bond proceeds shall not be treated or included as income, revenues or receipts from the operation of the System for purposes of determining "Net Earnings."

AMENDMENTS ... The City may, without consent of or notice to any owners, from time to time and at any time, amend the Ordinance in any manner not detrimental to the interests of the owners, including the curing of any ambiguity, inconsistency, or formal defect or omission therein. In addition, the City may, with the written consent of the owners of the Bonds holding a majority in aggregate principal amount of the Bonds then outstanding, amend, add to, or rescind any of the provisions of the Ordinance; provided that, without the consent of all owners of outstanding Bonds, no such amendment, addition, or rescission shall (i) extend the time or times of payment of the principal of, premium, if any, and interest on the Bonds, reduce the principal amount thereof, the redemption price, or the rate of interest thereon, or in any other way modify the terms of payment of the principal of, or interest on the Bonds, (ii) give any preference to any Bond over any other Bond, or (iii) reduce the aggregate principal amount of Bonds required to be held by owners for consent to any such amendment, addition, or rescission.

COVENANTS BY THE CITY... The City covenants that so long as any principal or interest pertaining to any of the Bonds, the Outstanding Bonds and any Additional Bonds remains outstanding and unpaid, it will not authorize or issue any further bonds of the City secured by a lien on and pledge of the revenues of the System superior or senior to the pledge and lien created herein for the Bonds, the Outstanding Bonds and any Additional Bonds, or secured by a lien on and pledge of the revenues of the System on a parity with the Bonds, the Outstanding Bonds and any Additional Bonds except in conformity with the provisions of the Ordinance.

The City covenants that the System shall be operated on a fiscal year basis and shall be maintained in good condition and operated in an efficient manner and at reasonable cost. So long as any of the Bonds, the Outstanding Bonds and any Additional Bonds are outstanding, the City agrees to maintain insurance on the System of a kind and in an amount customarily carried by municipal corporations in the State of Texas engaged in a similar type of business.

The City covenants that so long as any of the Bonds, the Outstanding Bonds and any Additional Bonds or any interest thereon remain outstanding and unpaid, it will keep and maintain a proper and complete system of records and accounts pertaining to the operation of the System and its component parts separate and apart from all other records and accounts of the City in accordance with accepted accounting practices prescribed for municipal corporations, and complete and correct entries shall be made of all transactions relating to the System, as provided by Chapter 1502, Texas Government Code, as amended.

For so long as any of the Bonds, the Outstanding Bonds and any Additional Bonds or any interest thereon remain outstanding, the City will not sell or encumber the physical properties of the System or any substantial part thereof; provided, however, this covenant shall not be construed to prohibit the sale of such machinery, or other properties or equipment which has become obsolete or otherwise unsuited to the efficient operation of the System.

The City covenants that following the close of each fiscal year, it will cause an audit of such books and accounts of the System to be made by an independent firm of Certified Public Accountants which shall include, among other things, a detailed statement of the income and expenditures of the components of the System for such fiscal year; a balance sheet as of the end of such fiscal year; and a detailed statement of the source and disposition of all funds of the System during such fiscal year. Copies of these annual audits shall be immediately furnished, upon written request, to the original purchasers and any subsequent holder of the Bonds, the Outstanding Bonds and any Additional Bonds.

No free service of the System shall be allowed, and should the City or any of its agents or instrumentalities make use of the services and facilities of the System, payment of the reasonable value thereof shall be made by the City out of funds from sources other than the revenues and income of the System.

<u>Remedies in Default.</u> In addition to all the rights and remedies provided by the laws of the State of Texas, the City covenants and agrees particularly that in the event the City (a) defaults in any payments to be made to the Interest and Sinking Fund or the Reserve Fund as required by the Ordinance or any ordinance authorizing the issuance of the Outstanding Bonds or any Additional Bonds, or (b) defaults in the observance or performance of any other of the covenants, conditions or obligations set forth in the Ordinance or any ordinance authorizing the issuance of the Outstanding Bonds or any Additional Bonds, the Outstanding Bonds or any Additional Bonds, the Outstanding Bonds or any Additional Bonds shall be entitled to a writ of mandamus issued by a court of proper jurisdiction, compelling and requiring the issuance of the Outstanding Bonds or any Additional Bonds. No delay or omission to exercise any right or power accruing upon any default shall impair any such right or power, or shall be construed to be a waiver of any such default or acquiescence therein, and every such right and power may be exercised from time to time and as often as may be deemed expedient. The specific remedy herein provided shall be cumulative of all other existing remedies and the specification of such remedy shall not be deemed to be exclusive.

TAX MATTERS

TAX EXEMPTION... In the opinion of Bracewell LLP, Bond Counsel, under existing law (i) interest on the Bonds is excludable from gross income for federal income tax purposes and (ii) the bonds are not "private activity bonds" under the Internal Revenue Code of 1986 as amended (the "Code") and, as such, interest on the Bonds is not subject to the alternative minimum tax on individuals and corporations, except as described below in the discussion regarding the adjusted current earnings adjustment for corporations.

The Code imposes a number of requirements that must be satisfied for interest on state or local obligations, such as the Bonds, to be excludable from gross income for federal income tax purposes. These requirements include limitations on the use of bond proceeds and the source of repayment of the Bonds, limitations on the investment of bond proceeds prior to expenditure, a requirement that excess arbitrage earned on the investment of bond proceeds be paid periodically to the United States and a requirement that the issuer file an information report with the Internal Revenue Service (the "Service"). The City has covenanted in the Ordinance that it will comply with these requirements.

Bond Counsel's opinion will assume continuing compliance with the covenants of the Ordinance pertaining to those sections of the Code that affect the exclusion from gross income of interest on the Bonds for federal income tax purposes and, in addition, will rely on representations by the City, the City's Financial Advisor, and the Initial Purchasers with respect to matters solely within the knowledge of the City, the City's Financial Advisor, and the Initial Purchasers which Bond Counsel has not independently verified. If the City should fail to comply with the covenants in the Ordinance or if the foregoing representations should be determined to be inaccurate or incomplete, interest on the Bonds could become includable in gross income from the date of delivery of the Bonds, regardless of the date on which the event causing such inclusion occurs.

The Code also imposes a 20% alternative minimum tax on the "alternative minimum taxable income" of a corporation if the amount of such alternative minimum tax is greater than the amount of the corporation's regular income tax. Generally, the alternative minimum taxable income of a corporation (other than any S corporation, regulated investment company, REIT or REMIC), includes 75% of the amount by which its "adjusted current earnings" exceeds its other "alternative minimum taxable income." Because interest on tax exempt obligations, such as the Bonds, is included in a corporation's "adjusted current earnings," ownership of the Bonds could subject a corporation to alternative minimum tax consequences.

Except as stated above, Bond Counsel will express no opinion as to any federal, state or local tax consequences resulting from the receipt or accrual of interest on, or acquisition, ownership or disposition of, the Bonds.

Bond Counsel's opinions are based on existing law, which is subject to change. Such opinions are further based on Bond Counsel's knowledge of facts as of the date thereof. Bond Counsel assumes no duty to update or supplement its opinions to reflect any facts or circumstances that may thereafter come to Bond Counsel's attention or to reflect any changes in any law that may thereafter occur or become effective. Moreover, Bond Counsel's opinions are not a guarantee of result and are not binding on the Service; rather, such opinions represent Bond Counsel's legal judgment based upon its review of existing law and in reliance upon the representations and covenants referenced above that it deems relevant to such opinions. The Service has an ongoing audit program to determine compliance with rules that relate to whether interest on state or local obligations is includable in gross income for federal income tax purposes. No assurance can be given as to whether or not the Service will commence an audit of the Bonds. If an audit is commenced, in accordance with its current published procedures the Service is likely to treat the City as the taxpayer and the Owners may not have a right to participate in such audit. Public awareness of any future audit of the Bonds could adversely affect the value and liquidity of the Bonds regardless of the ultimate outcome of the audit.

ADDITIONAL FEDERAL INCOME TAX CONSIDERATIONS

COLLATERAL TAX CONSEQUENCES... Prospective purchasers of the Bonds should be aware that the ownership of tax exempt obligations may result in collateral federal income tax consequences to financial institutions, life insurance and property and casualty insurance companies, certain S corporations with Subchapter C earnings and profits, individual recipients of Social Security or Railroad Retirement benefits, taxpayers who may be deemed to have incurred or continued indebtedness to purchase or carry tax exempt obligations, low and middle income taxpayers otherwise qualifying for the health insurance premium assistance credit, and individuals otherwise qualifying for the earned income credit. In addition, certain foreign corporations doing business in the United States may be subject to the "branch profits tax" on their effectively connected earnings and profits, including tax exempt interest such as interest on the Bonds. These categories of prospective purchasers should consult their own tax advisors as to the applicability of these consequences. Prospective purchasers of the Bonds should also be aware that, under the Code, taxpayers are required to report on their returns the amount of tax-exempt interest, such as interest on the Bonds, received or accrued during the year.

TAX ACCOUNTING TREATMENT OF ORIGINAL ISSUE PREMIUM BONDS... The issue price of all or a portion of the Bonds may exceed the stated redemption price payable at maturity of such Bonds. Such Bonds (the "Premium Bonds") are considered for federal income tax purposes to have "bond premium" equal to the amount of such excess. The basis of a Premium Bond in the hands of an initial owner is reduced by the amount of such excess that is amortized during the period such initial owner holds such Premium Bond in determining gain or loss for federal income tax purposes. This reduction in basis will increase the amount of any gain or decrease the amount of any loss recognized for federal income tax purposes on the sale or other taxable disposition of a Premium Bond by the initial owner. No corresponding deduction is allowed for federal income tax purposes for the reduction in basis resulting from amortizable bond premium. The amount of bond premium on a Premium Bond that is amortizable each year (or shorter period in the event of a sale or disposition of a Premium Bond) is determined using the yield to maturity on the Premium Bond based on the initial offering price of such Bond.

The federal income tax consequences of the purchase, ownership and redemption, sale or other disposition of Premium Bonds that are not purchased in the initial offering at the initial offering price may be determined according to rules that differ from those described above. All owners of Premium Bonds should consult their own tax advisors with respect to the determination for federal, state, and local income tax purposes of amortized bond premium upon the redemption, sale or other disposition of a Premium Bond and with respect to the federal, state, local, and foreign tax consequences of the purchase, ownership, and sale, redemption or other disposition of such Premium Bonds.

TAX ACCOUNTING TREATMENT OF ORIGINAL ISSUE DISCOUNT BONDS...The issue price of all or a portion of the Bonds may be less than the stated redemption price payable at maturity of such Bonds (the "Original Issue Discount Bonds"). In such case, the difference between (i) the amount payable at the maturity of each Original Issue Discount Bond, and (ii) the initial offering price to the public of such Original Issue Discount Bond constitutes original issue discount with respect to such Original Issue Discount Bond in the hands of any owner who has purchased such Original Issue Discount Bond in the initial public offering of the Bonds. Generally, such initial owner is entitled to exclude from gross income (as defined in Section 61 of the Code) an amount of income with respect to such Original Issue Discount Bond equal to that portion of the amount of such original issue discount allocable to the period that such Original Issue Discount Bond continues to be owned by such owner. Because original issue discount is treated as interest for federal income tax purposes, the discussion regarding interest on the Bonds under the captions "Tax Exemption" and "Collateral Tax Consequences" generally applies, and should be considered in connection with the discussion in this portion of the Official Statement.

In the event of the redemption, sale or other taxable disposition of such Original Issue Discount Bond prior to stated maturity, however, the amount realized by such owner in excess of the basis of such Original Issue Discount Bond in the hands of such owner (adjusted upward by the portion of the original issue discount allocable to the period for which such Original Issue Discount Bond was held by such initial owner) is includable in gross income.

The foregoing discussion assumes that (i) the Purchaser has purchased the Bonds for contemporaneous sale to the public and (ii) all of the Original Issue Discount Bonds have been initially offered, and a substantial amount of each maturity thereof has been sold, to the general public in arm's-length transactions for a price (and with no other consideration being included) not more than the initial offering prices thereof stated on the cover page of this Official Statement. Neither the City nor Bond Counsel has made any investigation or offers any comfort that the Original Issue Discount Bonds will be offered and sold in accordance with such assumptions.

Under existing law, the original issue discount on each Original Issue Discount Bond is accrued daily to the stated maturity thereof (in amounts calculated as described below for each six-month period ending on the date before the semiannual anniversary dates of the date of the Bonds and ratably within each such six-month period) and the accrued amount is added to an initial owner's basis for such Original Issue Discount Bond for purposes of determining the amount of gain or loss recognized by such owner upon the redemption, sale or other disposition thereof. The amount to be added to basis for each accrual period is equal to (i) the sum of the issue price and the amount of original issue discount accrued in prior periods multiplied by the yield to stated maturity (determined on the basis of compounding at the close of each accrual period and properly adjusted for the length of the accrual period) less (ii) the amounts payable as current interest during such accrual period on such Bond.

The federal income tax consequences of the purchase, ownership, and redemption, sale or other disposition of Original Issue Discount Bonds that are not purchased in the initial offering at the initial offering price may be determined according to rules that differ from those described above. All owners of Original Issue Discount Bonds should consult their own tax advisors with respect to the determination for federal, state, and local income tax purposes of interest accrued upon redemption, sale or other disposition of such Original Issue Discount Bonds and with respect to the federal, state, local and foreign tax consequences of the purchase, ownership, redemption, sale or other disposition of such Original Issue Discount Bonds.

TAX LEGISLATIVE CHANGES...Current law may change so as to directly or indirectly reduce or eliminate the benefit of the exclusion of interest on the Bonds from gross income for federal income tax purposes. Any proposed legislation, whether or not enacted, could also affect the value and liquidity of the Bonds. Prospective purchasers of the Bonds should consult with their own tax advisors with respect to any proposed, pending or future legislation.

CONTINUING DISCLOSURE OF INFORMATION

In the Ordinance, the City made the following agreement for the benefit of the holders and Beneficial Owners of the Bonds. The City is required to observe the agreement for so long as it remains obligated to advance funds to pay the Bonds. Under the agreement, the City will be obligated to provide certain updated financial information and operating data annually, and timely notice of specified material events, to the Municipal Securities Rulemaking Board ("MSRB"). This information will be available free of charge via the Electronic Municipal Market Access ("EMMA") System at www.emma.msrb.org.

ANNUAL REPORTS... The City shall provide annually to the MSRB, (1) within six months after the end of each fiscal year of the City, financial information and operating data with respect to the City of the general type included in the final Official Statement, being information described in Tables 1 through 5, including financial statements of the City if audited financial statements of the City are then available, and (2) if not provided as part such financial information and operating data, audited financial statements of the City, when and if available. Any financial statements so to be provided shall be (i) prepared in accordance with the accounting principles described in Exhibit B hereto or such other accounting principles as the City may be required to employ, from time to time, by State law or regulation, and (ii) audited, if the City commissions an audit of such statements and the audit is completed within the period during which they must be provided. If the audit of such financial statements is not complete within 12 months after any such fiscal year end, then the City shall file unaudited financial statements within such 12-month period and audited financial statements for the applicable fiscal year, when and if the audit report on such statements becomes available.

The City may provide updated information in full text or may incorporate by reference certain other publicly available documents, as permitted by the Securities and Exchange Commission Rule 15c2-12, (the "Rule").

The City's current fiscal year end is September 30. Accordingly, it must provide updated information by March 31 in each year for the preceding year, unless the City changes its fiscal year. If the City changes its fiscal year, it will notify the MSRB of the change.

DISCLOSURE EVENT NOTICES... The City shall notify the MSRB, in a timely manner not in excess of ten (10) business days after the occurrence of the event, of any of the following events with respect to the Bonds: (1) Principal and interest payment delinquencies; (2) Non-payment related defaults, if material; (3) Unscheduled draws on debt service reserves reflecting financial difficulties; (4) Unscheduled draws on credit enhancements reflecting financial difficulties; (5) Substitution of credit or liquidity providers, or their failure to perform; (6) Adverse tax opinions, the issuance by the Internal Revenue Service of proposed or final determinations of taxability, Notices of Proposed Issue (IRS Form 5701-TEB) or other material notices or determinations with respect to the tax status of the Bonds, or other material events affecting the tax status of the Bonds; (7) modifications to rights of holders of the Bonds, if material; (8) Bond calls, if material, and tender offers; (9) Defeasances; (10) Release, substitution, or sale of property securing repayment of the Bonds, if material; (11) Rating changes; (12) Bankruptcy, insolvency, receivership or similar event of the City⁽¹⁾; (13) The consummation of a merger, consolidation, or acquisition involving the City or the sale of all or substantially all of the assets of the City, other than in the ordinary course of business, the entry into a definitive agreement to undertake such an action or the termination of a definitive agreement relating to any such actions, other than pursuant to its terms, if material; and (14) Appointment of a successor or additional Paying Agent/Registrar or change in the name of the Paying Agent/Registrar, if material. The City shall also file, in a timely manner, notice of a failure by the City to provide required annual financial information and notices of material events in accordance with its continuing disclosure agreement.

⁽¹⁾ For the purposes of the event identified in (12), the event is considered to occur when any of the following occur: the appointment of a receiver, fiscal agent, or similar officer for the City in a proceeding under the U.S. Bankruptcy Code or in any other proceeding under state or federal law in which a court or governmental authority has assumed jurisdiction over substantially all of the assets or business of the City, or if such jurisdiction has been assumed by leaving the existing governing body and officials or officers in possession but subject to the supervision and orders of a court or governmental authority, or the entry of an order confirming a plan of reorganization, arrangement, or liquidation by a court or governmental authority having supervision or jurisdiction over substantially all of the assets or business of the City.

AVAILABILITY OF INFORMATION FROM MSRB... The City has agreed to provide the foregoing information, only as described above. Investors will be able to access continuing disclosure information filed with the MSRB free of charge at www.emma.msrb.org.

LIMITATIONS AND AMENDMENTS... The City has agreed to update information and to provide notices of material events only as described above. The City has not agreed to provide other information that may be relevant or material to a complete presentation of its financial results of operations, condition, or prospects or agreed to update any information that is provided, except as described above. The City makes no representation or warranty concerning such information or concerning its usefulness to a decision to invest in or sell Bonds at any future date. The City disclaims any contractual or tort liability for damages resulting in whole or in part from any breach of its continuing disclosure agreement or from any statement made pursuant to its agreement, although holders of Bonds may seek a writ of mandamus to compel the City to comply with its agreement.

The City may amend its continuing disclosure agreement from time to time to adapt to changed circumstances that arise from a change in legal requirements, a change in law, or a change in the identity, nature, status or type of operations of the City, if (i) the agreement, as amended, would have permitted an underwriter to purchase or sell the Bonds in the offering described herein in compliance with the Rule, taking into account any amendments or interpretations of the Rule to the date of such amendment, as well as such changed circumstances, and (ii) either (a) the holders of a majority in aggregate principal amount of the outstanding Bonds consent to the amendment or (b) any person unaffiliated with the City (such as nationally recognized bond counsel) determines that the amendment will not materially impair the interests of the holders and Beneficial Owners of the Bonds. If the City so amends the agreement, it has agreed to include with the next financial information and operating data provided in accordance with its agreement described above under "Annual Reports" an explanation, in narrative form, of the reasons for the amendment and of the impact of any change in the type of financial information and operating data so provided.

COMPLIANCE WITH PRIOR UNDERTAKINGS... During the last five years, the City had outstanding water and wastewater revenue bonds, special-tax revenue bonds, and ad valorem tax revenue obligations (the "Insured Obligations"), insured by various municipal bond insurance companies. The City did not timely file certain material events notices with respect to insurer rating changes (downgrades and upgrades) from 2009 to the 2014. However, under the City's Continuing Disclosure Agreements in effect for Insured Obligations issued from 2004 through 2010, the City's requirement to provide timely notice of certain events was subject to the qualifier "if such event is material to a decision to purchase or sell Bonds." During such insurer downgrades, the City's underlying, unenhanced credit rating with respect to the Insured Obligations remained higher than the credit rating of the insurers and as such, the City does not believe such Insurer downgrades were material. Also, in 2009, 2010 and 2013, the City did not timely file notice of the upgrading of its underlying, unenhanced credit rating with respect to its water and wastewater system revenue bonds, ad valorem tax revenue bonds, and special-tax revenue bonds by S&P, Fitch and Moody's. The City has now filed an events notice with respect to its rating upgrades in 2009, 2010 and 2013, and procedures have been implemented by the City to ensure that all event notices are timely filed in the future. Also, for fiscal year 2013, the City filed its required quantitative financial information and operating data, including the City's September 30, 2013 audited financial statements (the "2013 Audit"), with the Municipal Advisory Council of Texas (the "MAC") by the required date but due to an administrative error the 2013 Audit was not timely filed with EMMA. The City filed an events notice with respect to the oversight and filed the 2013 Audit with EMMA on May 22, 2014 after noticing the error and has since established procedures to avoid an error in the future.

OTHER INFORMATION

RATINGS... The Bonds have been rated "Aa2" by Moody's Investors Service, Inc. ("Moody's), "AAA" by Standard & Poor's Rating Services, a Standard & Poor's Financial Services LLC business, ("S&P") and "AAA" Fitch Ratings ("Fitch"). The unenhanced outstanding water and wastewater revenue debt of the City is rated "Aa2" by Moody's, "AAA" by S&P and "AAA" by Fitch. The ratings reflect only the respective views of such organizations and the City makes no representation as to the appropriateness of the ratings. There is no assurance that such ratings will continue for any given period of time or that they will not be revised downward or withdrawn entirely by any or all of such ratings, or either of them, may have an adverse effect on the market price of the Bonds.

LITIGATION... The City is currently involved in several lawsuits in which some liability is probable. The potential liability as of September 30, 2015, cannot be determined. Pursuant to the Texas Tort Claims Act, damages would be capped at \$250,000.

The City is currently involved in an employment lawsuit in which the plaintiff alleges that the City's termination of an Arlington police officer was a violation of the City's personnel policies. The plaintiff elected to appeal his termination to an arbitrator. The arbitrator ruled that the officer be reinstated with back pay. The City appealed the arbitrator's decision. The Court ordered the City to reinstate the officer provided he passes certain requirements, which he has done. In June 2014, the court ruled to award the officer \$164,471 in back pay, but the City has appealed the ruling. In August 2015, the Fort Worth Court of Appeals issued an opinion requiring the trial court to set aside the judgment in accordance with the Court of Appeals' decision. Thus, the case is returning to the trial court for further proceedings. It is uncertain whether "set aside" requires the trial judge to uphold the termination or order another arbitration. Liability with regard to the officer's back wages is probable. To the extent owed, back pay continues to accrue and a \$277,000 accrual has been recorded at September 30, 2015.

Various other claims and lawsuits are pending against the City. In the opinion of City management, the potential losses, in excess of APFA limitations (see Note 13 of the City's audited basic financial statements) of insurance coverage, if any, on all claims will not have a materially adverse effect on the City's financial position as a whole.

REGISTRATION AND QUALIFICATION OF BONDS FOR SALE... The sale of the Bonds has not been registered or qualified under the Securities Act of 1933, as amended, in reliance upon exemptions provided therein; the Bonds have not been registered or qualified under the Securities Act of Texas in reliance upon various exemptions contained therein; nor have the Bonds been registered or qualified under the securities act of any jurisdiction. The City assumes no responsibility for registration or qualification of the Bonds under the securities laws of any jurisdiction in which the Bonds may be offered, sold, assigned, pledged, hypothecated, or otherwise transferred. This disclaimer of responsibility for registration or qualification of any kind with regard to the availability of any exemptions from securities registration or qualification provisions.

LEGAL MATTERS... The City will furnish a complete transcript of proceedings had incident to the authorization and issuance of the Bonds, including the unqualified approving legal opinion of the Attorney General of Texas approving the Initial Bonds and to the effect that the Bonds are valid and legally binding special obligations of the City, and based upon examination of such transcript of proceedings, the approving legal opinion of Bond Counsel, to like effect and to the effect that the interest on the Bonds will be excludable from gross income for federal income tax purposes under existing law and the Bonds are not private activity bonds, subject to the matters described under "TAX MATTERS" herein, including alternative minimum tax consequences for corporations. The customary closing papers, including a certificate to the effect that no litigation of any nature has been filed or is then pending to restrain the issuance and delivery of the Bonds, or which would affect the provision made for their payment or security, or in any manner questioning the validity of said Bonds will also be furnished. Bond Counsel was not requested to participate, and did not take part, in the preparation of the Notice of Sale and Bidding Instructions, the Official Bid Form and the Official Statement, and such firm has not assumed any responsibility with respect thereto or undertaken independently to verify any of the information contained therein, except that, in its capacity as Bond Counsel, such firm has reviewed the information describing the Bonds in the Official Statement to verify that such description conforms to the provisions of the Ordinance. The legal fee to be paid Bond Counsel for services rendered in connection with the issuance of the Bonds is contingent on the sale and delivery of the Bonds. The legal opinion will accompany the Bonds deposited with DTC or will be printed on the Bonds in the event of the discontinuance of the Book-Entry- Only System.

LEGAL INVESTMENTS AND ELIGIBILITY TO SECURE PUBLIC FUNDS IN TEXAS... Under the Texas Public Security Procedures Act (Texas Government Code, Chapter 1201), the Bonds (i) are negotiable instruments, (ii) are investment securities to which Chapter 8 of the Texas Business and Commerce Code applies, and (iii) are legal and authorized investments for (A) an insurance company, (B) a fiduciary or trustee, or (C) a sinking fund of a municipality or other political subdivision or public agency of the State of Texas. The Bonds are eligible to secure deposits of any public funds of the State, its agencies and political subdivisions, and are legal security for those deposits to the extent of their market value. For political subdivisions in Texas which have adopted investment policies and guidelines in accordance with the Public Funds Investment Act (Texas Government Code, Chapter 2256), the Bonds may have to be assigned a rating of not less than "A" or its equivalent as to investment quality by a national rating agency before such obligations are eligible investments for sinking funds and other public funds (See "OTHER INFORMATION – Ratings" herein). In addition, various provisions of the Texas Finance Code provide that, subject to a prudent investor standard, the Bonds are legal investments for state banks, savings banks, trust companies with at least \$1 million of capital and savings and loan associations.

The City has made no investigation of other laws, rules, regulations or investment criteria which might apply to such institutions or entities or which might limit the suitability of the Bonds for any of the foregoing purposes or limit the authority of such institutions or entities to purchase or invest in the Bonds for such purposes. The City has made no review of laws in other states to determine whether the Bonds are legal investments for various institutions in those states.

INITIAL PURCHASER OF THE BONDS... After requesting competitive bids for the Bonds, the City accepted the bid of Wells Fargo Securities (the "Initial Purchaser") to purchase the Bonds at the interest rates shown on page iii of the Official Statement at a price of 106.55% of par. The Initial Purchaser can give no assurance that any trading market will be developed for the Bonds after their sale by the City to the Initial Purchaser. The City has no control over the price at which the bonds are subsequently sold and the initial yield at which the Bonds will be priced and reoffered will be established by and will be the responsibility of the Initial Purchaser.

FINANCIAL ADVISOR...Estrada Hinojosa & Company, Inc. is employed as Financial Advisor to the City in connection with the issuance of the Bonds. The Financial Advisor's fee for services rendered with respect to the sale of the Bonds is contingent upon the issuance and delivery of the Bonds. Estrada Hinojosa & Company, Inc., in its capacity as Financial Advisor, does not assume any responsibility for the information, covenants and representations contained in any of the legal documents with respect to the federal income tax status of the Bonds, or the possible impact of any present, pending or future actions taken by any legislative or judicial bodies. The Financial Advisor to the City has provided the following sentence for inclusion in this Official Statement. The Financial Advisor has reviewed the information in this Official Statement in accordance with, and as part of, its responsibilities to the City and, as applicable, to investors under the federal securities laws as applied to the facts and circumstances of this transaction, but the Financial Advisor does not guarantee the accuracy or completeness of such information.

FORWARD-LOOKING STATEMENTS DISCLAIMER... The statements contained in this Official Statement, and in any other information provided by the City, that are not purely historical, are forward-looking statements, including statements regarding the City's expectations, hopes, intentions, or strategies regarding the future. Readers should not place undue reliance on forward-looking statements. All forward-looking statements included in this Official Statement are based on information available to the City on the date hereof, and the City assumes no obligation to update any such forward-looking statements. The City's actual results could differ materially from those discussed in such forward-looking statements.

The forward-looking statements included herein are necessarily based on various assumptions and estimates and are inherently subject to various risks and uncertainties, including risks and uncertainties relating to the possible invalidity of the underlying assumptions and estimates and possible changes or developments in social, economic, business, industry, market, legal, and regulatory circumstances and conditions and actions taken or omitted to be taken by third parties, including customers, suppliers, business partners and competitors, and legislative, judicial, and other governmental authorities and officials. Assumptions related to the foregoing involve judgments with respect to, among other things, future economic, competitive, and market conditions and future business decisions, all of which are difficult or impossible to predict accurately and many of which are beyond the control of the City. Any of such assumptions could be inaccurate and, therefore, there can be no assurance that the forward-looking statements included in this Official Statement will prove to be accurate.

CERTIFICATION OF THE OFFICIAL STATEMENT... At the time of payment for and delivery of the Bonds, the Purchasers of the Bonds will be furnished a certificate, executed by proper officers, acting in their official capacity, to the effect that to their knowledge and belief: (a) the descriptions and statements of or pertaining to the City contained in this Official Statement and any addenda, supplement or amendment thereto, for its Bonds, on the date of such Official Statement, on the date of sale of said Bonds and on the date of the delivery, were and are true and correct in all material respects; (b) insofar as the City and its affairs, including its financial affairs, are concerned, such Official Statement of a material fact or omit to state a material fact required to be stated therein or necessary to make the statements therein, in the light of the circumstances under which they were made, not misleading; (c) insofar as the descriptions and statements, including financial data, of or pertaining to entities other than the City and their activities contained in such Official Statement are concerned, such statements and data have been obtained from sources which the City believes to be reliable and the City has no reason to believe that they are untrue in any material respect; and (d) there has been no material adverse change in the financial condition of the City, since September 30, 2015, the date of the last audited financial statements of the City appearing in the Official Statement.

MISCELLANEOUS... The financial data and other information contained herein have been obtained from the City's records, audited financial statements and other sources which are believed to be reliable. There is no guarantee that any of the assumptions or estimates contained herein will be realized. All of the summaries of the statutes, documents and resolutions contained in this Official Statement are made subject to all of the provisions of such statutes, documents and resolutions. These summaries do not purport to be complete statements of such provisions and reference is made to such documents for further information. Reference is made to original documents in all respects.

The Ordinance authorizing the issuance of the Bonds approves the form and content of this Official Statement, and any addenda, supplement or amendment thereto, and authorizes its further use in the reoffering of the bonds by the Purchasers.

/s/ Jeff Williams

Mayor City of Arlington, Texas

ATTEST: /s/ Mary Supino

City Secretary City of Arlington, Texas GENERAL INFORMATION REGARDING THE CITY

THE CITY OF ARLINGTON

The City

The City is located in the eastern part of Tarrant County, equidistant between Dallas and Fort Worth on Interstate Highways 20 and 30, which are limited access highways. The City's location places it at the geographical center of the Dallas-Fort Worth metropolitan area. The land area of the City contained within its corporate boundary is approximately 99.5 square miles.

The City was incorporated January 17, 1920, under the provisions of the Home Rule Amendment to the Texas State Constitution. The City provides the following services to the citizens of the City: public safety (police and fire), public works, public welfare, parks and recreation, public health, water and wastewater utilities, and general administrative services.

General

The City operates under the Council-Manager form of government as established by its Charter. There is a nine member City Council (the "Council") vested with local legislative power. Three council members and the Mayor are elected "at large" and five council members are elected in five single member districts. All members of the Council are elected for terms of two years, with the elections being held in even/odd years for approximately half the seats. The Council elects a Mayor Pro Tem and a Deputy Mayor Pro Tem from among its members.

Mayor and City Council

Policy-making and supervisory functions are the responsibility of and are vested in the Council under provisions of the City Charter. Ordinances, resolutions and zoning decisions are presented at Council meetings at 6:30 p.m. on the second and fourth Tuesday of each month. Council meetings are broadcast on the local cable public access station and webcast. A simple majority of the Council constitutes a quorum. The Mayor is required to vote on all matters considered by the Council, but has limited power to veto Council actions that can be overridden by simple majority action of the Council.

Administration

The City Manager is the administrative head of the municipal government and carries out the policies of the Council. With the assistance of three Deputy City Managers, he coordinates the functions of the various municipal agencies and departments responsible for the delivery of services to residents. The City Manager is appointed by the Council and serves at the pleasure of the Council.

Excluding the positions and offices of the City Attorney, City Auditor and certain others whose appointments are reserved for Council action, the City Manager appoints and removes all City employees. The City Manager exercises control over all City departments and divisions and supervises their personnel; recommends Council legislative actions; advises Council on the City's financial conditions and needs; prepares and submits to Council the annual budget; and performs such duties required by Council.

[Remainder of page intentionally left blank]

ECONOMIC AND DEMOGRAPHIC FACTORS

Population

The 2015 estimated population for the City of Arlington is 379,370. The following table presents population figures for selected years.

Population and Rates of Change Arlington and the United States Selected Years											
		Annual		Annual							
		Rate of		Rate of							
Year	Arlington	Change	United States	Change							
1960 (1)	44,775	19.30%	178,464,236	1.71%							
1970 (1)	90,229	7.30%	203,211,926	1.31%							
1980 (1)	160,113	5.90%	226,545,805	1.09%							
1990 (1)	261,721	5.00%	248,765,170	0.94%							
2000 (1)	332,969	2.40%	281,421,906	1.40%							
2010 (1)	365,438	0.93%	308,745,538	0.93%							
2011 (2)	365,530	0.03%	312,759,230	1.30%							
2012 (2)	365,860	0.09%	314,395,013	1.30%							
2013 (2)	365,930	0.02%	316,128,839	0.55%							
2014 (2)	369,508	0.98%	318,857,056	0.86%							
2015 (2)	369,592	0.02%	321,418,820	0.80%							

Source: U.S. Dept. of Commerce, U.S. Census, and the Community Development and Planning Department Estimates.

Actual Census population. Estimated by City staff.

(2)

Employment

Employment data for the City, Texas, and the United States is shown below.

Unemployment Rate Annual Average Rates 2012 to 2016

	February	February	February	February	February
	2016	2015	2014	2013	2012
Arlington	3.7%	4.2%	5.6%	6.3%	7.0%
Texas	4.3%	4.4%	5.7%	6.5%	7.1%
United States	5.2%	5.8%	7.0%	8.1%	8.7%

Source: Texas Workforce Commission

Arlington Major Employers (1)

Employer	Type of Business	Number of employees
Arlington ISD	Public Education	8,200
University of Texas at Arlington	Higher Education	5,300
General Motors Co.	Automobile Assembly	4,484
Texas Health Resources	Healthcare	4,063
Six Flags Over Texas	Amusement Park	3,800
The Parks Mall	Retail	3,500
GM Financial	Financial Services	2,965
City of Arlington	Municipality	2,509
J.P. Morgan Chase	Banking Services	1,965
Texas Rangers	Major League Baseball	1,881
Total		38,667

⁽¹⁾ Arlington Chamber of Commerce. Includes part-time and peak seasonal employees.

Building Permits

During the FY 2015 the City issued 5,384 building permits with a total value of \$360,951,443. Presented below is a table covering building permit activity for the last three years:

	2015			2014			2013	
			Value			Value		Value
	Permits		(000's)	Permits		(000's)	Permits	(000's)
New Single Family	470	\$	103,651	328	\$	135,154	580	\$ 128,593
New Multifamily	13		34,033	-		-	-	-
New Commercial	150		150,416	143		150,605	125	94,840
Other (Additions, etc.)	4,751		72,852	4,683		108,306	3,890	93,257
Grand Total	5,384	\$	360,951	5,154	\$	394,066	4,595	\$ 316,690

Source: City of Arlington Building Inspections Division

APPENDIX B

AUDITED BASIC FINANCIAL STATEMENTS OF THE CITY OF ARLINGTON YEAR ENDED SEPTEMBER 30, 2015



REPORT OF INDEPENDENT CERTIFIED PUBLIC ACCOUNTANTS

Grant Thornton LLP 1717 Main Street, Suite 1800 Dallas, TX 75201-4667

T 214.561.2300 F 214.561.2370 GrantThornton.com linkd.in/GrantThorntonUS twitter.com/GrantThorntonUS

The Honorable Mayor, City Council and City Manager The City of Arlington, Texas

Report on the financial statements

We have audited the accompanying financial statements of the governmental activities, the business-type activities, the aggregate discretely presented component units, each major fund, and the aggregate remaining fund information of the City of Arlington, Texas (the "City") as of and for the year ended September 30, 2015, and the related notes to the financial statements, which collectively comprise the City's basic financial statements as listed in the table of contents.

Management's responsibility for the financial statements

Management is responsible for the preparation and fair presentation of these financial statements in accordance with accounting principles generally accepted in the United States of America; this includes the design, implementation, and maintenance of internal control relevant to the preparation and fair presentation of financial statements that are free from material misstatement, whether due to fraud or error.

Auditor's responsibility

Our responsibility is to express opinions on these financial statements based on our audit. We did not audit the financial statements of the Arlington Housing Authority or the Arlington Convention and Visitors Bureau, Inc. (the "component units"), discretely presented component units, which statements reflect 5%, 4%, and 93% of assets, net position, and revenues, respectively, of the aggregate discretely presented component units. Those statements were audited by other auditors, whose reports have been furnished to us, and our opinion, insofar as it relates to the amounts included for those component units, is based solely on the reports of the other auditors. We conducted our audit in accordance with auditing standards generally accepted in the United States of America and the standards applicable to financial audits contained in *Government Auditing Standards* issued by the Comptroller General of the United States. Those standards require that we plan and perform the audit to obtain reasonable assurance about whether the financial statements are free from material misstatement. The financial statements of the Arlington Convention and Visitors Bureau, Inc. were not audited in accordance with *Government Auditing Standards*.



An audit involves performing procedures to obtain audit evidence about the amounts and disclosures in the financial statements. The procedures selected depend on the auditor's judgment, including the assessment of the risks of material misstatement of the financial statements, whether due to fraud or error. In making those risk assessments, the auditor considers internal control relevant to the City's preparation and fair presentation of the financial statements in order to design audit procedures that are appropriate in the circumstances, but not for the purpose of expressing an opinion on the effectiveness of the City's internal control. Accordingly, we express no such opinion. An audit also includes evaluating the appropriateness of accounting policies used and the reasonableness of significant accounting estimates made by management, as well as evaluating the overall presentation of the financial statements.

We believe that the audit evidence we have obtained is sufficient and appropriate to provide a basis for our audit opinions.

Opinions

In our opinion, based on our audit and the report of the other auditors, the financial statements referred to above present fairly, in all material respects, the respective financial position of the governmental activities, the business-type activities, the aggregate discretely presented component units, each major fund, and the aggregate remaining fund information of the City of Arlington, Texas as of September 30, 2015, and the respective changes in financial position and, where applicable, cash flows thereof for the year then ended in accordance with accounting principles generally accepted in the United States of America.

Emphasis of matter

As disclosed in Note 1.Q to the financial statements, the City adopted new accounting guidance in fiscal year 2015 related to the accounting for pensions. Our opinion is not modified with respect to this matter.

Other matters

Required supplementary information

Accounting principles generally accepted in the United States of America require that Management's Discussion and Analysis on pages 5 through 20, the Budgetary Comparison Schedule - General Fund, the Schedule of Changes in the City's Net Pension Liability – TMRS, the Schedule of Contributions – TMRS, the Schedule of Changes in the City's Net Pension Liability– Part-Time Deferred Income Trust Plan, the Schedule of Contributions - Part-Time Deferred Income Trust Plan, the Schedule of Funding Progress - Disability Income Plan, and the Schedule of Funding Progress – Postemployment Healthcare Plan on pages 77 through 83, be presented to supplement the basic financial statements. Such information, although not a required part of the basic financial statements, is required by the Governmental Accounting Standards Board who considers it to be an essential part of financial reporting for placing the basic financial statements in an appropriate operational, economic, or historical context. This required supplementary information is the responsibility of management. We have applied certain limited procedures to the required supplementary information in accordance with auditing standards generally accepted in the United States of America. These limited procedures consisted of inquiries of management about the methods of preparing the information and comparing the information for consistency with management's responses to our inquiries, the basic financial statements, and other knowledge we obtained during our audit of the basic financial statements. We do not express an opinion or provide any assurance on the information because the limited procedures do not provide us with sufficient evidence to express an opinion or provide any assurance.



Supplementary information

Our audit was conducted for the purpose of forming opinions on the financial statements that collectively comprise the City's basic financial statements. The combining financial statements, individual fund budgetary comparison schedules, and the schedules of capital assets used in the operation of governmental funds listed in the table of contents are presented for purposes of additional analysis and are not a required part of the basic financial statements. Such supplementary information is the responsibility of management and was derived from and relates directly to the underlying accounting and other records used to prepare the basic financial statements. The information has been subjected to the auditing procedures applied in the audit of the basic financial statements and certain additional procedures. These additional procedures included comparing and reconciling the information directly to the underlying accounting and other records used to prepare the basic financial statements or to the basic financial statements themselves, and other additional procedures in accordance with auditing standards generally accepted in the United States of America. In our opinion, the supplementary information is fairly stated, in all material respects, in relation to the basic financial statements as a whole.

Other information

The introductory section and statistical section are presented for purposes of additional analysis and are not a required part of the basic financial statements. Such information has not been subjected to the auditing procedures applied in the audit of the basic financial statements, and accordingly, we do not express an opinion or provide any assurance on it.

Other reporting required by Government Auditing Standards

In accordance with *Government Auditing Standards*, we have also issued our report, dated February 29, 2016, on our consideration of the City's internal control over financial reporting and on our tests of its compliance with certain provisions of laws, regulations, contracts, and grant agreements and other matters. The purpose of that report is to describe the scope of our testing of internal control over financial reporting and compliance and the results of that testing, and not to provide an opinion on the effectiveness of internal control over financial reporting or on compliance. That report is an integral part of an audit performed in accordance with *Government Auditing Standards* in considering the City's internal control over financial reporting and compliance.

GRANT THORNTON LLP

Dallas, Texas February 29, 2016



CITY OF ARLINGTON, TEXAS

Management's Discussion and Analysis For the Year Ended September 30, 2015 (Unaudited)

The Management's Discussion and Analysis (MD&A) section of the City of Arlington's (City) Comprehensive Annual Financial Report presents a narrative overview and analysis of the financial activities and financial position of the City of the fiscal year ended September 30, 2015. Readers are encouraged to consider the information presented here in conjunction with additional information furnished in the letter of transmittal (p. vii - xi of report) and statistical section (p. 125 - 154 of report), as well as information found on the City's website at www.arlington-tx.gov including City Council's Priorities, the annual budget and business plan, and other community information. It should be noted that the Independent Auditors' Report describes the auditors' association with the various sections of this report and that all of the additional information from the website and other City sources is unaudited and has not been updated for events that may have occurred subsequent to the issuance of the respective report.

The financial statements have been prepared in accordance with generally accepted accounting principles (GAAP) for local governments as prescribed by the Governmental Accounting Standards Board (GASB). The City has implemented GASB Statements No. 1 through 71.

FINANCIAL HIGHLIGHTS

The City implemented GASB statements relating to pension reporting during FY15. Implementation required the City to restate beginning net position for the current year and to begin recording the net pension liability on the government-wide financial statements. Beginning net position was restated as follows:

Activity Type	Net Position 9/30/14	Restated Net Position	Difference
Governmental	1,273,819	1,206,486	(67,333)
Business-type	670,363	664,043	(6,320)

Additional information regarding GASB 68 and 71 is included in Footnote 6 and in the Required Supplementary Information section. The net position of governmental activities **increased** by \$18M during FY15. Net investment in capital assets and restricted net position remained the same as reported last year.

- The City's **increase** in total net position of \$37.4M for the year was \$43.5M higher than the \$6.1M decrease reported last year. The increase is primarily related to increased revenues in property and sales tax, capital grants and contributions, and charges for services increase in the proprietary funds. The Water and Sewer Utility's net position increased by \$19M in fiscal year 2015 compared to \$14.3M in fiscal year 2014.
- The City's governmental funds reported combined ending fund balances of \$286.8M, an increase of \$6.3M over last year. This increase is due to a combination of:
 - An increase of \$11M of fund balance restricted and committed for capital projects and an increase of \$1.1M assigned to encumbrances.
 - A **decrease** of prepaids totaling \$5.4M of nonspendable fund balance.
 - A **decrease** in unassigned General Fund balance of \$.4M.
- The 2015 General Fund assigned fund balance was \$56.3M with \$.5M unassigned, an overall **increase** in the aggregate from prior year. In 2014, the comparable balances were \$54.4M and \$.9M. Fund balance assignment changes in the General Fund include decreases information technology and park performance of \$.01M, and \$.3M respectively. Increases to encumbrances, working capital, subsequent years'

expenses, compensated absences and dispatch of \$1.2M, .6M, .2M, .07M and .2M respectively were also noted.

 Total debt of \$666.2M decreased \$19M during the year. Debt issues in 2015 include \$32.0M in Permanent Improvement Bonds and \$36.8M in Permanent Improvement Refunding bonds, \$11.9M in Water and Wastewater System Refunding bonds, \$18.2M in Water and Wastewater System Revenue Bonds, Series 2015A and \$.24M bonds related to the 2008 Texas Water Development Board (TWDB) Clean and Drinking Water Programs. Bond principal payments for 2015 total \$107M on existing obligations with an additional \$11.9M in principal refunded. Exclusive of Cowboy's Stadium debt, City of Arlington debt is allocated 65% for general government, with the remaining 35% to water, wastewater and storm water activities.

OVERVIEW OF THE FINANCIAL STATEMENTS

This discussion and analysis is intended to serve as an introduction to the City's basic financial statements. The City's basic financial statements are comprised of three components: 1) government-wide financial statements, 2) fund financial statements and 3) notes to the financial statements. This is the portion of the CAFR on which the auditors express an opinion. The report also contains other supplementary information in addition to the basic financial statements themselves.

Government-wide financial statements

The government-wide financial statements are designed to provide readers with a broad overview the City's finances, in a manner similar to a private-sector business.

The Statement of Net Position presents information on all of the assets, liabilities, deferred inflows and deferred outflows of resources, with the difference reported as net position. Over time, increases or decreases in net position may serve as a useful indicator of whether the financial position is improving or deteriorating. The Statement of Net Position combines governmental funds' current financial resources (short-term spendable resources) with additional accruals, capital assets and long-term obligations. Other non-financial factors should also be taken into consideration to assess the overall health or financial condition of the City, such as changes in the City's property tax base and the condition of the City's infrastructure.

The Statement of Activities presents information showing how the City's net position changed during the fiscal year. All changes in net position are reported when the underlying event giving rise to the change occurs, regardless of the timing of related cash flows. Thus, revenues and expenses are reported in this statement for some items that will result in cash flows in future fiscal periods (e.g., uncollected taxes and earned but unused compensated absences). Both the Statement of Net Position and the Statement of Activities are prepared utilizing the accrual basis of accounting.

Both of the government-wide financial statements distinguish between functions of the City that are principally supported by taxes and intergovernmental revenues (governmental activities) from functions that are intended to recover all or a significant portion of their costs through user fees and charges (business-type activities). In the aforementioned statements, the City's business is divided into three types of activities:

Governmental Activities – Functions of the City that are principally supported by taxes and
intergovernmental revenues are reported here including general government, public safety, public works,
public health, parks and recreation, public welfare, convention and event services and interest and fiscal
charges. Property taxes, sales taxes, and franchise fees provide the majority of funding for these
activities, with the addition of charges for services, grants and contributions.

- Business-type Activities Functions that are intended to recover all or a significant portion of their costs through user fees and charges are reported here. The City's water and sewer system and storm water utilities are reported here.
- Component Units The City includes one blended component unit with financial activity in 2015 in its report – Arlington Property Finance Authority, Inc. For fiscal year 2015, the City includes six discretely presented component units in its report – Arlington Housing Authority (AHA), Arlington Convention and Visitors Bureau (ACVB), Arlington Housing Finance Corporation (AHFC), Arlington Tomorrow Foundation (ATF), Arlington Economic Development Corporation (new, no activity) and the Arlington Convention Center Development Corporation (ACCDC). Although legally separate, these component units are important because the City is financially accountable for them.

REPORTING THE CITY'S MOST SIGNIFICANT FUNDS

Fund Financial Statements

A fund is a self-balancing set of accounts that is used to maintain control over resources that have been segregated for specific activities or objectives. The City, like other state and local governments, uses fund accounting to ensure and demonstrate compliance with finance-related legal requirements. The fund financial statements provide detailed information about the most significant funds – not the City as a whole.

Governmental Funds

Governmental funds are used to account for essentially the same functions reported as governmental activities in the government-wide financial statements. However, unlike the government-wide financial statements, governmental fund financial statements focus on current sources and uses of spendable resources, as well as on balances of spendable resources available at the end of the fiscal year. The majority of the City's basic services are reported in governmental funds. These funds are reported using the modified accrual basis of accounting, which measures cash and all other financial assets that can readily be converted into cash. The governmental fund statements provide a detailed short-term view of the City's general government operations and the basic services it provides. Governmental fund information helps determine whether there are more or fewer financial resources that can be spent in the near future to finance the City's programs. By comparing information presented for governmental funds with similar information presented for governmental activities in the government-wide statements, readers may better understand the long-term impact of the government's near-term financing decisions. The relationships or differences between governmental activities (reported in the Statement of Net Position and the Statement of Activities) and governmental funds are defined in a reconciliation following the fund financial statements.

The City maintains twenty-one individual governmental funds. Information is presented separately in the Governmental Funds Balance Sheet and in the Governmental Funds Statement of Revenues, Expenditures, and Changes in Fund Balances for the General Fund, Debt Service Fund, and the Streets Capital Projects Fund, all of which are considered to be major funds. Data from the other eighteen governmental funds are combined into a single, aggregate, nonmajor fund presentation. Individual fund data for each of these nonmajor governmental funds is provided in the form of combining statements elsewhere in this report.

Proprietary Funds

The City maintains two types of proprietary funds. Enterprise funds are used to report the same functions presented as business-type activities in the government-wide financial statements. The City uses enterprise funds to account for its water and sewer and storm water utilities operations. The City uses its internal service funds to account for its fleet services, general services, and self-insurance functions. Proprietary funds provide the same type of information as the government-wide financial statements, only in more detail. The proprietary fund financial statements provide separate information for the Water and Sewer and Storm Water Utilities funds. All internal service funds are combined into a single aggregated presentation in the proprietary fund financial

statements. Individual fund data for internal service funds is provided in the form of combining statements elsewhere in the Comprehensive Annual Financial Report.

THE CITY AS TRUSTEE

Reporting the City's Fiduciary Responsibilities

The City is the trustee, or fiduciary, for several funds, including the Part-Time Deferred Income Trust, Thrift Savings Plan, and Disability Income Plan, as well as certain amounts held on behalf of developers, property owners and others. All of the City's fiduciary activities are reported in separate Statements of Fiduciary Net Position and Changes in Fiduciary Net Position. While individual funds are provided in the report, the assets and activities of these funds are excluded from the City's government-wide financial statements, because the City cannot use these assets to finance its operations.

NOTES TO THE FINANCIAL STATEMENTS AND OTHER INFORMATION

The notes provide additional information that is essential to a full understanding of the data provided in the government-wide and fund financial statements. In addition to the basic financial statements and accompanying notes, this report presents certain required supplementary information concerning the City's progress in funding its obligation to provide pension benefits and postemployment healthcare to the employees.

THE CITY AS A WHOLE – Government-wide Financial Analysis

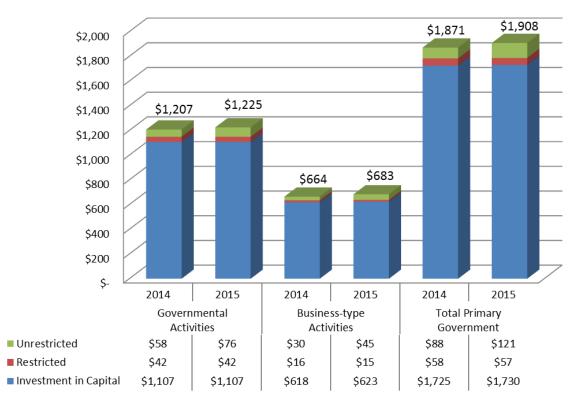
As noted earlier, net position may serve over time as a useful indicator of a government's financial position. The City's combined net position was \$1.9B as of September 30, 2015. The largest portion of the City's net position \$1.7B (91%) reflects its investments in capital assets (e.g. land, building, equipment, improvements, and infrastructure), less any related debt used to acquire those assets that is still outstanding. The City uses these capital assets to provide service to citizens; consequently these assets are not available for future spending, and with exception of business type assets, do not generate direct revenue for the City. They do represent, however, an obligation on the part of the City to maintain these assets into the future.

Table 1 Summary of Net Position (Amounts Expressed in Millions)

	Governmental Activities		Business- Activiti		e Total Prima Governmer	
	<u>2014</u>	<u>2015</u>	<u>2014</u>	<u>2015</u>	<u>2014</u>	<u>2015</u>
Current and other assets	\$357	\$370	\$135	\$138	\$492	\$508
Capital assets	1,573	1,571	708	728	2,281	2,299
Deferred outflows of resources	6	32	1	4	7	36
Total assets and deferred outflows of resources	1,936	1,973	844	870	2,780	2,843
Long-term liabilities	656	666	152	160	808	826
Other liabilities	69	71	28	27	97	98
Deferred inflows of resources	4	11	-	-	4	12
Total liabilities and deferred inflows of resources	729	748	180	187	909	935
Net position:						
Net investment in capital assets	1,107	1,107	618	623	1,725	1,730
Restricted	42	42	16	15	58	57
Unrestricted	58	76	30	45	88	121
Total net position	\$1,207	\$1,225	\$664	\$683	\$1,871	\$1,908

Note: Fiscal Year 2014 amounts have been restated for the impact of GASB Statement No. 68.

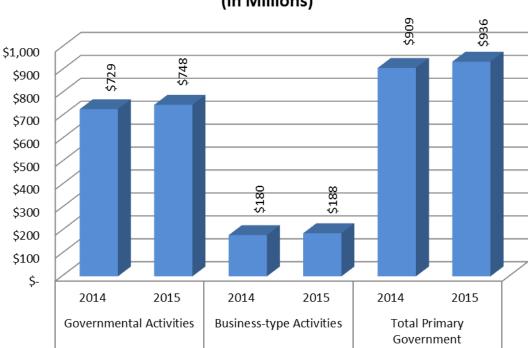
Although the City's investment in its capital assets is reported net of related debt, it should be noted that the resources needed to repay this debt must be provided from other sources, since the capital assets themselves cannot be used to liquidate these liabilities.



Summary of Net Position(in Millions)

Note: Fiscal Year 2014 amounts have been restated for the impact of GASB Statement No. 68.

An additional portion of the City's net position of \$57M (3%) represents resources that are subject to external restriction on how they may be used. The remaining balance of unrestricted net position of \$121M (6%) may be used to meet the government's ongoing obligations to citizens and creditors.



Summary of Liabilities and Deferred Inflows of Resources (in Millions)

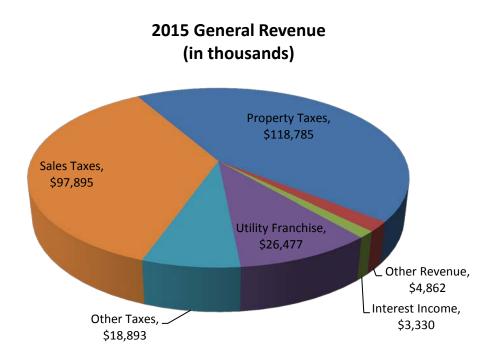
Note: Fiscal Year 2014 amounts have been restated for the impact of GASB Statement No. 68.

Liabilities and deferred inflows of resources increased from \$836M to \$935M for the total government, an increase of 11.8%. The increase, of which the majority is primarily shown in the governmental activities, results from the new GASB 68 requirement, in which the City is required to record the net pension liability of the City on the Statement of Net Position. Additional information on GASB 68 is discussed elsewhere in the notes to the financial statements

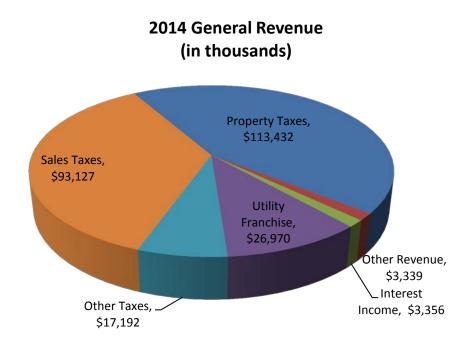
Governmental Activities

The City's general revenues increased compared to the prior year, increasing overall by 4.99%. Sales and property tax revenue accounted for the majority of the increase this year compared to last.

Property tax collections were up from the prior year by about \$5.3M. The residential property values increased by 4.8%, while commercial property values increased by 2.3%. The City anticipates property values to increase with continued state of economic conditions. The property tax rate for 2015 was set at \$0.6480 per \$100 assessed valuation; remaining unchanged for the twelfth consecutive year.



Sales tax revenue increased by \$4.8M, up 5.12% from the prior year. Consumer confidence continued to strengthen during the year and the dramatic drop in gasoline prices created more disposable income for the average consumer. The City also benefited from major events at AT&T Stadium and the Texas Rangers playoff berth. Taking these factors into consideration, strong sales tax collections in 2015 indicate the economy in Arlington is continuing to improve. Utility franchise fee collections decreased 1.8% in 2015, primarily due to decreased revenue for electrical and gas utilities.



Governmental activities increased the City's net position by \$18.1M, and business-type activities increased net position by \$19M, for a total increase of \$37.1M. Changes from 2014 to 2015 are shown in Table 2.

(amounts expressed in thousands)									
	Governmen	tal Activities	Business-typ	oe Activities	Tot	tal			
	<u>2014</u>	<u>2015</u>		<u>2015</u>	<u>2014</u>	<u>2015</u>			
Revenues									
Program Revenues:									
Charges for services	\$ 60,996	\$ 62,095	\$ 126,919	\$ 136,030	\$ 187,915	\$ 198,125			
Operating grants and									
contributions	9,953	12,700	-	-	9,953	12,700			
Capital grants and									
contributions	4,910	10,479	3,136	1,148	8,046	11,627			
General Revenues:					-	-			
Taxes	223,751	235,573	-	-	223,751	235,573			
Utility franchise fees	26,970	26,477	-	-	26,970	26,477			
Interest income	3,356	3,330	348	564	3,704	3,894			
Other	3,339	4,862	61	-	3,400	4,862			
Total revenues	333,275	355,516	130,464	137,742	463,739	493,258			
Expenses									
General government	74,183	69,680	-	-	74,183	69 <i>,</i> 680			
Public Safety	146,899	142,489	-	-	146,899	142,489			
Public Works	63,566	64,549	-	-	63,566	64,549			
Public Health	2,740	2,849	-	-	2,740	2,849			
Parks and recreation	34,075	33,410	-	-	34,075	33,410			
Public welfare	11,558	10,019	-	-	11,558	10,019			
Convention and event									
services	7,366	8,387	-	-	7,366	8,387			
Interest and fiscal charges	28,703	22,299	-	-	28,703	22,299			
Water, sewer and storm									
water	-	-	100,792	102,158	100,792	102,158			
Total expenses	369,090	353,682	100,792	102,158	469,882	455,840			
Increase (decrease) in net									
position before transfers	(35,815)	1,834	29,672	35,584	(6,143)	37,418			
Transfers and capital									
contributions	15,355	16,535	(15 <i>,</i> 355)	(16,535)	-	-			
Increase (decrease) in net									
position	(20,460)	18,369	14,317	19,049	(6,143)	37,418			
Net Position, October 1	1,294,279	1,206,486	656,046	664,043	1,950,325	1,870,529			
Impact of change in									
accounting principle	(67,333)	-	(6,320)	-	(73,653)	-			
Net Position, September 30	\$1,206,486	\$ 1,224,855	\$ 664,043	\$ 683,092	\$1,870,529	\$1,907,947			

Table 2Changes in Net Position(amounts expressed in thousands)

Note: Fiscal Year 2014 amounts have been restated for the impact of GASB Statement No. 68.

Tax revenues were up \$11.8M from 2014, largely attributable to strong sales tax revenues and property tax collections. Operating grants and contributions increased \$2.7M compared to the prior year due increased revenue in the following special revenue funds: Urban Mass Transit, Home Investment Partnership, North Texas Council of Governments, and Gas Lease funds. Capital grants and contributions increased as a result of Library bond activity.

Overall, expenditures decreased approximately \$14.0M (3%) from the prior year. Increases are primarily attributed to reclassification/equity adjustments, increased staffing and salary expenses. The decreases are primarily due to position vacancies, postponement of projects, and decrease in the amount of interest and fiscal charges in the current year.

The revenue increase of \$7.3M in business activities (Water and Wastewater/Storm Water Utility) is largely a result of an increase in water sales and sewer service revenues in the current year. Increases in expenses were primarily for the cost of purchasing water and sewage treatment.

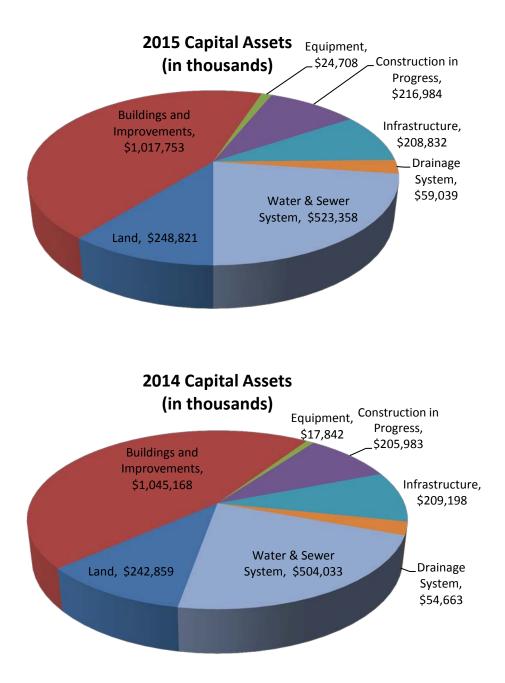
CAPITAL ASSET AND DEBT ADMINISTRATION

Capital Assets

At the end of the fiscal year 2015, the City had \$2.3B invested in a broad range of capital assets. This amount is a slight increase from the prior fiscal year. Footnote 5 in the notes to the financial statements provides more detailed information regarding the City's capital asset activity.

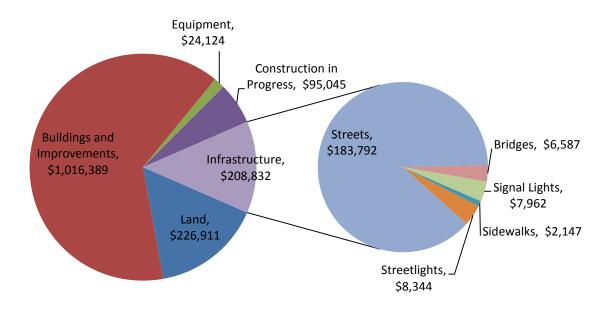
	Governmental Activities		Busine	ss-type vities	Total		
	2014	2015	2014 2015		2014	2015	
Land	\$ 221,319	\$ 226,911	\$ 21,540	\$ 21,910	\$ 242,859	\$ 248,821	
Buildings and improvements	1,043,746	1,016,389	1,422	1,364	1,045,168	1,017,753	
Equipment	17,007	24,124	835	584	17,842	24,708	
Construction in progress	80,814	95,045	125,169	121,939	205,983	216,984	
Infrastructure	209,198	208,832	-	-	209,198	208,832	
Drainage system	-	-	54,663	59,039	54,663	59,039	
Water and sewer system	-	-	504,033	523,358	504,033	523,358	
Totals	\$1,572,084	\$1,571,301	\$707 <i>,</i> 662	\$728,194	\$2,279,746	\$2,299,495	

Table 3 Capital Assets, net of Accumulated Depreciation (in thousands)



The City's governmental activities infrastructure investment, including accumulated depreciation, breaks down as follows (in thousands):

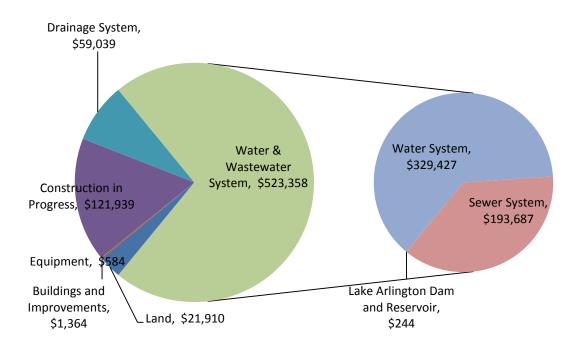
		Accumulated	
Asset	Book Value	Depreciation	Net Value
Sidewalks	\$ 65,802	\$ (63,655)	\$ 2,147
Streetlights	19,202	(10,858)	8,344
Streets	724,575	(540,783)	183,792
Bridges	32,097	(25,510)	6,587
Signal Lights	 17,032	(9,070)	7,962
	\$ 858,708	\$ (649,876)	\$ 208,832



2015 Capital Assets – Governmental Infrastructure Detail (in thousands)

The City's water and sewer enterprise infrastructure investment, including accumulated depreciation, breaks down as follows (in thousands):

		Accumulated	
Asset	Book Value	Depreciation	Net Value
Lake Arlington	\$ 2,619	\$ (2 <i>,</i> 375)	\$ 244
Water System	510,377	(180,950)	329,427
Sewer System	290,792	(97,105)	193,687
	\$ 803,788	\$ (280,430)	\$ 523,358



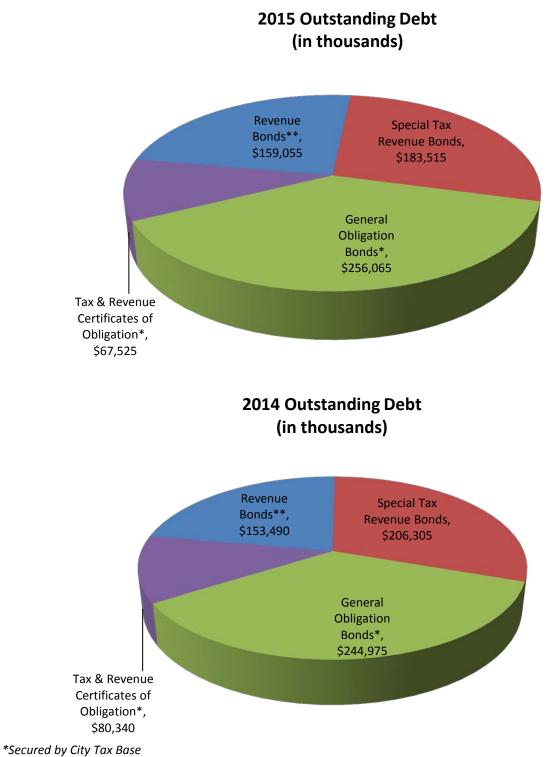
2015 Capital Assets – Enterprise Infrastructure Detail (in thousands)

Major capital asset additions during the fiscal year include the following:

- Private developer capital contributions of \$1.1M to the City's water and sewer infrastructure in connection with various residential and commercial developments
- Water and sewer system capital improvements and expansion of \$27.4M
- Storm drainage system capital improvements and expansion of \$26.5M
- Street construction projects capital outlay totaling \$26.8M
- Improvements to parks and recreation facilities of \$4.4M

Debt

At year-end, the City had \$666.1M in debt, a decrease of \$18.9M from 2014. The City refunded \$11.9M in water and wastewater system revenue bonds.



**Secured by Water and Sewer or Drainage Revenue

Table 4 Outstanding Debt (Amounts Expressed in Thousands)

	Governmental Activities			ss-type vities	Total Activities		
	2014	2014 2015		2014 2015		2015	
General obligation bonds (backed by the City)	\$ 244,975	\$ 256,065	\$-	\$-	\$ 244,975	\$ 256,065	
Combination tax and revenue certificates of obligation							
(backed by the City)	80,340	67,525	-	-	80,340	67 <i>,</i> 525	
Special tax revenue bonds	206,305	183,515	-	-	206,305	183,515	
Revenue bonds							
(backed by fee revenues)	-	-	153,490 159,055		153,490	159,055	
	\$ 531,620	\$ 507,105	\$ 153 <i>,</i> 490	\$ 159,055	\$ 685,110	\$ 666,160	

During the current fiscal year, the City issued \$68.9M in Permanent Improvement and Refunding bonds to make various capital improvements, and to pay costs related to the issuance of the bonds. In 2015, the City issued \$18.2M in Water and Sewer Revenue Bonds for the purpose of improving and expanding existing water and wastewater infrastructure. In 2015, the City issued \$11.9M in Water and Wastewater System Revenue Refunding Bonds to refund outstanding obligations and pay costs associated with the sale of the bonds. Additionally, the City issued \$.235M related to the 2008 debt issues held by the Texas Water Development Board (TWDB) as part of the TWDB Clean and Drinking Water Programs. Footnote 8 in the notes to the financial statements provides more detailed information regarding the City's long-term debt activity.

In 2015, the City's debt ratings were as follows by type and agency:

Туре	Fitch	S&P	Moodys
City GO/CO - Tax Supported	AAA	AAA	Aa1
Water & Wastewater Revenue	AAA	AAA	Aa2
Storm Water Revenue		AAA	Aa2
Cowboys Complex Special Obligations	A+	A+	A1

General bonded debt per capita decreased from \$892 in 2014 to \$871 in 2015.

The City is permitted by Article XI, Section 5, of the State of Texas Constitution to levy taxes up to \$2.50 per \$100 assessed valuation for general governmental services including the payment of principal and interest on general obligation long-term debt. The current ratio of net bonded debt to assessed value of all taxable property is 1.75%.

The City maintains a self-insurance program for bodily injury, property damage, personal injury, advertising injury, regulatory injury and worker's compensation. Claims for worker's compensation over \$500,000 per occurrence are covered by a private insurance company. Claim liabilities are actuarially determined and take into consideration claim experience, adjustment expenses, economic, and other factors which can vary considerably from year to year. Total estimated claims liability at September 30, 2015 was \$9.05M.

THE CITY'S FUNDS

The governmental funds of the City reported a combined fund balance of \$286.8M. The General Fund balance was \$58M, an increase of \$1.8M from prior year. The Debt Service fund balance increased \$.1M, ending the year with \$34.5M. The increase was a result of general obligation debt issuance and the refunding and retirement of principal on existing debt. Other changes in fund balances should be noted:

- Street Capital Projects fund spending increased in fiscal year 2015, up from \$22M to \$26.7M. The \$26.7M in capital outlay was offset by capital contributions of \$5M and a debt issuance of \$25.6M, resulting in a \$3.9M increase in fund balance.
- The City's water and sewer fund net position of \$595M increased by \$13.8M in the current year. The increase in net position is primarily due to increased operating revenues exceeding expenses by \$28M.
- The Storm Water Utility fund, created in 2009 to address the City's need to manage issues associated with storm water runoff, saw an increase of \$5.5M to net position in 2015; storm water fee revenues exceeded fund expenses by \$7.1M, increasing net position to \$91.3M at the end of the fiscal year.

GENERAL FUND BUDGET HIGHLIGHTS

During fiscal year 2015, there were no budget amendments in the General Fund.

Actual expenditures on a budgetary basis of \$212.9M were slightly less than budgeted expenditures of \$222.8M. Position vacancies resulted in significant salary and benefit savings in the fund.

Revenues on a budgetary basis were higher than the budgeted amount of \$224.2M by \$.9M. Taxes, licenses and permits, leases, rents, and concessions, and service charges were higher than expected by \$.8M, \$1.3M, \$1.7M and \$1.1M respectively. Utility franchise fees were down due to decreased electrical and gas utility revenues. In addition, decreased red light camera violations revenue resulted in lower than budgeted revenues in fines and forfeitures. Building permit and gas well fees accounted for most of the licenses and permit fees decreases.

ECONOMIC FACTORS AND FISCAL YEAR 2016

Each year, the City Council and appointed officials consider many factors when setting the fiscal year's budget, tax rates, and fees that will be charged for the business-type activities. The City of Arlington continues to see the need for services and programs outpacing economic growth. While the City has experienced some growth over the past several years, the City must constantly innovate, improve processes, and search for prudent opportunities for investment. General Fund property tax revenues increased to \$118.8M and sales taxes were strong in 2015. Nevertheless, City Council and management remain committed to prudent, conservative fiscal planning. Key budget priorities in 2016 are:

- Invest in our economy
- Enhance regional mobility
- Put technology to work
- Champion great neighborhoods
- Support quality education

The City's total General Fund revenues and transfers for 2016 are budgeted at \$223.5M, and total General Fund expenditures are expected to be \$221.9M, an net decrease of \$.9M over 2015.

The General Fund's largest single revenue source is property taxes. This revenue represents 37% of the General Fund budget. The property tax rate for 2016 is \$0.6480 per \$100 valuation, unchanged since 2004. The tax rate is broken into two pieces, operations and maintenance, \$0.4460 per \$100 valuation, to the General Fund, and interest and sinking, \$0.2020 per \$100 valuation, for debt service. The General Fund property tax revenue for 2016 is estimated to be \$83.5M, up \$4.9M (6.28%) from last year's estimate.

The City's portion of the local 8 cent sales tax rate is one and three-quarter cents. The General Fund receives one cent, one-quarter cent is dedicated to the Street Maintenance Fund, and one-half cent provides for debt service for the AT&T Stadium debt. Sales tax revenue for the General Fund for fiscal year 2016 is estimated at \$58.8M, an increase from 2015 collections.

The City's Water and Sewer Fund accounts for nearly 30% of the City's revenue. The mission of the Water Utilities Department is to provide a continuous supply of high quality drinking water and ensure safe disposal of wastewater in a responsive, cost-effective manner while continuing to improve service to citizens and planning for future needs. The largest revenue sources for the Water and Sewer Fund is water sales and wastewater treatment budgeted at \$67.8M and \$55.1M respectively for FY 2016. The City maintains a rate structure designed to ensure that each category of service is self-supporting.

Details of the City of Arlington Fiscal Year 2016 Operating Budget can be accessed on the City's website: <u>www.arlingtontx.gov</u>.

CONTACTING THE CITY'S FINANCIAL MANAGEMENT

This financial report is designed to provide our citizens, taxpayers, customers, investors, and creditors with a general overview of the City's finances and to show the City's fiscal accountability. If you have questions about this report or need additional information, contact Amy Trevino, Controller (amy.trevino@arlingtontx.gov), in the Finance Department, at the City of Arlington, 101 S. Mesquite St., Suite 800, Arlington, TX 76010. The City is also an active member of MSRB's Electronic Municipal Market Access (EMMA), which keeps the Arlington CAFR on file. Additionally, the CAFR can be found on the City's website at www.arlingtontx.gov.

CITY OF ARLINGTON, TEXAS STATEMENT OF NET POSITION AS OF SEPTEMBER 30, 2015 (AMOUNTS EXPRESSED IN THOUSANDS)

	Governmental	Primary Governmer Business-type		Component	
	Activities	Activities	Activities Total		
ASSETS	• • • • • • • • • •	· · · · · ·	• • • • • •		
Cash and cash-like investments	\$ 282,705	\$ 35,441	\$ 318,146	\$ 9,895	
Investments	-	-	-	100,732	
Land Held for Resale	7,654	-	7,654	-	
Receivables (net of allowance for uncollectibles):					
Taxes	5,670	-	5,670	-	
Sales taxes	17,323	-	17,323	-	
Trade accounts	3	10,210	10,213	-	
Franchise fees	6,754	-	6,754	-	
Unbilled trade accounts	-	7,755	7,755	-	
Loan receivable	-	1,833	1,833	-	
Special assessments	137	-	137	-	
Accrued interest	1,166	-	1,166	-	
Ballpark lease	12,367	-	12,367	-	
Settlement agreement	7,714	-	7,714	-	
Other	3,965	121	4,086	683	
Internal balances	2,807	(2,807)	-	-	
Due from other governments	5,863	-	5,863	-	
Inventory of supplies	1,493	1,230	2,723	-	
Prepaid expenses	5,894	-	5,894	25	
Net other post employment benefit asset	459	-	459	-	
Restricted assets-					
Bond contingency-					
Investments	-	14,822	14,822	-	
Capital construction-		,			
Investments	-	58,670	58,670	-	
Escrow	-	2,205	2,205	-	
Meter deposits-					
Investments	-	5,351	5,351	-	
Loan receivable	-	3,667	3,667	-	
Closure/Post-closure trust fund		- 1	- 1		
Investments	7,703	-	7,703	-	
Capital Assets-	.,		.,		
Land	226,911	21,910	248.821	-	
Buildings and improvements	1,294,861	2,833	1,297,694	563	
Water and sewer system	1,204,001	803,789	803,789	-	
Machinery and equipment	105,727	11,909	117,636	1,270	
Infrastructure	858,708	-	858,708	.,	
Drainage systems	000,700	96,435	96,435	_	
Construction in progress	95,045	121,939	216,984	_	
Accumulated depreciation	(1,009,951)		(1,340,572)	(1,385)	
Total Assets	1,940,978	866,692	2,807,670	111,783	
	1,340,970	000,092	2,007,070	111,703	
DEFERRED OUTFLOWS OF RESOURCES					
Deferred loss on debt refunding	7,241	2,147	9,388	-	
Deferred outflow-Contributions Pension	16,024	1,193	17,217	-	
Deferred outflow-Investment Earnings Pension	8,524	635	9,159	-	
Total Assets and Deferred Outflows of Resources	1,972,767	870,667	2,843,434	111,783	
	,,.		,,		

CITY OF ARLINGTON, TEXAS STATEMENT OF NET POSITION AS OF SEPTEMBER 30, 2015 (AMOUNTS EXPRESSED IN THOUSANDS)

Governmental Activities Business-type Activities Component NetWites Component Units LIABILITIES \$ 25,953 \$ 4,069 \$ 30,022 \$ 2,362 Retainage payable Activities 1,741 - 1,741 - Payable from restricted assets- Accounts payable and accrued liabilities - 2,743 - 2,743 - Retainage payable Accounts payable and accrued liabilities - 2,511 2,511 - Retainage payable Accounts payable and accrued liabilities - 2,531 5,351 - Meter deposits - 5,351 5,351 - - - Due within one year: Estimated clinars payable 4,309 - 4,309 - General colligation and certificates - 11,543 11,543 - - Obligation debt 31,985 - 31,985 - - - Capital lease obligation and certificates - 11,543 11,543 - Due in more than one year: - - - -						
LLABILITIES S 25.963 \$ 4,069 \$ 30.022 \$ 2,362 Retainage payable and accrued liabilities 1,741 - 1,741 - 2,743 - Accounts payable and accrued liabilities 2,743 - 2,743 - 2,743 - Accounts payable and accrued liabilities - 2,511 2,511 - - Accounts payable and accrued liabilities - 2,511 2,511 - - Accounts payable and accrued liabilities - 1,445 1,445 - - Accounts payable and accrued liabilities - 1,544 1,654 - - Accrued interest - 1,545 1,445 - - - Accrued payable 4,309 - 4,309 -		Governmental				
Accounts provable and accrued liabilities \$ 25,063 \$ 4,069 \$ 30,022 \$ 2,362 Retainage payable 1,741 - 1,741 - 1,741 - Payable from restricted assets- 2,743 - 2,743 - - Accound interest 2,743 - 2,743 - - Accound interest - 1,445 1,445 - - Accound interest - 1,445 1,445 - - Non-current liabilities - 5,351 5,351 - - Non-current liabilities - 5,351 5,351 - - Non-current liabilities - 1,975 - 1,975 - - Special tax revnue debt 1,975 - 1,975 - 1,975 - - - Due in more than one year: - - 1,543 - - - - - - - - - - <		Activities	Activities Total		Units	
Retainage payable 1,741 - 1,741 - Accrued interest 2,743 - 2,743 - Accounts payable and accrued liabilities - 2,511 2,511 - Accounts payable and accrued liabilities - 2,511 2,511 - Retainage payable - 1,445 1,445 - Accrued interest - 1,654 1,654 - Meter deposits - 5,351 5,351 - Due within one year: - 6 - 1,985 - 31,985 - 1,975 - 1,975 - 1,975 - 1,975 - 1,975 - 1,975 - 1,975 - 1,543 11,543 - 2,0141 4,736 - 4,736 - 4,736 - - 1,543 11,543 - - 1,543 11,543 - - - 1,641 - 1,640 - - -		¢ 05.050	¢ 4.000	¢ 00.000	¢ 0.000	
Accrued interest 2,743 - 2,743 - Payable from restricted assets: - 2,511 2,511 - Retainage payable and accrued liabilities - 1,445 1,445 - Accrued interest - 1,654 1,654 - Non-current liabilities - 5,351 5,351 - Due within one year: - 1,654 - - Estimated claims payable 4,309 - 4,309 - of obligation debt 31,985 - 1,975 - 1,975 - Accrued compensated absences 1,445 152 1,977 - Revenue bonds - 11,543 - - Due in more than one year: - - - - Estimated claims payable 4,736 - 4,736 - Or obligation debt 300,973 - 300,973 - Estimated claims payable 7,703 - 7,703 -			\$ 4,069	+,-	\$ 2,362	
Payable from restricted assets: 2,511 2,511 - Accounts payable and accrued liabilities - 2,511 1,445 - Retainage payable - 1,654 1,644 - Meter deposits - 5,351 5,351 - Non-current liabilities - 5,351 - - Due with one year: - 4,309 - 4,309 - General obligation and certificates - 1,975 - 1,975 - Special tax revenue debt 1,975 - 1,975 - 996 - Capital lease obligation 996 - 996 - - 996 - Due in more than one year: - 11,543 11,543 - - Net other post-employment - 996 - - - Net other post-employment - - - - - - - - - - - - - -		,	-	,	-	
Accounts payable and accrued liabilities - 2.511 2.511 - Retainage payable - 1.445 1.445 - Accrued interest - 1.654 1.654 - Non-current liabilities - 5.351 5.351 - Due within one year: - - 4.309 - - Estimate claims payable 4.309 - 4.309 - of obligation and certificates - 1.975 - 1.975 - Accrued compensated absences 1.445 152 1.597 - Accrued compensated absences 1.445 152 1.597 - Revenue bonds - 11.543 - - Estimated claims payable 4.736 - 996 - Due in more than one year: - - 11.543 - Estimated claims payable 4.736 - 4.736 - Net other post-employment - - 300.973 -<		2,743	-	2,743	-	
Retainage payable - 1,445 1,445 - Accrued interest - 1,654 1,654 - Meter deposits - 5,351 5,351 - Non-current liabilities - 5,351 5,351 - Due within one year: - - 4,309 - - General obligation and certificates - 1,975 - 1,975 - Special tax revenue debt 1,975 - 1,975 - - - Accrued compensated absences 1,445 152 1,597 -<			o = / /	o = / /		
Accrued interest - 1.654 1.654 1.654 - Meter deposits - 5.351 5.351 - Non-current liabilities - 5.351 5.351 - Due within one year: - 5.351 5.351 - Estimated claims payable 4.309 - 4.309 - of obligation debt 31.985 - 31.985 - Special tax revenue debt 1.975 - 1.975 - Accrued compensated absences 1.445 152 1.597 - Capital lease obligation 996 - 996 - 096 - Due in more than one year: - - - 4.736 - - Special tax revenue bords - 300.973 - 300.973 - 300.973 - Special tax revenue debt 183.074 - 183.074 - 183.074 - Landfill closure accrued liabilities 7.703 - <		-			-	
Meter deposits - 5,351 5,351 - Non-current liabilities - 5,351 5,351 - Due within one year: - - 4,309 - - General obligation and certificates - 1,975 - 1,975 - Special tax revenue debt 1,975 - 1,975 - 1,975 - Capital lease obligation and certificates - 11,543 11,543 - - Capital lease obligation 996 - 996 - - - Due in more than one year: - - 4,736 - - - Estimated claims payable 4,736 - 4,736 - - - Due in more than one year: - - 36,620 - 36,620 - - - - - - - - - - - - - - - - - - -		-		,	-	
Non-currenti labilities Due within one year: Estimated claims payable 4,309 - 4,309 - General obligation and certificates 31,985 - 31,985 - of obligation debt 1,975 - 1,975 - Accrued compensated absences 1,445 152 1,597 - Capital lease obligation 996 - 996 - Due in more than one year: - - 4,736 - 4,736 - Estimated claims payable 4,736 - 4,736 -		-			-	
Due within one year: 4,309 - 4,309 - Estimated claims payable 4,309 - 4,309 - General obligation and certificates - 31,985 - 31,985 - Special tax revenue debt 13,985 1,975 - 1,975 - Accrued compensated absences 1,445 152 1,597 - Capital lease obligation 996 - 996 - Capital lease obligation 996 - 996 - Due in more than one year: - - 4,736 - Estimated claims payable 4,736 - 4,736 - benefit obligation and certificates - 36,620 - 36,620 - of obligation debt 300,973 - 7,703 - - Accrued compensated absences 26,783 1,906 28,689 - Landfill closure accrued liabilities 7,703 - 151,096 - Revenue bonds	•	-	5,351	5,351	-	
Estimated claims payable 4,309 - 4,309 - General obligation and certificates 31,985 - 31,985 - of obligation and certificates 1,975 - 1,975 - Special tax revenue debt 1,975 - 1,975 - Accrued compensated absences 1,445 152 1,597 - Capital lease obligation 996 - 11,543 - Capital lease obligation 996 - 11,543 - Due in more than one year: - - 4,736 - Estimated claims payable 4,736 - 4,736 - Net other post-employment - 36,620 - 36,620 - General obligation and certificates - 300,973 - 300,973 - 300,973 - Accrued compensated absences 26,783 1,906 28,689 - - Revenue bonds - 151,096 151,096 - -						
General obligation and certificates 31,985 - 31,985 - of obligation debt 31,975 - 1,975 - 1,975 - Accrued compensated absences 1,445 152 1,597 - - Revenue bonds - 11,543 11,543 - - 996 - Capital lease obligation 996 - 996 - - 996 - Due in more than one year: - - 4,736 - 4,736 - Estimated claims payable 4,736 - 4,736 -	,					
of obligation debt 31,885 - 31,985 - Special tax revenue debt 1,975 - 1,975 - Accrued compensated absences 1,445 152 1,597 - Revenue bonds - 11,543 11,543 - Capital lease obligation 996 - 996 - Due in more than one year: - - - - Estimated claims payable 4,736 - 4,736 - Net other post-employment - - 36,620 - - of obligation debt 300,973 - 300,973 - 7,703 - Landfill closure accrued liabilities 7,703 - 7,703 - 7,703 - Revenue bonds - 151,096 151,096 - 188,074 - 8,864 - Accrued compensated absences 26,783 1,906 28,689 - - 151,096 151,096 - - 161,096		4,309	-	4,309	-	
Special tax revenue debt 1,975 - 1,975 - Accrued compensated absences 1,445 152 1,597 - Revenue bonds - 11,543 11,543 - Capital lease obligation 996 - 996 - Due in more than one year: - - 4,736 - 4,736 - Bestimated claims payable 4,736 - 4,736 - - - Net other post-employment - - 36,620 - - - Special tax revenue debt 300,973 - 300,973 - - 7,703 - Accrued compensated absences 26,783 1,906 28,689 - - Revenue bonds - 151,096 151,096 - - - Net pension liability 97,355 7,249 104,604 - - - - - - - - - - - - -	General obligation and certificates					
Accrued compensated absences 1,445 152 1,597 - Revenue bonds - 11,543 11,543 - Capital lease obligation 996 - 996 - Due in more than one year: - 4,736 - 4,736 - Estimated claims payable 4,736 - 4,736 - - Net other post-employment - - 36,620 - 36,620 - General obligation dot 300,973 - 300,973 - 300,973 - Landfill closure accrued liabilities 7,703 - 7,703 - - Accrued compensated absences 26,783 1,906 28,689 - - Accrued compensated absences 26,783 1,906 151,096 - - Net pension liability 97,355 7,249 104,604 - - Capital lease obligation 8,864 - 2,362 2,362 2,362 Deferred inflow-actuari	of obligation debt	31,985	-	31,985	-	
Revenue bonds - 11,543 11,543 - Capital lease obligation 996 - 996 - Due in more than one year: - 17,763 - Estimated claims payable 4,736 - 4,736 - Net other post-employment - 36,620 - 36,620 - General obligation and certificates - - 300,973 - 300,973 - Special tax revenue debt 183,074 - 183,074 - - Revenue bonds - 7,703 - - 7,703 -	Special tax revenue debt	1,975	-	1,975	-	
Capital lease obligation 996 - 996 - Due in more than one year: - - 996 - Estimated claims payable 4,736 - 4,736 - Net other post-employment - - 36,620 - 36,620 - General obligation and certificates - - 300,973 - 300,973 - Special tax revenue debt 183,074 - 183,074 - 183,074 - Landfill closure accrued liabilities 7,703 - 7,703 - - Accrued compensated absences 26,783 1,906 28,689 - - Net pension liability 97,355 7,249 104,604 - - Capital lease obligation 8,864 - 8,864 - - 8,864 - Total Liabilities 737,255 186,976 924,231 2,362 - - Deferred inflow-actuarial assumption pension 8,047 599 <td< td=""><td>Accrued compensated absences</td><td>1,445</td><td>152</td><td>1,597</td><td>-</td></td<>	Accrued compensated absences	1,445	152	1,597	-	
Due in more than one year: 4,736 4,736 4,736 - Estimated claims payable 4,736 - 4,736 - - Net other post-employment - 36,620 - 36,620 - General obligation and certificates - 300,973 - 300,973 - Special tax revenue debt 183,074 - 183,074 - 183,074 - Landfill closure accrued liabilities 7,703 - 7,703 - - Revenue bonds - 151,096 151,096 - - - Net pension liability 97,355 7,249 104,604 - - - Capital lease obligation 8,864 - 8,864 - - 2,362 - DEFERRED INFLOWS OF RESOURCES - 2,610 - 2,2374 - - - - - 12 - 335,487 2,374 - - - - - -	Revenue bonds	-	11,543	11,543	-	
Due in more than one year: 4,736 4,736 4,736 - Estimated claims payable 4,736 - 4,736 - - Net other post-employment - 36,620 - 36,620 - General obligation and certificates - 300,973 - 300,973 - Special tax revenue debt 183,074 - 183,074 - 183,074 - Landfill closure accrued liabilities 7,703 - 7,703 - - Revenue bonds - 151,096 151,096 - - - Net pension liability 97,355 7,249 104,604 - - - Capital lease obligation 8,864 - 8,864 - - 2,362 - DEFERRED INFLOWS OF RESOURCES - 2,610 - 2,2374 - - - - - 12 - 335,487 2,374 - - - - - -	Capital lease obligation	996	-	996	-	
Estimated claims payable 4,736 - 4,736 - Net other post-employment 36,620 - 36,620 - Special tax revenue dolt 300,973 - 300,973 - Special tax revenue debt 183,074 - 183,074 - Landfill closure accrued liabilities 7,703 - 7,703 - Accrued compensated absences 26,783 1,906 28,689 - Net pension liability 97,355 7,249 104,604 - Capital lease obligation 8,864 - 8,864 - Total Liabilities 737,255 186,976 924,231 2,362 DEFERRED INFLOWS OF RESOURCES - 2,610 - 2,362 DEFERRED INFLOWS OF RESOURCES - 2,610 - 2,374 Total Liabilities and Deferred Inflows of Resources 747,912 187,575 935,487 2,374 NET POSITION - - 2,610 - 2,613 - Net investment in						
Net other post-employment benefit obligation 36,620 - 36,620 - General obligation and certificates of obligation debt 300,973 - 300,973 - Special tax revenue debt 183,074 - 183,074 - Landfill closure accrued liabilities 7,703 - 7,703 - Accrued compensated absences 26,783 1,906 28,689 - Revenue bonds - 151,096 151,096 - Net pension liability 97,355 7,249 104,604 - Capital lease obligation 8,864 - 8,864 - Total Liabilities 737,255 186,976 924,231 2,362 DEFERRED INFLOWS OF RESOURCES - 2,610 12 - Deferred inflow-actuarial assumption pension 8,047 599 8,646 - Deferred inflow - lease & settlement agreements 2,610 12 - 2,610 12 Total Liabilities and Deferred Inflows of Resources 747,912 187,575 935,487 <td></td> <td>4.736</td> <td>-</td> <td>4.736</td> <td>-</td>		4.736	-	4.736	-	
benefit obligation 36,620 - 36,620 - General obligation and certificates 300,973 - 300,973 - of obligation debt 300,973 - 183,074 - Landfill closure accrued liabilities 7,703 - 7,703 - Accrued compensated absences 26,783 1,906 28,689 - Revenue bonds - 151,096 151,096 - Net pension liability 97,355 7,249 104,604 - Capital lease obligation 8,864 - 8,864 - Total Liabilities 737,255 186,976 924,231 2,362 DEFERRED INFLOWS OF RESOURCES - 2,610 - 2,374 Deferred inflow-actuarial assumption pension 8,047 599 8,646 - Deferred inflow - lease & settlement agreements 2,610 - 2,374 NET POSITION - 2,610 12 - Net investment in capital assets 1,106,327 622,780 <td></td> <td>,</td> <td></td> <td>,</td> <td></td>		,		,		
General obligation and certificates of obligation debt 300,973 - 300,973 - Special tax revenue debt 183,074 - 183,074 - Landfill closure accrued liabilities 7,703 - 7,703 - Accrued compensated absences 26,783 1,906 28,689 - Revenue bonds - 151,096 151,096 - Net pension liability 97,355 7,249 104,604 - Capital lease obligation 8,864 - 8,864 - Total Liabilities 737,255 186,976 924,231 2,362 DEFERRED INFLOWS OF RESOURCES - 2,610 - 2,610 - Deferred inflow-actuarial assumption pension 8,047 599 8,646 - Deferred inflow - lease & settlement agreements 2,610 - 2,610 12 Total Liabilities and Deferred Inflows of Resources 747,912 187,575 935,487 2,374 Net inveestment in capital assets 1,106,327		36.620	-	36.620	-	
of obligation debt 300,973 - 300,973 - Special tax revenue debt 183,074 - 183,074 - Landfill closure accrued liabilities 7,703 - 7,703 - Accrued compensated absences 26,783 1,906 28,689 - Revenue bonds - 151,096 151,096 - Net pension liability 97,355 7,249 104,604 - Capital lease obligation 8,864 - 8,864 - Total Liabilities 737,255 186,976 924,231 2,362 DEFERRED INFLOWS OF RESOURCES - 2,610 - 2 Deferred inflow-actuarial assumption pension 8,047 599 8,646 - Deferred inflow- lease & settlement agreements 2,610 - 2,610 12 Total Liabilities and Deferred Inflows of Resources 747,912 187,575 935,487 2,374 NET POSITION - - 7,623 - 7,623 - <		,		,		
Special tax revenue debt 183,074 - 183,074 - Landfill closure accrued liabilities 7,703 - 7,703 - Accrued compensated absences 26,783 1,906 28,689 - Revenue bonds - 151,096 151,096 - Net pension liability 97,355 7,249 104,604 - Capital lease obligation 8,864 - 8,864 - Total Liabilities 737,255 186,976 924,231 2,362 DEFERRED INFLOWS OF RESOURCES - 2,610 - 2,610 12 Total Liabilities and Deferred Inflows of Resources 747,912 187,575 935,487 2,374 NET POSITION - 2,610 12 2,374 Net investment in capital assets 1,106,327 622,780 1,729,107 448 Restricted for use of impact fees 7,623 - 7 7 Restricted for housing assistance - - - 7 Restricted for endowmen		300.973	-	300.973	-	
Landfill closure accrued liabilities 7,703 - 7,703 - Accrued compensated absences 26,783 1,906 28,689 - Revenue bonds - 151,096 151,096 - Net pension liability 97,355 7,249 104,604 - Capital lease obligation 8,864 - 8,864 - Total Liabilities 737,255 186,976 924,231 2,362 DEFERRED INFLOWS OF RESOURCES - 2,610 12 Deferred inflow-actuarial assumption pension 8,047 599 8,646 - Deferred inflow - lease & settlement agreements 2,610 - 2,374 Total Liabilities and Deferred Inflows of Resources 747,912 187,575 935,487 2,374 NET POSITION - - 7,623 - - 7 Restricted for debt service 34,526 14,947 49,473 - - Restricted for housing assistance - - - 7 7		,	-		-	
Accrued compensated absences 26,783 1,906 28,689 - Revenue bonds - 151,096 151,096 - Net pension liability 97,355 7,249 104,604 - Capital lease obligation 8,864 - 8,864 - Total Liabilities 737,255 186,976 924,231 2,362 DEFERRED INFLOWS OF RESOURCES - 2,610 - 2,610 12 Deferred inflow-actuarial assumption pension 8,047 599 8,646 - Deferred inflow - lease & settlement agreements 2,610 - 2,610 12 Total Liabilities and Deferred Inflows of Resources 747,912 187,575 935,487 2,374 NET POSITION -	•	,	-		-	
Revenue bonds - 151,096 151,096 - Net pension liability 97,355 7,249 104,604 - Capital lease obligation 8,864 - 8,864 - Total Liabilities 737,255 186,976 924,231 2,362 DEFERRED INFLOWS OF RESOURCES - 2,610 - 2,362 Deferred inflow-actuarial assumption pension 8,047 599 8,646 - Deferred inflow - lease & settlement agreements 2,610 - 2,610 12 Total Liabilities and Deferred Inflows of Resources 747,912 187,575 935,487 2,374 NET POSITION - 2,610 12 2,374 448 Restricted for debt service 34,526 14,947 49,473 - Restricted for use of impact fees 7,623 - 7,623 - Restricted for housing assistance - - - 7 Restricted for endowments - - - 7 Unrestricted 76,379 45,365 121,744 4,212			1 906	,	_	
Net pension liability Capital lease obligation 97,355 7,249 104,604 - Total Liabilities 8,864 - 8,864 - - 8,864 - - - 8,864 - - - 8,864 - - 2,362 - - - - 2,362 -		20,700	,	,	_	
Capital lease obligation8,864-8,864-Total Liabilities737,255186,976924,2312,362DEFERRED INFLOWS OF RESOURCESDeferred inflow-actuarial assumption pension8,0475998,646Deferred inflow - lease & settlement agreements2,610-2,61012Total Liabilities and Deferred Inflows of Resources747,912187,575935,4872,374NET POSITIONNet investment in capital assets1,106,327622,7801,729,107448Restricted for debt service34,52614,94749,473-Restricted for use of impact fees7,623-7,623-Restricted for endowments7Restricted for endowments7Unrestricted76,37945,365121,7444,212		07 355	,		_	
Total Liabilities 737,255 186,976 924,231 2,362 DEFERRED INFLOWS OF RESOURCES Deferred inflow-actuarial assumption pension 8,047 599 8,646 - Deferred inflow - lease & settlement agreements 2,610 - 2,610 12 Total Liabilities and Deferred Inflows of Resources 747,912 187,575 935,487 2,374 NET POSITION Restricted for debt service 34,526 14,947 49,473 - Restricted for use of impact fees 7,623 - 7,623 - 7 Restricted for endowments - - - 7 7 Unrestricted 76,379 45,365 121,744 4,212			7,243	,	-	
DEFERRED INFLOWS OF RESOURCES Deferred inflow-actuarial assumption pension Deferred inflow - lease & settlement agreements Total Liabilities and Deferred Inflows of Resources8,0475998,646-Total Liabilities and Deferred Inflows of Resources2,610-2,61012NET POSITION Net investment in capital assets1,106,327622,7801,729,107448Restricted for debt service34,52614,94749,473-Restricted for use of impact fees7,623-7,623-Restricted for endowments7Restricted for endowments104,742104,742Unrestricted76,37945,365121,7444,212			186.076		2 362	
Deferred inflow-actuarial assumption pension 8,047 599 8,646 - Deferred inflow - lease & settlement agreements 2,610 - 2,610 12 Total Liabilities and Deferred Inflows of Resources 747,912 187,575 935,487 2,374 NET POSITION Restricted for debt service 34,526 14,947 49,473 - Restricted for use of impact fees 7,623 - 7,623 - 7 Restricted for endowments - - - 7 7 Restricted for endowments - - - 7 2,374		131,233	100,970	924,231	2,302	
Deferred inflow-actuarial assumption pension 8,047 599 8,646 - Deferred inflow - lease & settlement agreements 2,610 - 2,610 12 Total Liabilities and Deferred Inflows of Resources 747,912 187,575 935,487 2,374 NET POSITION Restricted for debt service 34,526 14,947 49,473 - Restricted for use of impact fees 7,623 - 7,623 - 7 Restricted for endowments - - - 7 7 Unrestricted 76,379 45,365 121,744 4,212						
Deferred inflow - lease & settlement agreements 2,610 - 2,610 12 Total Liabilities and Deferred Inflows of Resources 747,912 187,575 935,487 2,374 NET POSITION Restricted for debt service 34,526 14,947 49,473 - Restricted for use of impact fees 7,623 - 7,623 - 7 Restricted for endowments - - - 7 7 Unrestricted 76,379 45,365 121,744 4,212		0.047	500	0.646		
Total Liabilities and Deferred Inflows of Resources 747,912 187,575 935,487 2,374 NET POSITION		,	299	,	-	
NET POSITION Net investment in capital assets 1,106,327 622,780 1,729,107 448 Restricted for debt service 34,526 14,947 49,473 - Restricted for use of impact fees 7,623 - 7,623 - Restricted for housing assistance - - 7 7 Restricted for endowments - - - 7 Unrestricted 76,379 45,365 121,744 4,212			407.575			
Net investment in capital assets 1,106,327 622,780 1,729,107 448 Restricted for debt service 34,526 14,947 49,473 - Restricted for use of impact fees 7,623 - 7,623 - Restricted for housing assistance - - 7 7 Restricted for endowments - - - 7 Unrestricted 76,379 45,365 121,744 4,212	Total Liabilities and Deterred inflows of Resources	747,912	187,575	935,487	2,374	
Net investment in capital assets 1,106,327 622,780 1,729,107 448 Restricted for debt service 34,526 14,947 49,473 - Restricted for use of impact fees 7,623 - 7,623 - Restricted for housing assistance - - 7 7 Restricted for endowments - - - 7 Unrestricted 76,379 45,365 121,744 4,212	NET BOSITION					
Restricted for debt service 34,526 14,947 49,473 - Restricted for use of impact fees 7,623 - 7,623 - Restricted for housing assistance - - 7 7 Restricted for endowments - - 7 104,742 Unrestricted 76,379 45,365 121,744 4,212		4 400 007	000 700	4 700 407	440	
Restricted for use of impact fees 7,623 - 7,623 - Restricted for housing assistance - - - 7 Restricted for endowments - - - 7 Unrestricted 76,379 45,365 121,744 4,212	•		'		448	
Restricted for housing assistance7Restricted for endowments104,742Unrestricted76,37945,365121,7444,212			14,947	,	-	
Restricted for endowments - - 104,742 Unrestricted 76,379 45,365 121,744 4,212		7,623	-	7,623	-	
Unrestricted 76,379 45,365 121,744 4,212		-	-	-		
		-	-	-	,	
Iotal Net Position \$ 1,224,855 \$ 683,092 \$ 1,907,947 \$ 109,409						
	Iotal Net Position	\$ 1,224,855	\$ 683,092	\$ 1,907,947	\$ 109,409	



CITY OF ARLINGTON, TEXAS STATEMENT OF ACTIVITIES FOR THE YEAR ENDED SEPTEMBER 30, 2015 (AMOUNTS EXPRESSED IN THOUSANDS)

		Program Revenues						
Functions/Programs	Expenses		O arges for Gr		Operating Grants and Contributions		Capital Grants and Contributions	
Primary Government:								
Governmental Activities:								
General government	\$ 69,680	\$	25,617	\$	520	\$	5,744	
Public safety	142,489		17,957		5,489		-	
Public works	64,549		1,585		183		4,685	
Public health	2,849		3,508		148		-	
Parks and recreation	33,410		10,356		-		50	
Public welfare	10,019		220		6,360		-	
Convention and event services	8,387		2,852		-		-	
Interest and fiscal charges	22,299		-		-		-	
Total Governmental Activities	353,682		62,095		12,700		10,479	
Business-Type Activities:								
Water and sewer	97,118		123,870		-		1,148	
Storm water utility	5,040		12,160		-		-	
Total Business-Type Activities	102,158		136,030		-		1,148	
Total Primary Government	\$ 455,840	\$	198,125	\$	12,700	\$	11,627	
Component Units:								
Arlington Housing Authority	\$ 26,906	\$	-	\$	26,820	\$	-	
Arlington Convention and Visitors Bureau	5,356	Ŷ	5,354	Ŷ		÷	-	
Arlington Tomorrow Foundation	7,290				-		-	
Arlington Housing Finance Corporation	8		-		4		-	
Arlington Industrial Development Corporation	3		-		-		_	
Arlington Convention Center Development Corp	4,565		_		_		4,565	
Arlington Economic Development Corp	-,000		_		_		-,000	
Total Component Units	\$ 44,128	\$	5,354	\$	26,824	\$	4,565	

General Revenues: Property taxes Sales taxes Criminal justice tax State liquor tax Bingo tax TIF/TIRZ Occupancy tax Franchise fees based on gross receipts Interest Net increase (decrease) in fair value of investments Other Transfers Total general revenues and transfers Change in net position Net position - beginning (as restated)* Net position - ending

The notes to the financial statements are an integral part of this statement.

* Footnote I.Q. provides additional information regarding restatement of net position.

Primary Government							
Go	overnmental Business-type				Component		
	Activities		tivities		Total		Units
					· •tu		
\$	(37,799)	\$	_	\$	(37,799)	\$	_
Ψ	(119,043)	Ψ	_	Ψ	(119,043)	Ψ	_
	(58,096)		_		(58,096)		_
	(30,030) 807		_		(30,030) 807		_
	(23,004)		_		(23,004)		_
	(3,439)		_		(3,439)		_
	(5,535)		_		(5,535)		_
	(22,299)		-		(22,299)		-
	(268,408)				(268,408)		
	(200,400)				(200,400)		
	-		27,900		27,900		-
	-		7,120		7,120		-
	-		35,020		35,020		-
\$	(268,408)	\$	35,020	\$	(233,388)	\$	-
			<u>, </u>		<u> </u>		
\$	-	\$	-	\$	-	\$	(86)
	-		-		-		(2)
	-		-		-		(7,290)
	-		-		-		(4)
	-		-		-		(3)
	-		-		-		-
	-		-		-		-
\$	-	\$	-	\$	-	\$	(7,385)
	118,785		-		118,785		2,610
	97,895		-		97,895		-
	421		-		421		-
	1,817		-		1,817		-
	85		-		85		-
	6,470		-		6,470		-
	10,100		-		10,100		-
	26,477		-		26,477		-
	3,330		465		3,795		-
	(294)		99		(195)		(5,124)
	5,156		-		5,156		599
	16,535		(16,535)		-		-
	286,777		(15,971)		270,806		(1,915)
	18,369		19,049		37,418		(9,300)
	1,206,486		664,043		1,870,529		118,709
\$	1,224,855	\$	683,092	\$	1,907,947	\$	109,409

Net (Expense) Revenue and Changes in Net Position

CITY OF ARLINGTON, TEXAS BALANCE SHEET GOVERNMENTAL FUNDS AS OF SEPTEMBER 30, 2015 (AMOUNTS EXPRESSED IN THOUSANDS)

	General	Debt Service	Street Capital Projects	Other Nonmajor Funds	Total Governmental Funds
ASSETS	\$ 49,134	¢ 00.577	¢ 60.740	\$ 122,110	\$ 268,561
Cash and cash-like investments Land held for resale	\$ 49,134	\$ 28,577	\$ 68,740	\$ 122,110 7,654	\$ 268,561 7,654
Closure/Post-closure restricted cash	7,703			7,034	7,034
Receivables (net of allowance for uncollectibles)	7,700				1,100
Taxes	3,000	642	-	2,028	5,670
Sales taxes	9,899	4,949	-	2,475	17,323
Franchise fees	6,754	-	-	-	6,754
Special assessments	-	-	137	-	137
Accrued interest	808	358	-	-	1,166
Lease and settlement agreements	20,081	-	-	-	20,081
Other	3,156	-	-	731	3,887
Due from other funds	4,537	-	-	-	4,537
Due from other governments	-	-	-	5,863	5,863
Inventory of supplies, at cost	1,207	-	-	240	1,447
Prepaid Expenditures	71	-	-	5,740	5,811
Total Assets	\$ 106,350	\$ 34,526	\$ 68,877	\$ 146,841	\$ 356,594
LIABILITIES, DEFERRED INFLOWS OF RESOURCES AND FUND BALANCES Liabilities: Accounts payable and accrued liabilities Retainage payable	\$ 11,654 3	\$ - -	\$ 2,397 1,219	\$	\$
Due to other funds	-	-	-	4,537	4,537
Closure/Post-closure trust fund	7,703	-	-	-	7,703
Total Liabilities	19,360	-	3,616	16,462	39,438
Deferred inflows of resources: Taxes Landfill lease Gas lease Lease and settlement agreements Unearned Total Deferred Inflows of Resources	2,650 4,344 - 20,081 1,892 28,967	- - - - - -	- - - - - - - - - - - - - - - - - - -	141 	2,650 4,344 141 20,081 3,100 30,316
Fund Balances:					
Nonspendable:					
Inventory	1,207	-	-	240	1,447
Prepaids	71	-	-	5,740	5,811
Restricted for:		04 500			04 500
Debt service Capital projects	-	34,526	-	42.075	34,526
Special revenue	-	-	65,124	43,975 25,573	109,099 25,573
Committed to:				20,010	20,070
Utility rate case	500	-	-	-	500
Capital projects	-	-	-	27,516	27,516
Special revenue	-	-	-	25,534	25,534
Assigned to:					
Encumbrances	5,598	-	-	-	5,598
Working capital	18,162	-	-	-	18,162
Subsequent years' expenditures	6,538	-	-	-	6,538
Compensated absences	1,443	-	-	-	1,443
Other post employment benefits	1,718	-	-	-	1,718
Future initiatives	17,151	-	-	-	17,151
Dispatch	916	-	-	-	916
Information technology	119	-	-	-	119
Business continuity	4,062	-	-	-	4,062
Park performance	-	-	-	489	489
Court security Unassigned	- 538	-	-	100	100 538
Total Fund Balances	58,023	34,526	65,124	129,167	286,840
Total Liabilities, Deferred Inflows of Resources	00,020	07,020	00,124	120,107	200,070
and Fund Balances	\$ 106,350	\$ 34,526	\$ 68,877	\$ 146,841	\$ 356,594

CITY OF ARLINGTON, TEXAS RECONCILIATION OF THE STATEMENT OF NET POSITION OF GOVERNMENTAL FUNDS TO THE BALANCE SHEET AS OF SEPTEMBER 30, 2015 (AMOUNTS EXPRESSED IN THOUSANDS)

Total fund balance per balance sheet		:	\$ 286,840
Amounts reported for governmental activities in the statement of net position are different because:			
Capital assets used in governmental activities are not financial retrieved in the funds (excluding \$13,125 reconservice funds).			1,558,176
Other long-term assets are not available to pay for current-perio and, therefore, are deferred in the funds.	d expenditures		
	Fund Deferred Inflows	Net Position Deferred Inflows	
Taxes Landfill Gas lease Grant revenue Ballpark lease Settlement Unearned	\$ 2,650 4,344 141 505 12,367 7,714 2,595	\$ - 4,344 141 (1,875) - -	
	30,316	2,610	27,706
Internal service funds are used by management to charge the co general services, APFA, technology services, workers' compens health to individual funds. The assets and liabilities of the intern	ation and group al service funds are		00.000
included in governmental activities in the statement of net position Long-term liabilities, including bonds payable, arbitrage and com absences, are not due and payable in the current period and the reported in the funds (excluding \$8,810 recorded in the internal st	npensated prefore, are not		20,980
Bonds payable Premium general obligation debt Discount on bonds Deferred outflow of resources (refunding) Accrued interest payable Compensated absences Net other post-employment benefit obligation Net other post-employment asset		\$(507,105) (13,165) 2,263 7,241 (2,743) (28,186) (36,620) 459	
TMRS: Net pension liability Deferred inflow-actuarial gain Deferred outflow-investment loss Deferred outflow-contributions 1/1-9/30/15 Estimated claims Capital Leases	\$ (97,355) (8,047) 8,524 16,024	(80,854) (277) (9,860)	(668,847)
Net position of governmental activities			\$ 1,224,855

CITY OF ARLINGTON, TEXAS STATEMENT OF REVENUES, EXPENDITURES, AND CHANGES IN FUND BALANCES GOVERNMENTAL FUNDS FOR THE YEAR ENDED SEPTEMBER 30, 2015 (AMOUNTS EXPRESSED IN THOUSANDS)

	General	Debt Service	Streets Capital Projects	Other Nonmajor Funds	Total Governmental Funds
REVENUES	• 400 7 00	• -• •• -	•	• • • • • •	• ••= •••
Taxes	\$ 136,722	\$ 70,805	\$ -	\$ 28,459	\$ 235,986
Licenses and permits	7,448	-	-	-	7,448
Utility franchise fees	26,477	-	-	-	26,477
Fines and forfeitures	13,847	-	-	-	13,847
Leases, rents and concessions	7,703	2,500	-	-	10,203
Service charges	5,359	-	-	14,957	20,316
Interest revenue	1,754	845	249	474	3,322
Net increase (decrease) in fair value of investments	71	(596)	88	136	(301)
Contributions	1,621	-	4,619	50	6,290
Intergovernmental revenues	520	-	-	12,180	12,700
Gas lease royalty	-	-	-	9,984	9,984
Gas lease other	-	-	-	303	303
Other	59	153	41	8,316	8,569
Total Revenues	201,581	73,707	4,997	74,859	355,144
EXPENDITURES					
Current-					
General government	37,242	-	-	4,682	41,924
Public safety	135,739	-	-	5,811	141,550
Public works	18,672	-	-	27,051	45,723
Public health	2,162	-	-	600	2.762
Public welfare	-	-	-	8,497	8,497
Parks and recreation	14,983	-	-	11,263	26,246
Convention and event services	-	-	-	8,037	8,037
Capital outlay	-	-	26,779	16,495	43,274
Debt service-			20,110	,	,
Principal retirement	-	54,815	_	-	54,815
Redemption premium	_	13	_	-	13
Interest and fiscal charges	_	23,624	_	-	23,624
Total Expenditures	208.798	78,452	26.779	82.436	396,465
Excess (deficiency) of revenues	200,730	70,452	20,113	02,430	330,403
over (under) expenditures	(7,217)	(4,745)	(21,782)	(7,577)	(41,321)
	(; ,= : : /	(1,1.10)	((1,011)	(,)
OTHER FINANCING SOURCES (USES) Issuance of bonds	_	_	24,748	7,256	32,004
Issuance of refunding bonds		36,845	24,740	7,200	36,845
Issuance of certificates of obligation	-	30,045	-	-	50,045
Amount used to fund escrow account	-	(40,435)	-	-	(40,425)
	-	· · · /	-	-	(40,435)
Bond premium	-	3,306	898	264	4,468
Transfers in	19,639	5,171	-	18,431	43,241
Transfers out	(10,590)			(17,860)	(28,450)
Total Other Financing Sources and Uses	9,049	4,887	25,646	8,091	47,673
Net Change in Fund Balances	1,832	142	3,864	514	6,352
Fund Balances, October 1,	56,191	34,384	61,260	128,653	280,488
Fund Balances, September 30	\$ 58,023	\$ 34,526	\$ 65,124	\$ 129,167	\$ 286,840

CITY OF ARLINGTON, TEXAS RECONCILIATION OF THE STATEMENT OF REVENUES, EXPENDITURES, AND CHANGES IN FUND BALANCES OF GOVERNMENTAL FUNDS TO THE STATEMENT OF ACTIVITIES FOR THE YEAR ENDED SEPTEMBER 30, 2015 (AMOUNTS EXPRESSED IN THOUSANDS)

Net change in fund balance - total governmental funds	\$	6,35	52
Amounts reported for governmental activities in the statement of activities are different because:			
Governmental funds report capital outlays as expenditures. However, in the statement of activities, the cost of those assets is capitalized and allocated over their estimated useful lives and reported as depreciation expense. This is the amount of capital assets recorded in the current period.		41,36	62
Depreciation on capital assets is reported in the statement of activities but does not require the use of current financial resources. Therefore, depreciation is not reported as expenditures in the governmental funds.		(52,45	59)
Revenues in the statement of activities that do not provide current financial recources are not reported as revenues in the funds.		25	58
The issuance of long-term debt (e.g., bonds, leases) provides current financial resources to governmental funds, while repayment of the principal of long-term debt consumes the current financial resources of governmental funds. Neither transaction, however, has any effect on net position. Also, governmental funds report the effect of issuance costs, premiums, discounts, and similar items when debt is first issued, whereas these amounts are deferred and amortized in the statement of activities. This amount is the net effect of these differences in the treatment of long-term debt and related items.			
Interest on bond payoff(1,322Repayment of general obligation debt95,250Proceeds from issuance of bonds(68,850Amortization of deferred loss on bond refunding(648Amortization of bond premium(1,159Repayment of capital lease954)))	24,22	25
Some expenses reported in the statement of activities do not require the use of current financial resources and, therefore, are not reported as expenditures in governmental funds.			
Compensated absences(711Accrued interest expense228Post-employment benefit obligation expense(3,039TMRS net pension liability4,015Estimated salary expense(277)		
Internal service funds are used by management to charge the costs of fleet management and management information systems, property liability loss, health claims and offices services to individual funds. The net expenses of certain activities of internal service funds is reported		21	6
within governmental activities.		(1,58	35)
Change in net position of governmental activities	\$	5 18,36	39

CITY OF ARLINGTON, TEXAS STATEMENT OF NET POSITION PROPRIETARY FUNDS SEPTEMBER 30, 2015 (AMOUNTS EXPRESSED IN THOUSANDS)

	Activities		
	Enterprise Funds		Covernmentel
Water and Sewer	Storm Water Utility	Total	Governmental Activities- Internal Service Funds
ASSETS			
Current Assets: Cash and cash-like investments \$ 19,053	\$ 16,388	\$ 35,441	\$ 14,144
Receivables (net of allowances for uncollectibles):	\$ 16,388	φ 35,441	φ 14,144
Trade accounts 9,195	1,015	10,210	3
Unbilled trade accounts 7,228	527	7,755	5
Loan receivable 1,833	521	1,833	_
Other 121		121	78
Prepaid Expenditures -	_	121	83
Inventory of supplies, at cost 1,230	-	1,230	46
Subtotal 38,660	17,930	56,590	14,354
Restricted Assets:	17,000	00,000	14,004
Bond contingency-cash and cash-like investments 11,600	726	12,326	-
Capital construction-cash and cash-like investments 29,529		29,529	-
Total Current Assets 79,789	18,656	98,445	14,354
Non-Current Assets:			
Restricted Assets:			
Bond contingency-			
Investments 2,496	-	2,496	-
Capital construction-			
Investments 29,141	-	29,141	-
Escrow 2,205	-	2,205	-
Meter deposit investments 5,351	-	5,351	-
Loan receivable 3,667	-	3,667	-
Capital Assets:			
Land 7,486	14,424	21,910	-
Buildings and improvements 2,833	-	2,833	467
Water and sewer system 803,789	-	803,789	-
Machinery and equipment 11,886	23	11,909	42,063
Drainage system -	96,435	96,435	-
Construction-in-progress 99,803	22,136	121,939	-
Accumulated depreciation (293,220)	(37,401)	(330,621)	(29,405)
Total Capital Assets Net of Accumulated			
Depreciation 632,577	95,617	728,194	13,125
Total Noncurrent Assets 675,437	95,617	771,054	13,125
Total Assets 755,226	114,273	869,499	27,479
Deferred Outflows of Resources:			
		0 1 47	
Deferred loss on debt refunding2,147Deferred outflow - contributions GASB 681,193	-	2,147 1,193	-
Deferred outflow - contributions GASB 66 635	-	635	-
<u> </u>		035	
Total Assets and Deferred Outflows of	• • • • • • • • • • •	• • • • • • •	• • • • • • •
Resources \$ 759,201	\$ 114,273	\$ 873,474	\$ 27,479

The notes to the financial statements are an integral part of this statement.

(continued)

CITY OF ARLINGTON, TEXAS STATEMENT OF NET POSITION **PROPRIETARY FUNDS SEPTEMBER 30, 2015** (AMOUNTS EXPRESSED IN THOUSANDS)

(AMOUNTS EXPRESSED IN THOUSANDS)	Business-type Activities Enterprise Funds					- Governmental Activities-		
		ater and Sewer		rm Water Utility		Total	lr S	nternal Service Funds
LIABILITIES Current Liabilities:								
Accounts payable and accrued liabilities	\$	3,321	\$	748	\$	4,069	\$	496
Accrued compensated absences	÷	141	Ŧ	11	Ŧ	152	Ŷ	-
Revenue bonds payable from unrestricted assets		7,725		1,280		9,005		-
Current Liabilities Payable From								
Restricted Assets:								
Accounts payable and accrued liabilities		2,511		-		2,511		-
Retainage payable		1,025		420		1,445		-
Accrued interest		1,354		300		1,654		-
Estimated claims payable		-		-		-		4,032
Revenue bonds payable		2,538		-		2,538		-
Meter deposits		5,351	·			5,351		-
Total Current Liabilities		23,966		2,759		26,725		4,528
Noncurrent Liabilities:								
Estimated claims payable		-		-		-		4,736
Compensated absences		1,660		246		1,906		42
Revenue bonds payable from unrestricted assets		131,148		19,948		151,096		-
Net pension liability		7,249		-		7,249		-
Total Noncurrent Liabilities		140,057		20,194		160,251		4,778
Total Liabilities		164,023		22,953		186,976		9,306
Deferred Inflows of Resources:								
Deferred inflow - actuarial assumption GASB 68		599				599		-
Total Liabilities and Deferred Inflows of								
Resources		164,622		22,953		187,575		9,306
NET POSITION								
Net investment in capital assets		548,811		73,969		622,780		13,125
Restricted for debt service		14,947		-		14,947		-
Unrestricted		30,821		17,351		48,172		5,048
Total Net Position	\$	594,579	\$	91,320	\$	685,899	\$	18,173

Adjustment to reflect the consolidation of internal service fund activities related to enterprise funds

Net position of business-type activities

The notes to the financial statements are an integral part of this statement.

(2,807)

683,092

\$

CITY OF ARLINGTON, TEXAS STATEMENT OF REVENUES, EXPENSES, AND CHANGES IN FUND NET POSITION PROPRIETARY FUNDS FOR THE YEAR ENDED SEPTEMBER 30, 2015 (AMOUNTS EXPRESSED IN THOUSANDS)

	Business-type Activities Enterprise Funds							
		ater and Sewer	Sto	orm Water Utility		Total	Ac	ernmental ctivities- nternal rice Funds
Operating Revenues:								
Water sales	\$	64,606	\$	-	\$	64,606	\$	-
Sewer service		53,874		-		53,874		-
Storm water fee - commercial		-		5,589		5,589		-
Storm water fee - residential		-		6,571		6,571		-
Service charges		-		-		-		35,772
Sundry		5,390		-		5,390		-
Total Operating Revenues		123,870		12,160		136,030		35,772
Operating Expenses:								
Purchase of water		22,335		-		22,335		-
Purchase of sewage treatment		29,373		-		29,373		-
Salaries and wages		12,861		1,685		14,546		447
Employees' retirement		1,537		247		1,784		63
Supplies		1,860		55		1,915		3,055
Maintenance and repairs		4,798		454		5,252		141
Utilities		2,956		16		2,972		91
Claims (net of adjustments)		-		-		-		27,559
Legal and professional		74		-		74		803
Depreciation		15,715		1,930		17,645		3,714
Miscellaneous services		4,139		653		4,792		4,251
Total Operating Expenses		95,648		5,040		100,688		40,124
Operating Income (Loss)		28,222		7,120		35,342		(4,352)
Nonoperating Revenues (Expenses):								
Interest revenue		323		142		465		31
Net increase in the fair								
value of investments		90		9		99		7
Gain on sale of assets		-		-		-		656
Interest expense and fiscal charges		(1,142)		-		(1,142)		-
Total Nonoperating Revenues								
(Expenses)		(729)		151		(578)		694
Income (loss) before transfers								
and contributions		27,493		7,271		34,764		(3,658)
Contributions in aid of construction		1,148		-		1,148		-
Transfers in		-		-		-		1,744
Transfers out		(14,732)		(1,803)		(16,535)		-
Change in Net Position		13,909		5,468		19,377		(1,914)
Total Net Position, October 1 (as restated)*		580,670		85,852		666,522		20,087
Total Net Position, September 30	\$	594,579	\$	91,320	\$	685,899	\$	18,173
Net change in net position - total proprietary funds Adjustment to reflect the consolidation of interr		се			\$	19,377		
fund activities related to enterprise funds						(328)		
Change in net position of business-type activities					\$	19,049		

The notes to the financial statements are an integral part of this statement.

* Footnote I.Q. provides additional information regarding restatement of net position.

CITY OF ARLINGTON, TEXAS STATEMENT OF CASH FLOWS PROPRIETARY FUNDS FOR THE YEAR ENDED SEPTEMBER 30, 2015 (AMOUNTS EXPRESSED IN THOUSANDS)

		Bu		type Activiti orise Funds	ies-			
		Water and Sewer		rm Water Utility		Total	Ac	ernmental ctivities- nternal rice Funds
CASH FLOWS FROM OPERATING ACTIVITIES:								
Cash received from customers	\$	116,722	\$	11,981	\$	128,703	\$	35,714
Cash payments to suppliers Cash payments to employees		(67,163) (14,599)		(1,126) (1,901)		(68,289) (16,500)		(35,445) (504)
Net Cash Provided By (Used For) Operating Activities		34,960		8,954		43,914		(235)
CASH FLOWS FROM NONCAPITAL FINANCING ACTIVITIES:								
Transfers in		-		-		-		1.744
Transfers out		(14,732)		(1,803)		(16,535)		-
Net Cash Provided By (Used For) Noncapital Financing Activities		(14,732)		(1,803)		(16,535)		1,744
CASH FLOWS FROM CAPITAL AND RELATED FINANCING ACTIVITIES:								
Acquisition and construction of capital assets		(27,384)		(5,964)		(33,348)		(3,243)
Increase/Decrease in escrow balance		1,968		-		1,968		-
Proceeds from sales of capital assets		-		-		-		685
Proceeds from issuance of long-term debt Repayment of long-term debt		32,177 (23,540)		- (1,280)		32,177 (24,820)		-
Interest payment long-term debt		(23,540) (5,583)		(1,280)		(24,820) (6,677)		-
Net Cash Used For Capital And Related Financing Activities		(22,362)		(8,338)		(30,700)		(2,558)
CASH FLOWS FROM INVESTING ACTIVITIES:								
Proceeds from interest earnings		339		142		481		31
Net decrease in the fair value of investments		90		9		99		7
Purchase of investments		(94,777)		-		(94,777)		-
Maturities/sales of investments		81,405		-		81,405		-
Net Cash Provided By (Used For) Investing Activities		(12,943)		151		(12,792)		38
Net Decrease In Cash And Cash Equivalents		(15,077)		(1,036)		(16,113)		(1,011)
Cash and cash-like investments, October 1	_	75,259	_	17,424	_	92,683	-	15,155
Cash and cash-like investments, September 30	\$	60,182	\$	16,388	\$	76,570	\$	14,144
Reconciliation of operating income to net cash provided								
by operating activities:	•		•		•		•	(
Operating income (loss)	\$	28,222	\$	7,120	\$	35,342	\$	(4,352)
Adjustments to reconcile operating income (loss) to net cash provided by operating activities:								
Depreciation		15,715		1,930		17,645		3,714
Amortization of bond premium		530		94		624		-
Amortization of deferred loss on bond refunding		(227)		-		(227)		-
Provision for bad debts		203		7		210		-
(Increase) decrease in- Receivables		(7,519)		(179)		(7,698)		(58)
Inventory of supplies		(7,519) (587)		(179)		(7,696) (587)		(56)
Prepaid expenses		(307)		-		(007)		5
Increase (decrease) in-								
Accounts payable and accrued liabilities		(1,158)		22		(1,136)		(34)
Net pension liability		(300)		-		(300)		-
Estimated claims payable Retainage payable		- (85)		- (71)		- (156)		479
Meter deposits		(85) 140		(71)		(156)		-
Accrued compensated absences		26		31		57		4
Total adjustments		6,738		1,834		8,572		4,117
Net Cash Provided By Operating Activities	\$	34,960	\$	8,954	\$	43,914	\$	(235)
Noncash investing, capital, and financing activities:								
Contributions of capital assets from developers		1,148		-		1,148		-

CITY OF ARLINGTON, TEXAS STATEMENT OF FIDUCIARY NET POSITION FIDUCIARY FUNDS SEPTEMBER 30, 2015 (AMOUNTS EXPRESSED IN THOUSANDS)

	Pension Trust Funds			gency Funds
ASSETS				
Cash and cash-like investments Investments	\$	51	\$	7,377
Investment retired city mgr 401(k) plan		86		-
Money market fund		39,599		-
Corporate bonds		2,382		-
Fixed income mutual bond funds		14,114		-
Common stock mutual bond funds		72,875		-
Balanced mutual funds		25,252		-
Participant borrowing		5,340		-
Self directed brokerage accounts		4,452		-
Total Investments Total Assets	\$	<u>164,100</u> 164,151	\$	- 7,377
	φ	104,131	Φ	7,377
LIABILITIES				
Accounts payable and accrued liabilities	\$	-	\$	7,377
Retired city mgr 401(k) plan payable		86	\$	-
Total Liabilities	\$	86	\$	7,377
NET POSITION				
Held in trust for pension benefits	\$	164,014		
Assigned pension trust		51		
Total Net Position	\$	164,065		

CITY OF ARLINGTON, TEXAS STATEMENT OF CHANGES IN FIDUCIARY NET POSITION FIDUCIARY FUNDS FOR THE YEAR ENDED SEPTEMBER 30, 2015 (AMOUNTS EXPRESSED IN THOUSANDS)

	ension Trust ⁻ unds
ADDITIONS	
Employer contributions	\$ 2,846
Employee contributions	6,709
Net appreciation in fair value of investments	3,651
Other additions	26
Total Additions	13,232
DEDUCTIONS Benefits Plan administration Other deductions Total Deductions	 13,680 198 <u>58</u> 13,936
Increase in Net Position Net Position, October 1	(704) 164,769
Net Position, September 30	\$ 164,065



CITY OF ARLINGTON, TEXAS

NOTES TO BASIC FINANCIAL STATEMENTS

SEPTEMBER 30, 2015

I. SUMMARY OF SIGNIFICANT ACCOUNTING POLICIES:

The City of Arlington, Texas (the "City") was incorporated April 19, 1884 and the city charter was adopted January 17, 1920, under the provisions of the Home Rule Amendment to the State Constitution. The City operates under a Council Manager form of government and provides the following services to the citizens of the City: public safety (police and fire), public works, public welfare, parks and recreation, public health, water and sewer utilities, and general administrative services.

The accompanying financial statements of the City include all funds and component units. The financial statements of the City have been prepared to conform to generally accepted accounting principles (GAAP) as applicable to state and local governments. The Governmental Accounting Standards Board (GASB) is the accepted standard-setting body for establishing governmental accounting and financial reporting principles. The more significant accounting and reporting policies and practices used by the City are described below.

A. <u>Financial Statement Presentation</u>

The basic financial statements are prepared in conformity with GAAP which requires the government-wide financial statements to be prepared using the accrual basis of accounting and the economic resources measurement focus. Government-wide financial statements do not provide information by fund, but distinguish between the City's governmental activities, business-type activities and activities of its discretely presented component units on the statement of net position and statement of activities. Significantly, the City's statement of net position includes both non-current assets and non-current liabilities of the City. In addition, the government-wide statement of activities reflects depreciation expenses on the City's capital assets, including infrastructure.

In addition to the government-wide financial statements, the City has prepared fund financial statements, which continue to use the modified accrual basis of accounting and the current financial resources measurement focus for governmental funds. Accordingly, the accounting and financial reporting of the City's governmental funds is similar to that previously presented in the City's financial statements, although the format of financial statements has been modified by GASB Statement No. 34. The accrual basis of accounting and the economic resources measurement focus is utilized by proprietary fund types and the pension trust fund. Under this method, revenues are recorded when earned and expenses are recorded at the time liabilities are incurred.

GAAP also requires supplementary information presented as Management's Discussion and Analysis which includes an analytical overview of the City's financial activities. A budgetary comparison statement is presented that compares the originally adopted and final General Fund budget with actual results, and schedules of funding progress for pension and retirement plans are provided, as required, in the Required Supplementary Information section.

B. <u>Reporting Entity</u>

The City is governed by an elected mayor and eight-member council. As required by GAAP, these financial statements present the City (the primary government) and its component units, entities for which the government is considered to be financially accountable.

GASB Statement No. 61. The Financial Reporting Entity, defines component units as legally separate entities that meet any one of the following tests:

- The City appoints the voting majority of the board of the component unit and:
 - \circ \quad Is able to impose its will on the component unit and/or
 - \circ ~ Is in a relationship of financial benefit or burden with the component unit

- The component unit is both:
 - o fiscally dependent upon the City, and
 - there is a financial benefit or burden.
- The financial statements of the City would be misleading if data from the component unit were omitted.

The financial statements of the component units may be discretely presented in a separate column from the primary government or blended with the financial statements of the primary government.

Arlington Property Finance Authority, Inc.

Arlington Property Finance Authority, Inc. (the "APFA") provides the City with a defined and funded selfinsurance program for general and automotive liability. The financial statements of APFA, a component unit, have been "blended" with those of the City because its board of directors is appointed by the City Council, and the City management maintains significant continuing management oversight with respect to APFA's policies. Additionally, APFA provides services entirely to the City and its employees.

The financial statements of the following component units have been "discretely presented" in the accompanying report because (i) their governing boards are not substantially the same as the governing body of the City, or (ii) the component unit provides services entirely or almost entirely to the citizenry and not the City.

Arlington Housing Authority

The Arlington Housing Authority (the "AHA") provides low income housing assistance within the City. The AHA's board of commissioners is appointed by the Mayor. The AHA's management is designated by the City. The employees who are responsible for daily operations of the AHA are City employees. The City has financial accountability over the AHA's activities. The audited financial statements of the AHA are prepared in accordance with accounting principles generally accepted in the United States. Separate AHA component unit financial statements can be obtained from the AHA at 501 W. Sanford Street, Suite 20, Arlington, Texas 76010.

Arlington Convention and Visitors Bureau, Inc.

The Arlington Convention and Visitors Bureau, Inc. (the "ACVB") promotes tourism within the City. The ACVB's board of directors is appointed by the City Council. The primary source of revenue for the ACVB is a professional services support contract with the City; therefore, the City has financial accountability over the ACVB's activities. Separate ACVB component unit financial statements can be obtained from the ACVB at 1905 E. Randol Mill Road, Arlington, Texas 76011.

Arlington Tomorrow Foundation

The Arlington Tomorrow Foundation (ATF) oversees an endowment fund with a corpus of \$100 million created by natural gas revenues to be used for the benefit of the Arlington community. The City Council acts as the board of directors. The ATF's management is designated by the City, and City employees are responsible for the daily activities of the ATF; accordingly, the City has financial accountability over ATF's activities. Separate ATF component unit financial statements are not prepared.

Arlington Housing Finance Corporation

The Arlington Housing Finance Corporation (the "AHFC") provides financial assistance to low income, multi-family residences and single-family homebuyers within the City. The AHFC's board of directors is appointed by the City Council. The AHFC's management is designated by the City, and City employees are responsible for the daily activities of the AHFC; accordingly, the City has financial accountability over AHFC's activities. Separate AHFC component unit financial statements are not prepared.

Arlington Industrial Development Corporation

The Arlington Industrial Development Corporation (the "AIDC") promotes industrial and commercial development within the City. The AIDC's board of directors is appointed by the City Council. The AIDC's management is designated by the City, and City employees are responsible for the daily activities of the AIDC; accordingly, the City has financial accountability over AIDC's activities. Separate AIDC component unit financial statements are not prepared. The AIDC was terminated in fiscal year 2015.

Arlington Convention Center Development Corporation

Arlington Convention Center Development Corporation (the "ACCDC") was formed to encourage and assist with planning, designing, constructing and maintaining a convention center complex, sports facility or hotel facility. The City Council serves as the board of directors. Separate ACCDC component unit financial statements are not prepared.

Arlington Economic Development Corporation

The Arlington Economic Development Corporation was formed in 2015 for the purpose of undertaking projects that contribute to the quality of life and economic growth. The board of directors is made up of the mayor, three council members, and three citizens. There was no activity in fiscal year 2015.

C. Government-wide and Fund Financial Statements

The basic financial statements include both government-wide (based on the City as a whole) and fund financial statements. The government-wide financial statements (i.e., the Statement of Net Position and the Statement of Activities) report information on all of the non-fiduciary activities of the primary government and its component units. For the most part, the effect of inter-fund activity has been removed from these statements. The exception is that inter-fund services provided and used are not eliminated. Governmental activities, which normally are supported by taxes and intergovernmental revenues, are reported separately from business-type activities, which rely significantly on fees and charges for support. Likewise, the primary government is reported separately from certain legally separate component units for which the primary government is financially accountable.

The government-wide statement of activities demonstrates the degree to which the direct expenses of a functional category (Public Safety, Public Works, etc.) or segment are offset by program revenues. Direct expenses are those that are clearly identifiable with specific function or segment. Program revenues include: 1) charges to customers or applicants who purchase, use, or directly benefit from goods, services, or privileges provided by a given function or segment, 2) grants and contributions that are restricted to meeting the operational requirements of a particular function or segment. Taxes and other items not properly included among program revenues are reported instead as general revenues. All franchise fees are based on gross receipts and are included in general revenues.

The net cost by function is normally covered by general revenue (property and sales taxes, franchise fees, intergovernmental revenues, interest income, etc.).

Separate fund-based financial statements are provided for governmental funds, proprietary funds, and fiduciary funds, even though the latter are excluded from the government-wide financial statements. Major individual governmental funds and major individual enterprise funds are reported as separate columns in the fund financial statements. The major governmental funds are the General Fund, Debt Service Fund and Street Capital Projects Fund. The enterprise funds are made up of the Water Utility and Storm Water Utility funds. GAAP sets forth minimum criteria (percentage of assets, liabilities, revenues or expenditures/expenses of either fund category for the governmental and enterprise combined) for the determination of major funds. The nonmajor funds are combined in a column in the fund financial statements. The nonmajor funds are detailed in the combining section of the Comprehensive Annual Financial Report.

Internal Service Funds, which provide services primarily to other funds of the government, are presented in summary form as part of the proprietary fund financial statements. Financial statements of internal service funds are allocated between the governmental and business-type activities column when presented at the government-wide level. To the extent possible, the costs of these services are reflected in the appropriate functional activity (Public Safety, Public Works, etc.).

The City's fiduciary funds are presented in the fund financial statements by type. Since by definition these assets are being held for the benefit of a third party (other local governments, individuals, pension participants, etc.) and cannot be used to address activities or obligations of the government, these funds are not incorporated into the government-wide statements.

The government-wide focus is more on the sustainability of the City as an entity and the change in aggregate financial position resulting from the activities of the fiscal period. The focus of the fund financial statements is on the major individual funds of the governmental and business-type categories, as well as the fiduciary funds, (by category) and the component units. Each presentation provides valuable information that can be analyzed and compared to enhance the usefulness of the information.

D. Measurement Focus and Basis of Accounting

The government-wide financial statements are reported using the economic resources measurement focus and the accrual basis of accounting, as are the proprietary funds and fiduciary fund statements. Agency funds, however, report only assets and liabilities and therefore have no measurement focus. Revenues are recorded when earned and expenses are recorded when a liability is incurred, regardless of the timing of related cash flows. Property taxes are recognized as revenues in the year for which they are levied. Grants and similar items are recognized as revenue as soon as all eligibility requirements imposed by the provider have been met.

Government fund level financial statements are reported using the current financial resources measurement focus and the modified accrual basis of accounting. Revenues are recognized as soon as they are both measurable and available. Revenues are considered to be available when they are collected within the current period or soon enough thereafter to pay liabilities of the current period. For this purpose, the government considers taxes and other revenue to be available if they are collected within 60 days of the end of the current fiscal period, while grants typically are received within 90 days. Expenditures are recorded when a liability is incurred, as under accrual accounting, except debt service expenditures, as well as expenditures related to compensated absences and claims and judgments, which are recorded only when the liability has matured and payment is due.

Ad valorem, franchise and sales tax revenues in the General Fund and ad valorem tax revenues recorded in the Debt Service Fund are recognized under the susceptible to accrual concept. The City has agreements with various entities in which a portion of the sales tax is rebated. The sales tax revenue is reported net of the rebate. Licenses and permits, charges for services, fines and forfeitures, contributions, and miscellaneous revenues are recorded as revenues when received in cash as the resulting receivable is not measurable. Investment earnings are recorded as earned since they are measurable and available. In applying the susceptible to accrual concept to intergovernmental revenues, the legal and contractual requirements of the numerous individual programs are used as guidance. Intergovernmental grant revenues are recognized when all eligibility requirements have been met. Additionally, funds received in advance for which all eligibility requirements have not been met are considered unearned revenue.

Business-type activities and all proprietary funds, and the pension trust fund are accounted for on a flow of economic resources measurement focus. With this measurement focus, all assets and liabilities associated with the operation of these funds are included on the balance sheet. Proprietary fund-type operating statements present increases (e.g., revenues) and decreases (e.g., expenses) in net total position. Proprietary funds distinguish operating revenues and expenses from non-operating items. Operating revenues and expenses generally result from providing services and producing and delivering goods in connection with a proprietary fund's principal ongoing operations. The principal operating revenues of the City's water and sewer fund and storm water utility fund are charges to customers for sales and services. Operating expenses for the enterprise funds and internal service funds include the cost of sales and services, administrative expenses, and depreciation on capital assets. All revenues and expenses not meeting this definition are reported as non-operating revenues and expenses.

The following major funds are reported by the City:

1. Governmental Funds:

The focus of Governmental fund measurement (in the Fund Financial Statements) is upon determination of financial position and changes in financial position (sources, uses, and balances of financial resources) rather than upon net income. The following is a description of the Governmental Funds of the City:

a. General Fund accounts for several of the City's primary services (Public Safety, Public Works, Public Health, Public Welfare, Parks and Recreation, etc.) and is the primary operating unit of the City.

- b. Debt Service Fund accounts for the resources accumulated and payments made for principal and interest on long-term general obligation debt of governmental funds.
- c. Street Capital Projects Fund accounts for the purchase of rights of way and land, construction of streets and related facilities, and to account for various other projects related to street construction. Funds are provided primarily through bond sales, interest earnings, and impact fees.
- d. Other Governmental Funds is a summarization of all of the nonmajor governmental funds, including capital project and special revenue funds.

2. Enterprise Funds:

The focus of Enterprise Fund measurement is upon determination of operating income, changes in net position, financial position, and cash flows, which is similar to businesses. The City's Enterprise Funds are the Water Utility Fund and the Storm Water Utility Fund. The Water Utility Fund accounts for the administration, operation and maintenance of the water and sewer utility system, as well as billing and collection activities. The Fund also accounts for the accumulation of resources for, and the payment of, long-term debt principal and interest for revenue bonds and obligations under capital leases when due throughout the year. All costs are financed through charges made to utility customers with rates reviewed regularly and adjusted if necessary to ensure integrity of the Fund. The City's solid waste function is contracted out. The billings for this function are done by the City as a conduit for the contractor. The fee for this service is accounted for in the Water Utility Fund, while revenues from solid waste franchise fees and landfill royalties are accounted for in the General Fund. The Storm Water Utility Fund accounts for the design, construction and maintenance of the City's storm water drainage systems.

3. Other Fund Types:

The City additionally reports for the following fund types:

- a. Internal Service Funds are used to account for the financing of goods or services provided by one department or agency to other departments or agencies of the City, generally on a cost reimbursement basis. These services include printing, mailing and duplicating; fleet services; self-insurance; workers' compensation insurance; and group health insurance.
- b. Agency Funds are used to account for assets held by the City in an agency capacity for payroll related benefits, escheat property for the state, and other assets held for individuals, local law enforcement agencies and developers.
- c. Pension Trust Funds are used to account for the accumulation of resources to be used for the retirement and disability benefit payments to qualified City employees and for thrift savings plans for City employees.

E. Cash, Cash-like Investments and Investments

To facilitate cash management, the operating cash of certain funds and component units is pooled into a cash management pool for the purpose of increasing income through combined investment activities. This cash and investment pool is available for use by all funds and component units except the Trust Funds and the AHA, which maintain separate investments. Each fund's portion of this pool is allocated through its cash and cash investment account on the balance sheet. In addition, certain other investments are separately held by several of the City's funds. Interest is allocated on a monthly basis to all funds in the investment pool based on their average balance at the end of each month. Interest earned by separate investments is credited to the respective funds.

For purposes of the statement of cash flows, the City considers all unrestricted investments included in its cash management pool to be cash-like investments as these balances are used essentially as demand deposit accounts by the individual funds. Investments included in the cash management pool which are restricted for use are reported as investments. Additionally, certificates of deposit and temporary investments held separately from the City's cash management pool and which are purchased with original maturities at the time of purchase of three months or less are reported as cash-like investments.

The City elects to exclude investments with an original maturity of one year or less from date of purchase from fair value reporting. These investments are reported at amortized cost.

Texas statutes authorize the City to invest in obligations of the U.S. Treasury, agencies and instrumentalities, fully collateralized certificates of deposit, repurchase agreements, commercial paper, and direct obligations of cities within the state of Texas. The City is also authorized to invest in direct obligations of the state of Texas or its agencies, obligations of states, agencies, counties, and other political subdivisions, money market mutual funds, prime bankers' acceptances, and reverse repurchase agreement.

In accordance with GASB Statement No. 31, investments with maturities greater than one year at time of purchase are recorded at fair value based on quoted market prices. Fair value is the amount at which a financial instrument could be exchanged in a transaction between willing parties.

F. Inventories and Prepaid Items

Inventories are valued at cost. Cost is determined using the first-in, first-out method. Inventory consists of expendable supplies held for consumption. Inventories are capitalized under the consumption method, whereby expenditures are capitalized as inventory until used.

G. Capital Assets

Capital assets purchased or acquired are carried at historical cost or estimated historical cost. Contributed capital assets are recorded at estimated fair market value at the time received. Public domain (infrastructure) capital assets consisting of roads, bridges, curbs and gutters, streets and sidewalks, drainage systems and lighting systems have been recorded at estimated historical cost. Capital assets are defined by the government as assets with an initial, individual cost of more than \$5,000 and an estimated useful life in excess of one year.

Major outlays for capital assets and improvements are capitalized as projects are completed. Interest incurred during the construction phase of capital assets of business-type activities is included as part of the capitalized value of the assets constructed. Net revenue bond interest cost incurred during construction periods is capitalized.

Capital assets of the primary government, as well as the component units, are depreciated using the straight-line method over the following estimated useful lives:

Assets	Years
Buildings	45 - 50
Improvements other than buildings	20 - 40
Equipment	4 - 10
Drainage improvements	35 - 50
Meters	10
Streets	20 - 25
Storm/sanitary sewer	50
System infrastructure	20 - 50

H. Capitalization of Interest

The City capitalizes interest costs for business-type activities only, net of related interest earned, from the date of the borrowing until the projects acquired with those funds are ready for their intended use. During 2015, \$2,782,840 of interest cost, net of \$71,400 interest earned, was capitalized as capital assets in the Water and Sewer Fund as part of the costs of constructing various projects. Interest expensed (net of capitalized interest) and interest earned in fiscal 2015 for the Water and Sewer Fund amounted to approximately \$1,142,000 and \$323,000, respectively. In the Storm Water Utility Fund \$897,663 of interest cost, net of \$725 interest earned, was capitalized as capital assets as part of the costs of constructing various projects. Interest earned in fiscal 2015 for the Storm Water Utility Fund \$897,663 of interest cost, net of \$725 interest earned, was capitalized as capital assets as part of the costs of constructing various projects. Interest earned in fiscal 2015 for the Storm Water Utility Fund \$897,663 of interest cost, net of \$725 interest earned, was capitalized as capital assets as part of the costs of constructing various projects. Interest earned in fiscal 2015 for the Storm Water Utility Fund \$142,000 and there was no interest expensed (net of capitalized interest).

I. Arbitrage Liability

The City accrues a liability for an amount of arbitrage rebate resulting from investing low-yielding, tax-exempt bond proceeds in higher-yielding, taxable securities. Such investment activities can result in interest revenue exceeding interest cost. The arbitrage liability is payable to the federal government every five years; however, the City calculates and records its arbitrage liability annually. The arbitrage liability is recorded as a liability in the government-wide and proprietary fund types, as applicable, on the accrual basis and as a reduction of interest income on the invested debt proceeds.

J. <u>Pensions</u>

For purposes of measuring the net pension liability, pension related deferred outflows and inflows of resources, and pension expense, City specific information about its Fiduciary Net Position in the Texas Municipal Retirement System (TMRS) and additions to/deductions from the City's Fiduciary Net Position have been determined on the same basis as they are reported by TMRS. For this purpose, plan contributions are recognized in the period that compensation is reported for the employee, which is when contributions are legally due. Benefit payments and refunds are recognized when due and payable in accordance with the benefit terms. Investments are reported at fair value. Information regarding the City's Total Pension Liability is obtained from TMRS through a report prepared for the City by TMRS consulting actuary, Gabriel Roeder Smith & Company, in compliance with Governmental Accounting Standards Board (GASB) Statement No. 68, Accounting and Financial Reporting for Pensions.

Beginning in fiscal year 2015, and in accordance with GASB 68 and 71, the City's net pension liability is now recorded on the face of the financial statements. The beginning net position has been restated to record the beginning net pension liability. The City elected to allocate the net pension liability among governmental and business type activities based on measurement year contribution percentages. The City elected to absorb fund allocations of less than 1.25% of total contributions to Governmental activities. Component units' contributions total 1.03% of total contributions and are not allocated separately, due to the threshold percentage. The estimated amount of net pension liability included in governmental activities for component units is \$1.08M. The City also elected not to show a deferred inflow/outflow for changes in proportion from year to year between governmental and business type activities and simply let those changes flow through expense in the year of occurrence. Detailed pension information is discussed in footnote 6.

K. Compensated Absences

The City's employees earn vacation leave for each month of work performed. The accrual rate increases with years of service up to a maximum of 20 days per year for 15 years of service and over. On specified anniversary dates, additional days are credited, up to certain amounts, according to length of service. Accrued vacation is paid to the employees upon termination of employment for employees who have completed at least six months of continuous service.

The City's employees accumulate 1.25 days of sick leave per month with a maximum accrual of 150 days (180 for fire fighters). The full amount of accumulated sick pay up to 120 days maximum is paid if termination is through retirement or death.

Accumulated vacation and sick leave is accrued when incurred in the government-wide and proprietary fund financial statements. A liability for these amounts is reported in governmental funds only if they have matured, for example, as a result of employee resignations and retirements. The General Fund is usually used to liquidate the liability for governmental activities' compensated absences.

L. Long-term Obligations

In the government-wide financial statements, and proprietary fund types in the fund financial statements, longterm debt and other long-term obligations are reported as liabilities in the applicable governmental activities, business-type activities, or proprietary fund type statement of net position. Bond premiums and discounts are deferred and amortized over the life of the bonds using the effective interest method. Bonds payable are reported net of the applicable bond premium or discount. In the fund financial statements, governmental fund types recognize bond premiums and discounts, as well as bond issuance costs, as other financing sources or uses or expenditures at the time of the debt issuance. The face amount of debt issued is reported as other financing sources. Premiums received on debt issuances are reported as other financing uses. Issuance costs, whether or not withheld from the actual debt proceeds received, are reported as debt service expenditures.

M. Nature and Purpose of Classifications of Fund Equity

Governmental Funds fund balances classified as restricted are balances with constraints placed on the use of resources by creditors, grantors, contributors, or laws or regulations of other governments. Fund balances classified as committed can only be used for specific purposes pursuant to constraints imposed by the City Council through an ordinance. Assigned fund balances are constrained by the intent to be used for specific purposes, but do not meet the criteria to be classified as restricted or committed. The City Council has, by resolution 11-361 dated September 27, 2011 adopting the fund balance policy, authorized the City Manager or his designee to assign fund balance to a specific purpose.

The City may fund outlays for a particular purpose from both restricted and unrestricted (the total of committed, assigned, and unassigned) fund balance. In order to calculate the amounts reported as restricted, committed, assigned, and unassigned fund balance in the governmental fund financial statements, a flow assumption must be made about the order in which resources are considered to be applied. It is the City's policy to consider restricted fund balance to have been depleted before using any components of unrestricted fund balance. Further, when components of unrestricted fund balance can be used for the same purpose, committed fund balance is depleted first, followed by assigned fund balance. Unassigned fund balance is applied last.

N. Minimum Fund Balance Policy

It is the desire of the City to maintain adequate General Fund balance to maintain liquidity and in anticipation of economic downturns or natural disasters. The City Council has adopted a financial standard to maintain a General Fund working capital reserve at a minimum level of 8.33% (1/12th) of annual General Fund expenditures. Total General Fund balances shall be maintained at a minimum of 15% of annual General Fund expenditures.

O. Net Position

Net position represents the difference between assets and deferred outflows of resources and liabilities and deferred inflows of resources. Net position invested in net capital assets consists of capital assets net of accumulated depreciation and the outstanding balances of any borrowing spent for the acquisition, construction or improvements of those assets. Net position is reported as restricted when there are limitations imposed on their use either through enabling legislation adopted by the City through external restrictions imposed by creditors, grantors or laws or regulations of other governments. When both restricted and unrestricted resources are available for the same purpose, it is the City's policy to consider restricted net position to be depleted before unrestricted net position is applied.

P. <u>Deferred Outflows/Inflows of Resources</u>

In addition to assets, the statement of financial position and/or balance sheet will sometimes report a separate section for deferred outflows of resources. This separate financial statement element, deferred outflows of resources, represents a consumption of net position that applies to a future period(s) and so will not be recognized as an outflow of resources (expense/expenditure) until then. The City has two items that qualify for reporting in this category. One is the deferred charge on refunding results from the difference in the carrying value of refunded debt and its reacquisition price. This amount is deferred and amortized over the shorter of the life of the refunded and refunding debt. The other is deferred pension related items reported in the government-wide statement of net position.

In addition to liabilities, the statement of financial position and/or balance sheet will sometimes report a separate section for deferred inflows of resources. This separate financial statement element, deferred inflows of resources, represents an acquisition of net position that applies to a future period(s) and so will not be recognized as an inflow of resources (revenue) until that time. The City has two types of items that qualify for reporting in this

category. At the governmental fund level, revenues that have been billed but not yet collected are reported as unavailable revenues. These amounts are deferred and recognized as an inflow of resources in the period that the amounts become available. Deferred pension related items are reported in the government wide statement of net position.

Q. <u>New Accounting Pronouncements</u>

During fiscal year 2015, the City adopted the following Governmental Accounting Standards Board ("GASB") Statements:

Statement No. 68, Accounting and Financial Reporting for Pensions-an amendment of GASB Statement No. 27. The objective of this Statement is to improve financial reporting for pension plans. This statement requires recognition of a long-term obligation for pension benefits as a liability. Current financial statements reflect this change.

Statement No. 71, *Pension Transition for Contributions Made Subsequent to the Measurement Date*. This statement amends Statement 68 to eliminate the source of a potential significant understatement of restated beginning net position and expense in the first year of implementation of Statement 68.

The implementation of Statement No. 68 resulted restatement of beginning net position for the elimination of the previously reported net pension asset, the recording of the beginning net pension liability and the beginning deferred outflow for contributions made after the measurement date. Prospectively applying this change results in the adjustment below (amounts in thousands):

	Government-wide			
	Statement of Activities			
	Governmental	Business-type		
	Activities	Activities		
Net position at September 30, 2014,				
as previously reported	\$ 1,273,819	\$670,363		
Elimination of net pension obligation				
as of September 30, 2014	17,536	-		
Recording of net pension liability				
as of September 30, 2014	(101,017)	(7,522)		
Deferral for pension contributions				
made after the measurement date	16,148	1,202		
Net position at September 30, 2014,				
as restated	\$ 1,206,486	\$664,043		

The GASB has issued the following statements which will be effective in future years as described below:

Statement No. 72, *Fair Value Measurement and Application,* which is effective for the City beginning in fiscal year 2016. This Statement addresses accounting and financial reporting issues related to fair value measurements. This Statement also provides guidance for applying fair value to certain investments and disclosures related to all fair value measurements.

Statement No. 73, Accounting and Financial Reporting for Pensions and Related Assets that are not within the scope of GASB Statement 68, and Amendments to certain Provisions of GASB Statements 67 and 68, which is effective for the City beginning in fiscal year 2016. This statement clarifies the application of certain provisions of Statements 67 and 68 regarding required supplementary information and accounting and financial reporting.

Statement No. 74, *Financial Reporting for Postemployment Benefit Plans other than Pension Plans,* which is effective for the City beginning in fiscal year 2017. This statement replaces GASB Statements

43 and 57. This statement addresses enhanced note disclosures and required supplementary information to improve financial reporting.

Statement No. 75, Accounting and Financial Reporting for Postemployment Benefits other than *Pensions,* which is effective for the City beginning in fiscal year 2018. This statement replaces the requirements of GASB Statements 45 and 57 and establishes new accounting and financial reporting requirements for OPEB plans.

Statement No. 76, *The Hierarchy of Generally Accepted Accounting Principles for State and Local Governments,* which is effective for the City beginning in fiscal year 2016. This statement supersedes Statement No. 55. This statement reduces the GAAP hierarchy to two categories of authoritative GAAP and addresses the use of authoritative and nonauthoritative literature in the event that the accounting treatment for a transaction or event is not specified within a source of authoritative GAAP.

Statement No. 77, *Tax Abatement Disclosures*, which is effective for the City beginning in fiscal year 2017. This statement requires disclosure of tax abatement information about a reporting government's own tax abatement agreements and those that are entered into by other governments that reduce the reporting government's tax revenues.

Statement No. 78, *Pensions Provided through Certain Multiple-Employer Defined Benefit Pension Plans*, which is effective for the City beginning in fiscal year 2016. This statement amends the scope and applicability of Statement 68.

The City has not yet determined the impact of implementing the above new pronouncements.

II. STEWARDSHIP, COMPLIANCE, AND ACCOUNTABILITY

A. Budgetary Data

The City Council adopts an annual legal budget, which covers the General Fund, the Debt Service Fund, the Enterprise Funds, and certain Special Revenue Funds (Park Performance, Convention and Event Services and Street Maintenance). All unencumbered appropriations lapse at fiscal year-end, except certain of those of the Special Revenue Funds. The budgets for the General Fund, the Debt Service Fund, and certain Special Revenue Funds are prepared on the modified accrual basis except for encumbrances which are treated as expenditures on the budgetary basis and interdepartmental expenses which are eliminated. The budgets for the Enterprise Funds are prepared on the modified accrual basis and include encumbrances, debt principal retirements and capital outlays as expenses. Additionally, the Enterprise Funds do not include depreciation as a budgetary expense. The schedules comparing budget and actual amounts for these governmental funds include adjustments to those budgetary bases for the differences noted above and for certain other revenue and expenditure items which are reported in the City's budget differently than they are reported for accounting principles generally accepted in the United States. Budgetary level of control is exercised at the fund level. The City Manager is authorized to transfer budgeted amounts within and among departments; however, any revisions that alter total expenditures of the General Fund, Debt Service Fund, and certain Special Revenue funds must be approved by the City Council. During fiscal year 2015, there were no budget amendments.

The Budgetary Comparison Schedule presents a comparison of budgetary data to actual results of operations for the General Fund, for which an annual operating budget is legally adopted. This fund utilizes the same basis of accounting for both budgetary purposes and actual results, with the following exceptions:

The portion of ad valorem tax revenues in the General Fund from "rolled back" tax payments (taxes, up to five years back, on properties previously taxed at special use exemption values and currently changed to full values) are excluded from the budgetary basis tax revenues and from the general governmental expenditures.

Certain interdepartmental revenues and expenses are included in budgetary basis revenues and expenditures, but are eliminated from actual revenues and expenditures.

General Fund encumbrances are added to the actual expenditures for budgetary comparison. Budgetary data for the project-length Special Revenue Funds and Capital Projects Funds have not been presented. Receipts of revenues are not estimable for all Special Revenue Funds and are not budgeted. Expenditures are limited to total revenues over the life of the funds. Capital Projects Funds are budgeted over the life of the respective project and are reviewed and approved by the City Council in an annual Capital Improvements Program plan.

The City utilizes encumbrance accounting to ensure appropriated funds are adequately committed and remaining unspent balances are carried forward into the next fiscal year. Encumbrances are created for purchase order, grant match requirements, and capital project funding. These amounts are reported in fund balance as follows (in thousands):

General	Stre	et Capital	Oth	er Nonmajor	
<u>Fund</u>	Pro	jects Fund		<u>Funds</u>	<u>Total</u>
\$ 5,598	\$	21,770	\$	19,172	\$ 46,540

B. Excess of expenditures over appropriations

For the year ended September 30, 2015, there were no expenditures exceeding budget in the aggregate.

C. Deficit fund equity

There were no funds with a deficit fund balance in the year ended September 30, 2015.

III. DETAILED NOTES ON ALL FUNDS

1. CASH, CASH-LIKE INVESTMENTS AND INVESTMENTS

Deposits - At September 30, 2015, the carrying amount of the City's demand deposits was \$30,939,000 (bank balance, \$34,124,000). The balance in cash on hand was \$32,000 at year end.

Investments - State statutes, the City's Investment Policy and the City's Depository Agreement govern the investments of the City. The City is authorized to invest in United States Treasuries, its agencies or instrumentalities, other obligations, the principal and interest of which are unconditionally guaranteed or insured by or backed by the full faith and credit of the United States or its agencies and instrumentalities, obligations of Texas and its agencies, counties and cities, and other political subdivisions rated not less than AA, obligations of other states, its agencies, counties, cities, and other political subdivisions rated not less than AA, fully insured or collateralized certificates of deposit, fully collateralized repurchase agreements, Guaranteed Investment Contracts, commercial paper rated A-1+, P-1 with an underlying long-term rating of AA or better, government pools and money market funds consisting of any of these securities listed. Major provisions of the City's investment policy include the following: depositories must be FDIC-insured institutions, depositories must fully insure or collateralize all deposits, and investments must be purchased in the name of the City and be delivered to the City's agent for safekeeping. For additional information see the City of Arlington Investment Policy at <u>www.arlingtontx.gov</u>. The City elects to exclude investments with an original maturity of one year or less from date of purchase from fair value reporting. These investments are reported at amortized cost. The City does not invest in derivatives.

Cash, Cash-like investments and investments include: (amounts in thousands) Governmental Activities (\$290,408), Business-type Activities (\$114,284), and Agency Funds (\$7,377).

As of September 30, 2015, the City had the following investments (amounts in thousands):

	Weighted			
		Avg Maturity	Credit	
Investments	Fair Value	(in days)	Risk	
Agency	287,589	482	AAA	
Local Gov't Invest Pools	38,691	1	AAA	
Texas Municipal	16,837	302	AA+	
Non-Texas Municipal	30,695	528	AA+	
Certificates of Deposit	-	-	AAA	
Money Market Fund	7,286	1	AAA	
Total Fair Value	381,098			

.......

Interest Rate Risk. In accordance with its investment policy, the City manages its exposure to declines in fair values by limiting the maximum maturity of any single investment and the weighted average maturity of combined investments by fund groups. The following table lists the fund groups authorized in the City's investment policy and the maximum maturity and maximum weighted average maturity ("WAM"):

Fund	Maximum Maturity	Maximum WAM
General Operating	3 Years	18 Months
Capital Project	3 Years	18 Months
Working Capital Reserve	5 Years	4 Years
Dallas Cowboy Complex Development Debt Service Reserve	10 Years	10 Years
Debt Service Sinking & Debt Service	10 Years	10 Years
Closure/Post-closure Trust Fund	10 Years	8 Years

Credit Risk. In accordance with its investment policy, the City minimizes credit risk by limiting investments to the safest type of investments.

Concentration of Credit Risk. The City's investment policy places the following limits on the amount the City may invest in any one issuer. All securities are rated AA or better.

<u>Security</u>	<u>% of Portfolio</u>
United States Treasury	100% of portfolio per Issuer
U.S. Agencies and Instrumentalities	100% of portfolio 35% per Issuer
Other Obligations guaranteed by U.S.	100% of portfolio 10% per Issuer
Obligations of Texas and its subdivisions	10% of portfolio 2% per Issuer
Obligations of other states and its subdivisions	10% of portfolio 2% per Issuer
Certificates of Deposit	50% of portfolio 20% per Issuer
Repurchase Agreements	40% of portfolio 15% per counterparty
Guaranteed Investment Contract	100% of bond funds
Commercial Paper	20% of portfolio 5% per Issuer
Money Market Mutual Fund	100% of portfolio 15% per MMF
Local Government Investment Pools	100% of portfolio 25% per pool

Custodial Credit Risk. State statutes require that all City deposits in financial institutions be fully insured by the Federal Deposit Insurance Corporation (FDIC), collateralized by U. S. Government obligations or obligations of Texas and its agencies that have a market value of not less than the principal amount of the deposits, or by a Letter of Credit from a Federal Agency.

The City's investments in local government investment pools include investments in TexPool, TexasDaily and TexStar. These are public funds investment pools operating as an SEC 2a-7 like pool in full compliance with the Public Funds Investment Act and are rated as AAA money market funds by Standard & Poor's.

2. PROPERTY TAXES

Property Taxes are levied on October 1 on the assessed value listed as of the prior January 1 and are due and payable at that time. All unpaid taxes attach as a lien on property as of January 1 and become enforceable February 1. Penalties and interest are charged at 7 percent on delinquent taxes beginning February 1 and increase each month to 18 percent on July 1.

Appraised values are established by the Tarrant Appraisal District at 100 percent of estimated market value and certified by the Chief Appraiser. The total market value for FY15 was \$25,774,601,000 which encompasses all properties in Arlington, including real estate, personal, and mineral properties prior to any exemptions or abatements. The assessed value for the tax roll of September 1, 2014, upon which the original FY15 levy was based, was \$18,905,766,000.

City property tax revenues are recorded as receivables and unearned revenues at the time the tax levy is billed. Current year revenues recognized are those collected within the current period, or soon enough thereafter to pay current liabilities, generally within sixty days after year-end. An allowance is provided for delinquent property taxes not expected to be collected in the future.

For the fiscal year ended September 30, 2015, the City had a tax rate of \$0.6480 (\$0.4460 for general government and \$0.2020 for debt service) per \$100 assessed valuation with a tax margin of \$1.8520 per \$100 valuation based upon a maximum ad valorem tax of \$2.50 per \$100 valuation permitted by Article XI, Section 5, of the State of Texas Constitution. Additional revenues up to approximately \$350,134,786 could be raised per year before the limit is reached, based on the current year's appraised net taxable value of approximately \$18,905,766,000.

In Texas, county-wide central appraisal districts are required to assess all property within the appraisal district on the basis of 100 percent of its appraised value and are prohibited from applying any assessment ratios. The value of property within the appraisal district must be reviewed every three years. The City may challenge appraised values established by the appraisal district through various appeals, and, if necessary, legal action. Under this system, the City sets tax rates on City property. However, if the effective tax rate, excluding tax rates for bonds and other contractual obligations, adjusted for new improvements, exceeds the rate for the previous year by more than 8 percent, qualified voters of the City may petition for an election to determine whether to limit the tax rate to no more than 8 percent above the tax rate of the previous year.

3. COWBOYS COMPLEX DEVELOPMENT PROJECT/AT&T STADIUM

In 2004, the voters authorized the City to provide the planning, acquisition, construction and financing for the Cowboys Complex Development Project (the "Complex"), approving an increase in the City's sales tax of one-half cent, a two percent increase in the hotel occupancy tax and a five percent short-term motor vehicle rental tax. The Complex was completed in July 2009 and is a multi-functional enclosed facility with a retractable roof and seating for approximately 85,000. The final cost of the project was \$1.1 billion and in accordance with the funding and closing agreement, the City paid a portion of the projected costs, \$325 million, to build the Complex.

Stadium Lease - As part of the Funding Agreement, the City entered into a lease agreement with the Cowboys Stadium, L.P. (the "Tenant") for lease of the Complex. The Lease Agreement calls for an initial term of 30 years. Monthly lease payments of \$166,666.67 began in June, 2009 for an annualized rental rate of \$2 million per year. The Lease Agreement contains several renewal options at guaranteed annual rental payments of \$1 million per year for the first 10 years and \$1.25 million per year for all remaining renewals. The Lease Agreement also provides the Tenant with an option to purchase the Complex from the City at the end of the initial lease term and each renewal option thereafter. Under the lease, the Tenant pays for all costs of operation and maintenance of the Complex. The tenant will also make separate annual payments to the City, beginning during the construction period, equal to five percent of the net naming rights revenue, if any, received by the Tenant, capped at \$500 thousand per year. The revenue for this fiscal year was \$500,000. The lease is accounted for as an operating lease. The cost of the stadium is \$1,109,951,954 with an accumulated depreciation of \$149,445,951.

City Debt – In 2005, the City issued \$297,990,000 Cowboys Complex Special Obligations to fund the City's share of the project costs for the Complex, including \$164,265,000 Cowboys Complex Special Obligation Tax-Exempt Special Tax Bonds, Series 2005B (the "Multi-Modal Bonds"). In December, 2008 the City issued \$112,185,000 in Special Tax

Revenue Bonds to refund \$104,265,000 of the Series 2005B bonds and in May 2009 issued \$62,820,000 to refund the remaining \$60,000,000 of the Series 2005B bonds.

Conduit Debt - In 2006, \$147,865,000 Cowboy Complex Admissions and Parking Taxes Revenue Bonds, Taxable Series 2006 (the "Cowboys Admission and Parking Taxes Revenue Bonds") with a pledge of a 10% admissions tax and a \$3 parking tax for events held at the Complex, with additional security provided by a Guaranty Agreement from The Cowboys Stadium, L.P., were issued to fund a portion of the Dallas Cowboy's funding for the Complex. The Cowboys Admission and Parking Taxes Revenue Bonds are not payable from or secured by any money raised or to be raised from property taxes or any other of the City's revenue sources and accordingly have not been reported as a liability in the City's financial statements but are disclosed here as conduit debt. At September 30, 2015, outstanding conduit debt was \$139,090,000.

Franchise - The City and the Dallas Cowboys Football Club, LTD. entered into a franchise agreement that requires the Dallas Cowboys NFL football franchise to remain in Arlington and to play 7 of 8 of the team's regular season home games in the Complex for a minimum of 30 years after the Complex opens. If the lease renewal options are exercised, the Cowboys' obligation to stay in Arlington is extended for the renewal term.

In July 2013, an agreement was reached between the Cowboys and AT&T for naming rights to the stadium. The City will receive 5% of the revenue as additional rent from the naming rights deal, up to \$500,000 annually, to help pay off the City's debt.

4. RECEIVABLES

Receivables at September 30, 2015 for the government's individual major funds and nonmajor, and fiduciary funds in the aggregate, including the applicable allowances for uncollectible accounts, consist of the following (amounts expressed in thousands):

Othor

						Other		
			Storm		Street	Nonmajor	Internal	
		Debt	Water	Water &	Capital	Governmental	Service	
	General	Service	Utility	Sewer	Projects	Funds	Funds	Total
Receivables:								
Taxes	\$ 10,692	\$ 642	\$-	\$-	\$-	\$ 2,028	\$-	\$ 13,362
Franchise Fees	6,754	-	-	-	-	-	-	6,754
Trade Accounts	-	-	1,071	11,096	-	-	3	12,170
Unbilled Trade Accounts	-	-	527	7,490	-	-	-	8,017
Special Assessments	-	-	-	-	137	-	-	137
Sales Taxes	9,899	4,949	-	-	-	2,475	-	17,323
Lease and settlement								
agreements	20,081	-	-	-	-	-	-	20,081
Accrued Interest	808	358	-	-	-	-	-	1,166
Loan Receivable	-	-	-	5,500	-	-	-	5,500
Other	3,156	-	-	121	-	731	78	4,086
Gross Receivables Less: Allowance for	51,390	5,949	1,598	24,207	137	5,234	81	88,596
Uncollectibles	(7,692)) -	(56)	(2,163)	-	-	-	(9,911)
Net total								
Receivables	\$ 43,698	\$ 5,949	\$ 1,542	\$ 22,044	\$ 137	\$ 5,234	\$ 81	\$ 78,685

The only receivables not expected to be collected within one year are \$3,667,000 of the loan receivable in the water and sewer fund.

5. CAPITAL ASSETS

Capital asset activity for the year ended September 30, 2015 was as follows:

	(Amounts expressed in thousands)							
	В	alance at						Balance at
	В	eginning						End
		Of Year		Additions	Re	etirements		Of Year
Governmental activities:								
Capital assets, not being depreciated:								
Land	\$	221,319	\$	5,592	\$	-	\$	226,911
Construction in progress-other		80,814		43,496		(29,265)		95,045
Total capital assets, not being depreciated		302,133		49,088		(29,265)		321,956
Capital assets, being depreciated:								
Buildings and improvements		1,291,950		5 <i>,</i> 086		(2,175)		1,294,861
Equipment		93 <i>,</i> 685		15,540		(3,498)		105,727
Infrastructure		843,136		15,572		-		858,708
Total capital assets, being depreciated		2,228,771		36,198		(5 <i>,</i> 673)		2,259,296
Less accumulated depreciation for:								
Buildings and improvements		248,204		31,863		(1,595)		278,472
Equipment		76,678		8,372		(3 <i>,</i> 447)		81,603
Infrastructure		633,938		15,938		-		649,876
Total accumulated depreciation		958,820		56,173		(5 <i>,</i> 042)		1,009,951
Total capital assets, being depreciated, net		1,269,951		(19,975)		(631)		1,249,345
Governmental activities capital assets, net	\$	1,572,084	\$	29,113	\$	(29,896)	\$	1,571,301
	В	alance at						Balance at
	В	eginning						End
		Of Year		Additions	Re	etirements		<u>Of Year</u>
Business-type activities:								
Capital assets, not being depreciated:								
Land	\$	21,540	\$	370	\$	-	\$	21,910
Construction in progress		125,169		37,016		(40,246)		121,939
Total capital assets, not being depreciated		146,709		37,386		(40,246)		143,849
Capital assets, being depreciated:								
Buildings and improvements		2,833		-		-		2,833
Drainage System		90,133		6,302		-		96 <i>,</i> 435
Water and sewer system		769,062		34,727		-		803,789
Machinery and equipment		11,900		9		-		11,909
Total capital assets, being depreciated		873,928		41,038		-		914,966
Less accumulated depreciation for:								
Buildings and improvements		1,411		58		-		1,469
Drainage System		35,470		1,926		-		37,396
Water and sewer system		265,029		15,402		-		280,431
Machinery and equipment		11,065		260		-		11,325
Total accumulated depreciation		312,975		17,646		-		330,621
Total capital assets, being depreciated, net		560,953		23,392		-		584,345
Total capital assets, being depreciated, net		560,953		23,392		-		584,345
Total capital assets, being depreciated, net Business-type activities capital assets, net	\$	560,953 707,662	\$	23,392	\$	- (40,246)	\$	584,345 728,194

Depreciation expense was charged to functions/programs of the primary government as follows (in thousands):

Governmental activities:	
General Government	\$ 26,224
Public Safety	3,050
Parks and recreation	5,551
Public works	17,634
Capital assets held by the government's internal service	
funds are charged to the various functions based on	
their usage of the assets	3,714
Total depreciation expense – governmental activities	<u>\$56,173</u>
Business-type activities:	
Storm Water Utility	1,931
Water and sewer	<u>\$ 15,715</u>
Total depreciation expense – business-type activities	<u>\$ 17,646</u>

Discretely presented component units:

Discretely presented component units.							
	(amounts expressed in thousands)						
	Bal	ance at					
	<u>Begi</u>	nning of	Trans	sfer and	Transfers and	Ba	lance at End
		Year	Ado	ditions	<u>Retirements</u>		<u>of Year</u>
Arlington Housing Authority, Inc.							
Capital assets, being depreciated:							
Buildings and improvements	\$	563	\$	-	\$-	\$	563
Machinery and equipment		369		7	-		376
Totla capital assets, being depreciated		932		7	-		939
Less accumulated depreciation for:							
Buildings and improvements		(279)		(14)	-		(293)
Machinery and equipment		(347)		(28)	-		(375)
Total accumulated depreciation		(626)		(42)	-		(668)
Arlington Housing Authority, Inc.							
Capital assets, net	\$	306	\$	(35)	\$-	\$	271
	Bal	ance at					
		nning of	Trans	sfer and	Transfers and	Ba	lance at End
		Year		ditions	Retirements		of Year
Arlington Convention and Visitors Bureau, Inc.							
Capital asset, being depreciated:							
Machinery and equipment	\$	810	\$	84	\$-	\$	894
Total capital assets, being depreciated		810		84	-		894
Less accumulated depreciation for:							
Machinery and equipment		(646)		(71)	-		(717)
Total accumulated depreciation		(646)		(71)	-		(717)
		(0.70)		(, 1)			(, 1)
Arlington Convention and Visitors Bureau, Inc.							
Capital assets, net	\$	164	\$	13	\$-	\$	177

6. PENSION AND EMPLOYEE BENEFIT PLANS

Texas Municipal Retirement System

A. Plan Description

The City provides pension benefits for all of its full-time employees through a nontraditional, joint contributory, hybrid defined benefit plan in the state-wide Texas Municipal Retirement System (TMRS), one of 860 administered by TMRS, an agent, multiple-employer public employee retirement system. TMRS is an agency created by the State of Texas and administered in accordance with the TMRS Act, Subtitle G, Title 8, Texas Government Code (the TMRS Act) as an agent multiple-employer retirement system for municipal employees in the State of Texas. The TMRS Act places the general administration and management of the System with a six-member Board of Trustees. Although the Governor, with the advice and consent of the Senate, appoints the Board, TMRS is not fiscally dependent on the State of Texas. TMRS's defined benefit pension plan is a tax-qualified plan under Section 401(a) of the Internal Revenue Code. TMRS issues a publicly available comprehensive annual financial report (CAFR) that can be obtained at <u>www.tmrs.com</u>.

All eligible employees of the city are required to participate in TMRS.

B. Benefits Provided

TMRS provides retirement, disability, and death benefits. Benefit provisions are adopted by the governing body of the City, within the options available in the state statutes governing TMRS.

At retirement, the benefit is calculated as if the sum of the employee's contributions, with interest, and the cityfinanced monetary credits with interest were used to purchase an annuity. Members may choose to receive their retirement benefit in one of seven payment options. Members may also choose to receive a portion of their benefit as a Partial Lump Sum Distribution in an amount equal to 12, 24, or 36 monthly payments, which cannot exceed 75% of the member's deposits and interest.

Members can retire at age 60 and above with 5 or more years of service or with 20 years of service regardless of age. A member is vested after 5 years. The plan provisions are adopted by the governing body of the city, within the options available in the state statutes governing TMRS. The contribution rate for the employees is 7%, and the city matching ratio is currently 2 to 1, both as adopted by the governing body of the city.

Initiated in 1998, the City provides on an annually repeating basis annuity increases for retirees, which are also referred to as cost of living adjustments (COLAS). Currently, that amount is equal to 50% of the change in the consumer price index (CPI). The amount of the COLA percentage can only be changed by a City-adopted ordinance.

At the December 31, 2014 valuation and measurement date, the following employees were covered by the benefit terms:

Inactive employees or beneficiaries currently receiving benefits	1,494
Inactive employees entitled to but not yet receiving benefits	917
Active Employees	<u>2,462</u>
	4,873

C. Contributions

The contribution rates for employees in TMRS is 7% of employee gross earnings, and the city matching percentages are 200%, both as adopted by the governing body of the city. Under the state law governing TMRS, the contribution rate for each city is determined annually by the actuary, using the Entry Age Normal (EAN) actuarial cost method. The actuarially determined rate is the estimated amount necessary to finance the cost of benefits earned by employees during the year, with an additional amount to finance any unfunded accrued liability.

Employees for the City of Arlington were required to contribute 7% of their annual gross earnings during the fiscal year. The contribution rates for the City of Arlington were 16.28% and 15.62% in calendar years 2014 and 2015,

respectively. The city's contributions to TMRS for the year ended September 30, 2015, were \$24,327,508 and were equal to the required contributions.

D. Net Pension Liability

The City's Net Pension Liability (NPL) was measured as of December 31, 2014, and the Total Pension Liability (TPL) used to calculate the Net Pension Liability was determined by an actuarial valuation as of that date.

Actuarial assumptions:

The Total Pension Liability in the December 31, 2014 actuarial valuation was determined using the following actuarial assumptions:

Inflation	3% per year
Overall payroll growth	3% per year
Investment Rate of Return	7%, net of pension plan investment expense, including inflation

Salary increases were based on a service-related table. Mortality rates for active members, retirees, and beneficiaries were based on the gender-distinct RP2000 Combined Healthy Mortality Table, with male rates multiplied by 109% and female rates multiplied by 103%. The rates are projected on a fully generational basis by scale BB to account for future mortality improvements. For disabled annuitants, the gender-distinct RP2000 Disabled Retiree Mortality Table is used, with slight adjustments.

Actuarial assumptions used in the December 31, 2014, valuation were based on the results of actuarial experience studies. The experience study in TMRS was for the period January 1, 2006 through December 31, 2009, first used in the December 31, 2010 valuation. Healthy post-retirement mortality rates and annuity purchase rates were updated based on a Mortality Experience Investigation Study covering 2009 through 2011, and dated December 31, 2013. These assumptions were first used in the December 31, 2013 valuation along with a change to the Entry Age Normal (EAN) actuarial cost method. Assumptions are reviewed annually. No additional changes were made for the 2014 valuation.

The long-term expected rate of return on pension plan investments is 7.0%. The pension plan's policy in regard to the allocation of invested assets is established and may be amended by the TMRS Board of Trustees. Plan assets are managed on a total return basis with an emphasis on both capital appreciation as well as the production of income, in order to satisfy the short-term and long-term funding needs of TMRS.

The long-term expected rate of return on pension plan investments was determined using a building-block method in which best estimate ranges of expected future real rates of return (expected returns, net of pension plan investment expense and inflation) are developed for each major asset class. These ranges are combined to produce the long-term expected rate of return by weighting the expected future real rates of return by the target asset allocation percentage and by adding expected inflation. The target allocation and best estimates of arithmetic real rates of return for each major asset class are summarized in the following table:

		Long-Term Expected Real Rate of Return
Asset Class	Target Allocation	(Arithmetic)
Domestic Equity	17.5%	4.80%
International Equity	17.5%	6.05%
Core Fixed Income	30.0%	1.50%
Non-Core Fixed Income	10.0%	3.50%
Real Return	5.0%	1.75%
Real Estate	10.0%	5.25%
Absolute Return	5.0%	4.25%
Private Equity	5.0%	8.50%
Total	100.0%	

Discount Rate:

The discount rate used to measure the Total Pension Liability was 7.0%. The projection of cash flows used to determine the discount rate assumed that employee and employer contributions will be made at the rates specified in statute. Based on that assumption, the pension plan's Fiduciary Net Position was projected to be available to make all projected future benefit payments of current active and inactive employees. Therefore, the long-term expected rate of return on pension plan investments was applied to all periods of projected benefit payments to determine the Total Pension Liability.

Changes in the Net Pension Liability

	Total Pension	Plan Fiduciary	Net Pension
	Liability	Net Position	Liability
	(a)	(b)	(a) - (b)
Balance at 12/31/2013	\$1,003,238,111	\$ 894,699,665	\$ 108,538,446
Changes for the year:			
Service cost	22,819,492	-	22,819,492
Interest	69,393,550	-	69,393,550
Change of benefit terms	-	-	-
Difference between expected and actual experience	(10,846,092)	-	(10,846,092)
Changes of assumptions	-	-	-
Contributions - employer	-	24,198,117	(24,198,117)
Contributions - employee	-	10,501,146	(10,501,146)
Net investment income	-	51,180,304	(51,180,304)
Benefit payments, including refunds of employee contributions	(46,622,851)	(46,622,851)	-
Administrative expense	-	(534,366)	534,366
Other changes	-	(43,934)	43,934
Net changes	34,744,099	38,678,416	(3,934,317)
Balance at 12/31/14	\$ 1,037,982,210	\$ 933,378,081	\$ 104,604,129

Plan fiduciary net position as a percentage of the total pension liability
Covered-employee payroll
Net pension liability as a percentage of covered employee payroll

89.92% \$ 149,837,550 69.81%

Sensitivity of the Net Pension Liability to Changes in the Discount Rate

The following presents the net pension liability of the City, calculated using the discount rate of 7.0%, as well as what the City's net pension liability would be if it were calculated using a discount rate that is 1-percentage-point lower (6.0%) or 1-percentage-point higher (8.0%) than the current rate:

	Discount Rate		D	iscount Rate	D	iscount Rate
		(6.0%)		(7.0%)		(8.0%)
City's net pension liability	\$	253,083,001	\$	104,604,129	\$	(16,991,323)

Pension Plan Fiduciary Net Position

Detailed information about the pension plan's Fiduciary Net Position is available in a separately-issued TMRS financial report. That report may be obtained on the internet at <u>www.tmrs.com</u>

E. Pension Expense and Deferred Outflows of Resources and Deferred Inflows of Resources Related to Pensions

For the year ended September 30, 2015, the city recognized pension expense of \$19,751,515.

At September 30, 2015, the city reported deferred outflows of resources and deferred inflows of resources related to pensions from the following sources:

	Deferred Outflow of	Deferred Inflow of
	Resources	Resources
Differences between expected and actual economic experience	\$ -	\$8,646,653
Changes in actuarial assumptions	-	-
Difference between projected and actual investment earnings	9,158,938	-
Contributions subsequent to the measurement date	17,217,349	-
Total	\$26,376,287	\$8,646,653

\$17,217,349 reported as deferred outflows of resources related to pensions resulting from contributions subsequent to the measurement date will be recognized as a reduction of the net pension liability for the year ending September 30, 2015. Other amounts reported as deferred outflows and inflows of resources related to pensions will be recognized in pension expense as follows:

Year Ended December 31:

2016	\$ 90,296
2017	\$ 90,296
2018	\$ 90,296
2019	\$ 241,397
2020	\$ -
Thereafter	\$ -
Total	\$ 512,285

Pursuant to the TMRS policy of conducting experience studies every four years, the TMRS Board at their July 31, 2015 meeting determined they would be changing certain actuarial assumptions including reducing the long term expected rate of return from the current 7.00% to 6.75% and changing the inflation assumption from 3.00% to 2.50%. Reduction of expected investment return and related discount rate will increase projected pension liabilities. Reducing the inflation assumption reduces liabilities as future annuity levels and future cost of living adjustments are not projected to be as large as originally projected. While the actual impact on the City's valuation for December 31, 2015 is not known, the City does expect some downward pressure on its funded status and upward pressure on its 2017 actuarially determined contribution (ADC) due to this change.

Part-Time, Seasonal and Temporary Employees Deferred Income Plan

The Part-Time, Seasonal and Temporary Employees Deferred Income Plan (PSTDIP) provides a retirement benefit for those employees not eligible to participate in the Texas Municipal Retirement System. PSTDIP issues standalone financial statements that can be obtained from the City of Arlington at 101 S. Mesquite Street, Suite 800, Arlington, TX 76010.

Plan Description

Plan administration. The City's Retirement Committee administers the Part-time, Seasonal and Temporary Employees Deferred Income Plan (PSTDIP) – a single-employer defined benefit pension plan that provides benefits for all part-time, seasonal and temporary employees. Management of the PSTDIP is vested in the City's Retirement Committee consists of an odd number of persons, but not less than three, that are determined and appointed by the City acting through City Council. The Committee includes the Director of Human Resources appointed as Chair, the Chief Financial Officer, and a representative of the City Manager's Office. The Committee meets on a quarterly basis and has final approval for all administrative actions.

Plan membership. As of June 30, 2015 pension plan membership consisted of the following:

Inactive plan members or beneficiaries currently receiving benefits	9
Inactive plan members entitled to but not yet receiving benefits	3,733
Active plan members	666
	4.408

Benefits. PSTDIP provides retirement, disability and death benefits for part-time, seasonal and temporary employees. Monthly retirement benefits for plan members are calculated as the lesser of a) a life annuity with an actuarial equivalent value equal to 2.5 times employee contributions with interest, or b) average compensation times the percentage of average pay times credited service not in excess of 30. Average compensation is determined by dividing the sum of monthly compensation by the months of credited service earned prior to termination. Percentage of average pay ranges from 1.5 percent to 2.0 percent based on number of months of credited service. A plan member is eligible to retire upon attaining age 65. If an employee is terminated by reason of total and permanent disability, the employee will be eligible for a life only annuity in an amount actuarially equivalent to a lump sum payment equal to 2.5 time employee contributions with interest. With approval of the Retirement Committee, the disability retirement pension shall be paid as a lump sum in lieu of a life annuity. Death benefits are the same as for disability.

Contributions. The Retirement Committee establishes rates based on an actuarially determined rate recommended by an independent actuary. The actuarially determined rate is the estimated amount necessary to finance the cost of benefits earned by plan members during the year. The City is required to contribute the difference between the actuarially determined rate and the contribution rate of plan members. For the year ended June 30, 2015, the active member average contribution rate was 3.0 percent of annual pay and the City's average contribution rate was 0.8 percent of annual payroll.

Fiscal Year Ending June 30,	Det	tuarially ermined tribution	-	Actual tribution	Defic	bution tiency tess)	Covered Payroll	Actual Contribution as a % of Covered Payroll
2014	\$	21,324	\$	21,324	\$	-	\$2,791,558	0.8%
2015		22,419		22,419		-	2,849,197	0.8%

Investments

Investment policy. The pension plan's policy in regard to the allocation of invested assets is established and may be amended by the Retirement Committee. It is the policy of the Committee to pursue an investment strategy with the primary focus on current income generation and capital preservation while allowing for modest consideration for capital growth. The majority of assets are to be held in fixed income securities or other income producing investments with moderate levels of principal volatility. The following was the Committee's adopted asset allocation policy as of June 30, 2015:

Asset Class	Target Allocation
Equity	20%
Fixed-Income	77%
Cash (or equivalents)	3%

Rate of return. For the year ended June 30, 2015, the annual money-weighted rate of return on pension plan investments, net of pension plan expense was 1.73 percent. For all assets, a total return is calculated (including market value appreciation or depreciation, plus interest and dividends). The monthly rates of return are then geometrically linked.

Net Pension Asset of the City

The components of the net pension asset of the City at June 30, 2015 were as follows:

Total pension liability	\$ 2,311,103
Plan fiduciary net position	(2,681,047)
City's net pension asset	<u>\$ (369,944)</u>
Plan fiduciary net position as a percentage	
of the total pension liability	116.0%

Actuarial Assumption. The total pension liability was determined by an actuarial valuation as of June 30, 2015, using the following actuarial assumptions, applied to all periods included in the measurement:

Inflation	3.0 percent
Salary increases	3.5 percent
Investment rate of return	5.5 percent

Mortality rates were based on the RP-2000 Mortality Table projected to 2003 with Scale AA.

The long-term expected rate of return on pension plan investments was determined using a building-block method in which best-estimate ranges of expected future real rates of return (expected returns, net of pension plan investment expense and inflation) are developed for each major asset class. These ranges are combined to produce the long-term expected rate of return by weighting the expected future real rates of return by the target asset allocation percentage and by adding expected inflation. Best estimates of arithmetic real rates of return for each major asset class included in the pension plan's target asset allocation as of June 30, 2015 (see the discussion of the pension plan's investment policy) are summarized in the following table:

Asset Class	Long-term Expected Real Rate of Return
Cash & Cash Equivalents	0.00%
Fixed Income	0.64%
Domestic Large Cap Equity	5.43%
Domestic Mid Cap Equity	6.22%
Domestic Small Cap Equity	6.74%
International Developed Equity	5.31%
International Emerging Equity	7.17%

Discount rate. A single discount rate of 5.5 percent was used to measure the total pension liability as of June 30, 2015. This single discount rate was based on the expected rate of return on pension plan investments of 5.5 percent and a municipal bond rate of 3.8 percent (based on the Bond Buyer 20-year Municipal Bond Index as of June 30, 2015). The projection of cash flows used to determine the discount rate assumed the plan member contributions will be made at the current contribution rate and the City contributions will be made at rates equal to the difference between actuarially determined contribution rates and the member rate. Based on those assumptions, the pension plan's fiduciary net position and the future contributions were sufficient to finance the future benefit payments for current plan members. Therefore, the long-term expected rate of return on pension plan investments was applied to all periods of projected benefit payments to determine the total pension liability.

Sensitivity of the net pension asset to changes in the discount rate. The following presents the net pension asset of the City, calculated using the discount rate of 5.5 percent, as well as what the City's net pension asset would be if it were calculated using a discount rate that is 1 percentage point lower (4.5 percent) or 1 percentage point higher (6.5 percent) than the current rate:

	1% Decrease	Current Discount	1% Increase
	(4.5%)	Rate (5.5%)	(6.5%)
City's net pension asset	\$171,829	\$369,944	\$534,708

The actuarial assumptions used in the July 1, 2015 actuarial valuation included were (a) 5.50 percent investment return, (b) no inflation rate adjustment, and (c) 3.50 percent salary increases. The accrual basis of accounting is utilized by the PDIT fund. Plan member contributions are recognized in the period in which the contributions are due. Employer contributions are recognized when due and the employer has made a formal commitment to provide the contributions. Benefits and refunds are recognized when due and payable in accordance with the terms of the plan. Administrative costs of the plan are financed through investment earnings. Cash and cash equivalents are stated at cost that approximates fair value. Investments are stated at the approximate value of the financial asset based on either the month end price, the last available price, or the last available activity. Because the assets of the plan exceed the actuarial liability, amortization of the unfunded liability is discontinued and the contribution required for the plan was developed under the aggregate cost method. This method does not identify or separately amortize unfunded actuarial accrued liabilities; the information presented is intended to serve as a surrogate for the funded status and funding progress of the plan.

Thrift Savings Plan

All full-time City employees may participate in the Thrift Savings Plan (the "Thrift"), a single-employer defined contribution plan administered by the Retirement Committee at the City. The plan provisions and contribution savings are adopted and amended by the City Council, within the options available in the federal statutes governing Internal Revenue Code, section 401(k). This voluntary IRS Code 401(k) plan allows all full-time City employees to contribute between 1 percent to 10 percent of their salary with the City matching the first 6 percent of employee contributions at 50 cents to the dollar. Partial vesting of employer contributions begins after three years of participation with full vesting taking place after six years of participation. At September 30, 2015, the Thrift plan was fully funded and the fair market value of plan assets, including accrued interest, was \$160,134,000.

The City's total payroll during fiscal 2015 was \$158,843,000. The current year contribution was calculated based on a covered payroll of \$102,331,000, resulting in a required and actual employer contribution of \$2,761,000 and actual employee contributions of \$6,609,000. The employer contribution represents 2.70 percent of the covered payroll. The employee contribution represents approximately 6.5 percent of the covered payroll.

There were no material changes to the Thrift plan during fiscal 2015. There were no related-party transactions. The Thrift Plan does not issue separate stand-alone financial statements.

The Thrift Savings Plan does not issue separate GAAP financial reports. Its financial statements are presented below as of and for the year-ended September 30, 2015. (amounts in thousands):

ASSETS	
Investments	160,220
Total Assets	\$ 160,220
LIABILITIES	
Retired City mgr 401(k) plan payable	86
Total Liabilities	86
NET POSITION	
Held in trust for pension benefits	160,083
Assigned pension trust	51
Total Net Position	\$ 160,134

Changes in Net Position Thrift Savings Plan

ADDITIONS		
Employer contributions	\$	2,761
Employee contributions		6,609
Net appreciation in fair value of investments		3,624
Other additions		2
		12,996
DEDUCTIONS		
Benefits		13,424
Plan administration		104
Other deductions		58
		13,586
Decrease in Net Position		(590)
Net Position, October 1	1	60,724
Net Position, September 30	\$ 1	.60,134

City contributions for the above plans for the year ended September 30, 2015, are as follows (amounts in thousands):

TMRS	\$24,050
THRIFT	2,761
PTDIT	20
	<u>\$26,831</u>

7. OTHER POST EMPLOYMENT BENEFITS

Disability Income Plan

Effective October 1, 1992, the City began providing active employees with disability insurance through a policy obtained from a commercial carrier. Previously, all City employees had participated in a Disability Income Plan (DIP), a single-employer other postemployment benefit disability plan, which had been funded by actuarially determined contributions. This plan had been accounted for in the DIP fund. Benefits to employees who were disabled while participating under the previous plan will continue to be paid from the remaining assets of the DIP fund, a fiduciary fund of the City.

Summary of Significant Accounting Policies

Basis of Accounting. DIP's financial statements are prepared using the accrual basis of accounting. Employer contributions to the plan are recognized when due and the employer has made a formal commitment to provide the contributions. Benefits are recognized when due and payable in accordance with the terms of the plan.

Method Used to Value Investments. Cash and cash-like investments with original maturity dates less than one year are stated at cost that approximates fair value. Investments are stated at fair value based on either the month end price, the last available price or the last available activity.

Plan Description and Contribution Information Membership of the plan consisted of the following at July 1, 2015, the date of the latest actuarial valuation:

Retirees and beneficiaries receiving benefits: 16

Plan Description. DIP is a single-employer defined benefit disability income plan that covers the employees of the City. The plan originally provided in-service death benefits and long term disability benefits commencing upon disablement. The plan was amended to eliminate the in-service death benefit and to start disability payments at age 65. The plan contemplates that long term disability benefits will be provided through a separate LTD insurance contract prior to age 65. The retired life liability for current disabled employees (many of whom are under age 65) is retained under the plan.

Contributions. The retirement committee of the City has the authority to establish and amend contribution requirements of the plan. The City's contribution is determined through an actuarial valuation. For the year ended September 30, 2015, the City contributed \$65,000 to the plan. Administrative costs of DIP are financed through investment earnings.

Funded Status and Funding Progress

Actuarial valuations of an ongoing plan involve estimates of the value of reported amounts and assumptions about the probability of occurrence of events far into the future. Examples include assumptions about future employment and mortality. Actuarially determined amounts are subject to continual revision as actual results are compared with past expectations and new estimates are made about the future. The schedule of funding progress, presented as required supplementary information following the notes to the financial statements, presents multiyear trend information about whether the actuarial values of plan assets are increasing or decreasing over time relative to the actuarial accrued liabilities for benefits.

As of July 1, 2015, the most recent actuarial valuation date, the plan was 85.9 percent funded. The actuarial accrued liability for benefits was \$1,588,266, and the actuarial value of assets was \$1,364,432, resulting in an unfunded actuarial accrued liability (UAAL) of \$223,834.

The accompanying schedule of employer contributions present trend information about the amounts contributed to the plan by employers in comparison to the ARC, an amount that is actuarially determined in accordance with the parameters of GASB Statement 43. The ARC represents a level of funding that, if paid on an ongoing basis, is projected to cover the normal cost for each year and amortize any unfunded actuarial liabilities (or funding excess) over a period not to exceed thirty years.

Projections of benefits for financial reporting purposes are based on the substantive plan, (the plan as understood by the employer and plan members) and include the types of benefits provided at the time of each valuation and the historical pattern of sharing of benefit costs between the employer and plan members to that point. The actuarial methods and assumptions used include techniques that are designed to reduce the effects of short-term volatility in actuarial accrued liabilities and the actuarial value of assets, consistent with the long term perspective of the calculations. Additional information as of the latest actuarial valuation follows:

Valuation date	7/1/2015
Actuarial cost method	Entry age normal
Amortization method	Level dollar amortization
Remaining amortization period	8 years (closed)
Asset valuation method	Market value
Actuarial assumptions:	
Investment rate of return	5.5 percent
Inflation rate	3.0 percent

Funding Policy. The retirement committee of the City has the authority to establish and amend contribution requirements of the plan. The City fully funds the required contributions each year.

Annual OPEB Cost and Net OPEB Obligation. The City's annual other postemployment benefit (OPEB) cost (expense) is calculated based on the annual required contribution of the employer (ARC), an amount actuarially determined in accordance with the parameters of GASB Statement 45. The ARC represents a level of funding that, if paid on an ongoing basis, is projected to cover normal cost each year and amortize any unfunded actuarial

liabilities (or funding excess) over a period not to exceed thirty years. The following table shows the components of the City's annual OPEB cost for the year, the amount actually contributed to the plan, and changes in the City's net OPEB asset (dollar amounts in thousands):

Annual required contribution	\$ 66
Interest on net OPEB asset	(28)
Adjustment to annual required contribution	79
Annual OPEB cost (expense)	117
Contributions made	(65)
Decrease in net OPEB asset	52
Net OPEB asset - beginning of year	 (511)
Net OPEB asset - end of year	\$ (459)

The City's annual OPEB cost, the percentage of annual OPEB cost contributed to the plan, and the net OPEB asset for 2015 and the six preceding years are as follows:

Ending	<u>Cost</u>	Contribution	(Asset)	
9/30/15 9/30/14 9/30/13	\$117,000 \$119,000 \$120,000	55.60% 94.10% 206.70%	\$ \$	(459,000) (511,000) (518,000)
9/30/12	\$283,000	126.10%	\$	()
9/30/11 9/30/10	\$249,000 \$305,000	149.80% 127.21%	\$ \$	(316,000) (192,000)
9/30/09	\$358,000	142.25%	\$	
9/30/08	\$364,000	100.00%		-

In September of 2012, the City amended the Disability Income Plan to limit benefit eligibility to:

- a. Former employees who were receiving disability income from the trust as of September 18, 2012, and
- b. Former employees who, as of September 18, 2012, were receiving benefits from the City's Long Term Disability (LTD) plan and were in active service prior to January 1, 1993.

Because the amendment closed the plan to any future disabled employees, there is no longer any liability attributable to the City's active employees.

DIP does not issue separate GAAP financial reports. Its financial statements are presented below as of September 30, 2015 (in thousands):

Net Position		
Assets		
Investments	\$:	1,322
Total assets		1,322
Net position, held in trust for		
Other postemployment benefits	<u>\$</u> :	1,322
Changes in Net Position		
Additions		
Employer contributions	\$	65
Net appreciation in fair value		
Of investments		24
Total additions	\$	89
Deductions		
Benefits		(150)
Plan Administration		(16)
Total deductions		(166)
Increase in net position		(77)
Net position, October 1, 2014	· ·	L,399
Net position, September 30, 2015	Şź	1,322

Retiree Health Insurance

The City of Arlington administers a single-employer self-funded health care plan. The plan provides post-retirement health care benefits to eligible retirees and their dependents.

To be eligible for retiree health insurance, an employee must be eligible to retire from the City of Arlington based upon the policies and requirements of the Texas Municipal Retirement System ("TMRS") and elect to retire at the time of separation from the City. If a retiree has coverage through another employer, they must waive the City retiree coverage until the employer based coverage terminates. As of July 1, 2015, there were 936 retired employees who met this requirement.

An employee may retire from the City based on one of the following circumstances: (1) the employee becomes eligible and elects to retire under the Texas Municipal Retirement System (TMRS) after either 20 years of service credit at any age, or after a minimum of five years of service at age 60; (2) the employee becomes eligible and elects to retire under the provisions of TMRS relating to disability retirement.

A Retiree may be eligible for insurance benefits that include: medical, dental, and vision benefits, regardless of the number of years worked for the City. However, to be eligible for a contribution from the City toward medical insurance, the Retiree must meet all of the following requirements:

- Be a minimum of age 50 and have a minimum of 10 years of full-time service with the City of Arlington and age plus years of service with the City must equal at least 70.
- Elect to receive their TMRS pension at the time of separation from the City of Arlington.
- Be hired/re-hired OR transferred to a Full-time status prior to January 1, 2006.

Retiree Health Insurance City Contributions

The City's contribution toward Retiree health insurance premiums is based upon five criteria: Date of Hire, Re-hire, or Full-time Status; Years of Full-time Service with the City of Arlington; Age; Election of TMRS Pension; and Date of Retirement.

- Retirees who were hired/re-hired or transferred into a full-time status prior to 1/1/2006 have a City contribution based on their years of eligible service with the City. Retirees who were hired/re-hired or transferred into a full-time status after 1/1/2006 have no City contribution; however they may elect to pay the full cost and remain on the City's health plan.
- 2. Retirees who are TMRS eligible and elect a pension, are a minimum of age 50 and have 10 years of fulltime service with the City of Arlington are eligible for a City contribution if hired, re-hired, or transferred into a full-time status prior to 1/1/2006.
- 3. Retirees who are TMRS eligible, have elected a pension but have less than 10 years of full-time service with the City of Arlington are not eligible for the City contribution, but may elect insurance benefits and pay the full premium.
- 4. Retirees who retired prior to 1/1/2008 have a City contribution toward their dependent's health coverage. Retirees who are retiring after 1/1/2008 do not have a contribution toward their dependent's health care.
- Effective January 1, 2014, the City's retiree contribution was changed to a flat rate based on date of retirement. The contribution for retirees over the age of 65 has \$50 of the contribution designated for Medicare pharmacy coverage.

Funding Policy. The City Council through the budget process has the authority to establish and amend contribution requirements of the plan. Currently the plan is funded on a pay-as-you-go basis.

Annual OPEB Cost and Net OPEB Obligation. The City's annual other postemployment benefit (OPEB) cost (expense) is calculated based on the annual required contribution of the employer (ARC), an amount actuarially determined in accordance with the parameters of GASB Statement 45. The ARC represents a level of funding that, if paid on an ongoing basis, is projected to cover normal cost each year and amortize any unfunded actuarial liabilities (or funding excess) over a period not to exceed thirty years.

The following table shows the components of the City's annual OPEB cost for the year, the amount actually contributed to the plan, and changes in the City's net OPEB obligation (dollar amounts in thousands):

Annual required contribution	\$ 8,505
Interest on net OPEB Obligation	1,513
Adjustment to annual required contribution	 (2,020)
Annual OPEB cost (expense)	7,998
Contributions made	 (5,011)
Increase in net OPEB obligation	2,987
Net OPEB obligation – beginning of year	 33,633
Net OPEB obligation – end of year	\$ 36,620

The City's annual OPEB cost, the percentage of annual OPEB cost contributed to the plan, and the net OPEB obligation for 2015 and the six preceding years are as follows (dollar amounts in thousands):

Ending	<u>Cost</u>	Contribution	<u>Ob</u>	ligation
9/30/15	\$ 7,998	62.50%	\$	36,620
9/30/14	\$ 8,366	59.31%	\$	33,633
9/30/13	\$ 8,723	65.31%	\$	30,229
9/30/12	\$ 12,133	46.66%	\$	27,203
9/30/11	\$ 8,379	56.14%	\$	20,731

Funded Status and Funding Progress. As of July 1, 2015, the most recent actuarial valuation date, the plan was zero percent funded. The actuarial accrued liability for benefits was \$101.3 million, and the actuarial value of assets was zero, resulting in an unfunded actuarial accrued liability (UAAL) of \$101.3 million. The covered payroll (annual

payroll of active employees covered by the plan) was \$138.2 million, and the ratio of the UAAL to the covered payroll was 73.3 percent.

Actuarial valuations of an ongoing plan involve estimates of the value of reported amounts and assumptions about the probability of occurrence of events far into the future. Examples include assumptions about future employment, mortality and the healthcare cost trend. Amounts determined regarding the funded status of the plan and the annual required contributions of the employer are subject to continual revision as actual results are compared with past expectations and new estimates are made about the future. The schedule of funding progress, presented as required supplementary information following the notes to the financial statements, presents multiyear trend information about whether the actuarial value of plan assets is increasing or decreasing over time relative to the actuarial accrued liabilities for benefits.

Actuarial Methods and Assumptions. Projections of benefits for financial reporting purposes are based on the substantive plan, (the plan as understood by the employer and plan members) and include the types of benefits provided at the time of each valuation and the historical pattern of sharing of benefit costs between the employer and plan members to that point. The actuarial methods and assumptions used include techniques that are designed to reduce the effects of short-term volatility in actuarial accrued liabilities and the actuarial value of assets, consistent with the long term perspective of the calculations.

Valuation date	7/1/2015
Investment rate of return	4.5% per annum, net of expenses
Actuarial cost method	Projected Unit Credit
amortization method	Level dollar, open
Remaining amortization period	30 years
Healthcare Cost trend rate - medical	7.25% initial (2015)
	4.5% ultimate (2030)
Inflation rate	4.00%

Supplemental Death Benefits Plan

Plan Description. The City of Arlington contributes to the Supplemental Death Benefit Fund (SDBF), a cost-sharing multiple-employer defined benefit group term life insurance plan operated by TMRS. This is a separate trust administered by the TMRS Board of Trustees. SDBF provides a death benefit of \$7,500 for retirees. TMRS issues a publicly available financial report that includes financial statements and required supplementary information for SDBF. That report may be obtained from the TMRS website at <u>www.TMRS.com</u>.

Funding Policy. Contribution requirements of the participating employers are established and may be amended by the TMRS Board of Trustees. The City is required to contribute at a rate assessed each year by the TMRS Board of Trustees, currently .15 percent of covered payroll. The TMRS Board of Trustees sets the employer contribution rate based on the mortality and service experience of all employees covered by the plan and the demographics specific to the workforce of the City. There is a one-year delay between the actuarial valuation that serves as the basis for the employer contribution rate and the calendar year when the rate goes into effect. Contributions are made monthly based on covered payroll of employee members of the City. Contributions are utilized to fund active member deaths on a pay-as-you-go basis. Any excess contributions over payments then become net position available for OPEB. The City's contributions to SDBF for the years ended September 30, 2015, 2014, and 2013, were \$230,122, \$181,872, and \$207,493, respectively, which equaled the required contributions each year.

8. DEBT AND LIABILITIES

General Obligation Bonds

On May 15, 2015, the City issued Permanent Improvement Bonds, Series 2015A of \$32,005,000 with an interest rate of 2.00 to 5.0 percent and serial maturities on August 15 from 2016 through 2035. Interest on the bonds is due every February and August 15, beginning August 15, 2015. The bonds were issued for designing, developing, constructing, improving, extending and expanding streets, thoroughfares, sidewalks, bridges and other public ways

of the City, including street lighting, right-of-way protection, and related storm drainage improvements; and acquiring rights-of-way in connection therewith; acquiring, developing, renovating, and improving parks and open spaces for park and recreation purposes in and for the City; designing, constructing, reconstructing, improving, renovating, expanding, equipping and furnishing firefighting facilities, including fire station facilities and administrative facilities; designing, constructing, improving, renovating, expanding, equipping, and furnishing libraries and related facilities, including the acquisition of land therefor; and paying the costs of issuing the 2015A Bonds. Total interest requirements for the Series 2015A bonds at a rate from 2.00 to 5.00 percent is \$12,148,883 in the aggregate.

In May 2015, the City issued \$36,845,000 in Permanent Improvement Refunding Bonds, Series 2015B for the purpose of refunding a portion of the City's outstanding debt, and paying the cost of issuing the 2015B bonds. The Series B bonds mature on August 15 over a period from 2017 to 2027. Interest is payable February 15 and August 15 of each year commencing August 15, 2015. Total interest requirements for the Series B bonds at a rate from 2.50 to 5.00 is \$6,795,894 in the aggregate. The refunding was undertaken to achieve a present value savings on debt service payments of 3,317,279.

General obligation bonds currently outstanding are as follows (amounts in thousands):

Purpose	Interest Rates	Amount
Governmental activities	2.00-5.50%	\$ 116,775
Governmental activities - refunding	1.0-5.000%	139,290
Total Governmental		\$ 256,065

Annual debt service requirements to maturity for general obligation bonds are as follows (amounts in thousands):

	G	Governmental Activities, General Obligation				
Year Ending						
September 30		Principal		Interest		
2016	\$	26,245	\$	9,564		
2017		26,110		8,528		
2018		23,085		7,720		
2019		21,670		6,825		
2020		18,785		5 <i>,</i> 987		
2021-2025		72,445		20,240		
2026-2030		49,880		8,199		
2031-2035		17,845		1,551		
	\$	256,065	\$	68,614		

General obligation debt authorized and unissued as of September 30, 2015, amounted to \$261,249,000.

Certificates of Obligation

Annual debt service requirements to maturity for certificates of obligation of the primary government are as follows (amounts in thousands):

	Gove	Governmental Activities, Certificates of Obligation					
Year Ending							
September 30		Principal		Interest			
2016	\$	5,740	\$	2,896			
2017		4,105		2,695			
2018		3,065		2,522			
2019		3,130		2,371			
2020		3,180		2,232			
2021-2025		16,955		8,796			
2026-2030		18,415		4,968			
2031-2035		12,935		1,238			
	\$	67,525	\$	27,718			

Special Obligation Bonds

In 2005, the City issued \$297,990,000 Dallas Cowboys Complex Special Obligations to fund the City's share of the project costs for the Complex, including \$164,265,000 Dallas Cowboys complex Special Obligation Tax-Exempt Special Tax bonds, Series 2005B (the "Multi-Modal Bonds"). In 2008-2009, the City issued \$112,185,000, Series 2008, and \$62,820,000, Series 2009, in Special Tax Revenue Bonds, refunding a total of \$164,265,000 of the 2005B issue principal.

The debt service requirements of the above special obligation debt are as follows (amounts in thousands):

	Governmental Activities, Special Revenue					
Year Ending						
September 30		Principal		Interest		
2016	\$	1,975	\$	9,491		
2017		3,110		9,393		
2018		13,235		9,237		
2019		13,815		8,618		
2020		14,455		7,971		
2021-2025		85,430		27,771		
2026-2030		51,495		4,886		
	\$	183,515	\$	77,367		

The City has pledged revenues consisting of one-half cent sales tax, two percent hotel occupancy tax, five percent car rental tax, stadium base rental revenue of \$2 million per year and five percent of any naming rights up to a maximum of \$500,000 annually to repay the Dallas Cowboys Stadium Bonds. Annual principal and interest payments are expected to require 100 percent of these revenues. Series 2005A are subject to mandatory sinking fund redemption to the extent that there are moneys on deposit available for such purpose. In 2015, the City redeemed \$2,705,000 of the 2005A Term Bonds maturing August 15, 2031, \$6,555,000 of the 2005A Term Bonds maturing August 15, 2016 and \$5,460,000 of the 2005A Term Bonds maturing August 15, 2017. The 2005A bonds have now been completely redeemed. The total principal and interest remaining to be paid on the Dallas Cowboys Stadium Bonds is \$260,882,000. Principal and interest payments and total pledged revenues for the year ended September 30, 2015 were \$18,595,000 and \$23,201,000, respectively, exclusive of the redemption.

Revenue Bonds

The City also issues bonds where the government pledges income derived from the operations of the Water and Sewer Fund or the Storm Water Utility Fund.

In fiscal year 2015, the City issued \$235,000 related to the 2008 debt issue held by the Texas Water Development Board (TWDB) as part of the TWDB Clean and Drinking Water Programs. The City also drew down \$128,347 related to previously issued 2014 TWDB Clean Water Debt. Funds from the 2014 debt are held in escrow until the City requests a drawdown of funds for a specific purpose. This brings the total outstanding TWDB balance to \$38,185,000. These bonds will mature June 2016 to June 2034 at interest rates from 0.0 to 3.25 percent.

In May 2015, the City issued \$18,240,000 in Water and Wastewater System Revenue Bonds, Series 2015A. Proceeds from the sale of these bonds will be used to provide funds to improve and extend the System and to pay cost of issuance associated with the Bonds. These bonds mature June 1 over a period from 2016 to 2035. Interest, at a rate of 2.00 to 5.00 percent, is \$6,783,543 in the aggregate.

In May 2015 the City issued \$11,910,000 in Water and Wastewater System Revenue Refunding Bonds, Series 2015B for the purpose to provide funds to refund certain outstanding obligations and to pay costs of issuance associated with the sale of the bonds. The bonds mature on June 1 over a period from 2018 to 2027. Interest is payable June 1 and December 1 of each year, commencing December 1, 2015. Total interest requirements for these bonds at a rate from 2.00 to 5.00 percent is \$3,408,150 in the aggregate. The refunding was undertaken to achieve a present value savings on debt service payments of \$596,170. The difference between the reacquisition price and the carrying amount of the debt resulted in a loss of \$894,914 which has been recorded in the Proprietary Funds financial statements.

				Bu	usiness	Activ	/ities				
				W	/ater/W	aste	water				
Year Ending	Water/	'Wast	ewater		τv	/DB		S	torm Wa	ater	Utility
September 30	Principal	Ir	nterest	Pri	ncipal	Inte	erest	Pri	ncipal	Inte	erest
2016	\$ 9,1	00 \$	\$ 3,541	\$	2,770	\$	811	\$	1,280	\$	874
2017	8,4	55	3,273		2,770		781		1,280		822
2018	8,4	30	2,970		2,770		737		1,280		771
2019	8,0	00	2,666		2,770		690		1,280		720
2020	8,0	45	2,378		2,770		639		1,280		656
2021-2025	29,1	25	8,021		13,825		2,296		6,400		2,473
2026-2030	19,0	30	3,654		9,830		623		6,400		1,098
2031-2035	10,2	05	929		680		33		1,280		58
	\$ 100,3	90 ;	\$ 27,432	\$	38,185	\$	6,610	\$	20,480	\$	7,472

The revenue bond debt service requirements to maturity are as follows (amounts in thousands):

Net revenues of the City's water operations have been pledged for repayment of the City's revenue bonds. The amount of the pledge is equal to the remaining outstanding debt service requirements for these bonds, which were all originally issued to provide funding for construction of the water and wastewater systems. The pledge continues for the life of the bonds. For the year ended September 30, 2015, net pledged revenues for the water enterprise fund were \$44,235,000 and debt service on the revenue bonds was \$12,681,000. The same pledge for repayment applies to the City's Storm Water Utility revenue of \$9,192,000 for the bonds issued in fiscal year 2015.

(aniounts expressed in thousands).	10/1/2014	Increases	Reductions	9/30/2015	Due Within One Year
Governmental activities:					
General obligation debt	\$ 244,975	\$ 68,849	\$ (57,760)	\$ 256,064	\$ 26,245
Certificates of obligation	80,340	-	(12,815)	67,525	5,740
Special tax revenue debt	206,305	-	(22,790)	183,515	1,975
Premium on general bonds	7,222	4,467	(2,320)	9,369	-
Premium on special bonds	4,071	-	(274)	3,797	-
Discount on special bonds	(2,549)		286	(2,263)	
Net governmental bonds payable	540,364	73,316	(95,673)	518,007	33,960
Compensated absences	27,513	2,089	(1,374)	28,228	1,445
Claims	8,479	5,065	(4,499)	9,045	4,309
Landfill Closure	7,208	495	-	7,703	-
Net other post-employ benefit oblg.	33,633	2,987	-	36,620	-
Net pension liability*	101,017	-	(3,662)	97,355	-
Capital lease		10,814	(954)	9,860	996
Total governmental long-term					
liabilities	\$ 718,214	\$ 94,766	\$ (106,162)	\$ 706,818	\$ 40,710
Business-type activities:					
Water and sewer bonds	\$ 131,730	\$ 30,385	\$ (23,540)	\$ 138,575	\$ 10,263
Premium on water and sewer bonds	1,576	1,790	(530)	2,836	-
Storm water utility bonds	21,760	-	(1,280)	20,480	1,280
Premium on storm water utility bonds	842		(94)	748	
Net water and sewer bonds payable	155,908	32,175	(25,444)	162,639	11,543
Compensated Absences	2,001	196	(139)	2,058	152
Net pension liability* Total business-type long term	7,522		(273)	7,249	
liabilities	\$ 165,431	\$ 32,371	<u>\$ (25,856)</u>	\$ 171,946	\$ 11,695

The following is a summary of long-term liability transactions of the City for the year ended September 30, 2015 (amounts expressed in thousands):

*as restated

9. PRIOR YEAR BOND REFUNDINGS

In FY15 and In prior years, the City legally defeased certain general obligation, revenue, and other bonds by placing cash and/or proceeds of refunding bond issues in an irrevocable trust to provide for all future debt service payments on the refunded bonds. Accordingly, the trust account assets and the liability for the defeased bonds are not included in the City's report. As of September 30, 2015, previously defeased debt still outstanding amounted to \$27,865,000.

Following are the schedules of refunded obligations (amounts in thousands):

Bonds	Original	Interest	Amount
	Maturity	Rate	Refunded
	Date		
Water & Wastewater System Revenue			
Bonds, Series 2007	6/1/2018	4.250	\$ 1,200
	6/1/2019	4.250	1,200
	6/1/2020	4.250	1,200
	6/1/2021	4.375	1,200
	6/1/2022	4.500	1,200
	6/1/2023	4.500	1,200
	6/1/2024	4.500	1,200
	6/1/2025	4.500	1,200
	6/1/2026	4.500	1,200
	6/1/2027	4.500	1,200
	- / / -		\$12,000
	Total Refunded O	hligations	\$12,000
		ongations	<u> </u>
Combination Tax and Revenue Certificates of Obligation,			
Series 2006	8/15/2017	4.200	\$ 410
Series 2000	8/15/2018	4.300	410
	8/15/2018	4.300	410
	8/15/2020	4.375	410
	8/15/2021	4.500	410
	8/15/2022	4.500	410
	8/15/2023	4.625	410
	8/15/2024	4.625	410
	8/15/2025	4.625	410
	8/15/2026	4.625	410
			\$ 4,100
Permanent Improvement Bonds,	- / /		
Series 2007	8/15/2018	4.000	\$ 905
	8/15/2019	4.125	905
	8/15/2120	4.125	905
	8/15/2021	4.250	905
	8/15/2022	4.250	905
	8/15/2023	4.375	905
	8/15/2024	4.375	905
	8/15/2025	4.500	905
	8/15/2026	4.500	905
	8/15/2027	4.500	890
			\$ 9,035
Combination Tax and Revenue Certificates of Obligation			
Series 2007	8/15/2018	4.000	\$ 275
	8/15/2019	4.000	275
	8/15/2020	4.100	275
	8/15/2021	4.200	275
	8/15/2022	4.250	275
	8/15/2023	4.300	275
	8/15/2024	4.375	275
	8/15/2025	4.400	275
	8/15/2026	4.500	275
	8/15/2027	4.500	255
			\$ 2,730
	Total Refunded O	bligations	\$27,865
		0	

10. INTERFUND TRANSACTIONS

A summary of interfund receivables and payables at September 30, 2015, is as follows (amounts in thousands):

	Interfund	Interfund
<u>Fund</u>	<u>Receivables</u>	Payables
General Fund	\$4,537	\$ -
Nonmajor Funds	<u> </u>	4,537
	<u>\$4,537</u>	<u>\$4,537</u>

The General Fund receivable represents cash provided to nonmajor funds and will be reimbursed in 2016. Transfers between funds during the year were as follows (amounts in thousands):

	Transfers Out	Transfers In
Major Governmental Funds:		
General Fund	\$ 10,590	\$ 19,639
Debt Service Fund	<u> </u>	5,171
Total Major Governmental Funds	10,590	24,810
Major Enterprise Fund-Water and Sewer	14,732	-
Major Enterprise Fund-Storm Water Utility	1,803	-
Other Funds:		
Nonmajor Governmental Funds	17,860	18,431
Internal Service Funds	<u> </u>	1,744
Total All Funds	<u>\$44,985</u>	<u>\$44,985</u>

The Water and Sewer, Storm Water Utility, and Convention and Event Services transferred \$4,509,000 to the General Fund to cover their budgeted indirect costs.

The General Fund transferred \$10,205,000 to Street Maintenance Fund, Special Transportation (Handitran), Parks Performance Fund, Arlington Property Finance Authority to cover budgeted operating expenses.

The Enterprise Funds transferred \$9,701,000 to cover their budgeted operating costs.

The other General Fund transfers were to cover budgeted operating expenses in other funds.

The Debt Service Fund received transfers of \$1,430,000 from the Convention and Event Services and Water and Sewer Funds to cover debt service repayments.

11. MUNICIPAL SOLID WASTE LANDFILL CLOSURE AND POST-CLOSURE CARE COSTS

The City accounts for its landfill closure and post-closure care costs in accordance with GASB No. 18, "Accounting for Municipal Solid Waste Landfill Closure and Post-Closure Care Costs."

State and federal laws and regulations require the City to place a final cover on its municipal landfill site when it stops accepting waste and to perform certain maintenance functions at the site for thirty years after closure. Although closure and post-closure care costs will be paid only near or after the date that the landfill stops accepting waste, the City reports a portion of the closure and post-closure care costs as a liability on the Statement of Net position in each period based on landfill capacity used as of each balance sheet date. This liability is offset by an asset recorded for a trust account established for the purpose of paying the closure and post-closure costs as more fully described below. In 2014 the City received a permit for vertical expansion and to open an additional 80 acres, which increased the capacity and the life of the landfill. The \$7,703,000 reported as a landfill closure and post-closure accrued liability at September 30, 2015, represents the cumulative amount reported to date based on the use of approximately 35 percent of the estimated capacity of the landfill. The City will recognize the remaining estimated cost of closure and post-closure care of \$4,116,000 as the remaining capacity is filled. These amounts

are based on what it would cost to perform all closure and post-closure care in 2015. The City expects to close the landfill in 2065. Actual costs may change due to inflation, changes in technology, or changes in regulations.

On March 18, 2005, the City entered into a contract with Republic Waste Services of Texas, Ltd. (Republic) for a 20 year renewable operating lease of the landfill. The City received an initial payment of \$15 million; the remaining balance of deferred revenue of \$4,344,000 will be amortized over the life of the lease. Republic is responsible for the funding of monthly contributions to a trust account that will pay closure and post-closure costs as required by state and federal laws and regulations. Republic is in compliance with these requirements and at September 30, 2015, investments are held for these purposes.

12. COMMITMENTS AND CONTINGENCIES

Trinity River Authority

The City entered into a 50 year contract dated October 10, 1973, with the Trinity River Authority (TRA) whereby the TRA agrees to provide supplemental sewage treatment for consideration. Payments by the City are based on metered usage, at rates designed to charge the City a pro rata share of the TRA's annual operating and maintenance expenses, and principal and interest requirements on bonds issued by the TRA.

Grant Audits

The City receives federal and state grants for specific purposes that are subject to review and audit by the grantor agencies. Such audits could lead to requests for reimbursement to the grantor agency for expenditures disallowed under terms of the grant. City management believes such disallowances, if any, would be insignificant.

Construction Commitments

The City has various active construction projects as of September 30, 2015. The projects include construction in streets, parks, traffic, and water and sewer facilities. At year-end the City's significant commitments with contractors are as follows (amounts in thousands):

			Re	emaining
Project	Spe	nt-to-Date	Con	nmitment
Street Construction	\$	60,483	\$	24,926
Park Construction		11,807		1,332
Traffic Construction		7,109		311
Storm Water Utility Construction		22,136		7,104
Water and Sewer Construction		99,803		20,423
	\$	201,338	\$	54,096

The street, police and traffic construction projects are funded primarily by permanent improvement bonds proceeds. The park construction projects are funded by permanent improvement bond proceeds, certificate of obligation proceeds, and park fee revenues. Water and sewer and storm water utility construction projects are funded by revenue bond proceeds and cash from operating revenues of the water and sewer and storm water systems.

Litigation

The City is currently involved in several lawsuits in which some liability is probable. The potential liability as of September 30, 2015, cannot be determined. Pursuant to the Texas Tort Claims Act, damages would be capped at \$250,000.

The City is currently involved in an employment lawsuit in which the plaintiff alleges that the City's termination of an Arlington police officer was a violation of the City's personnel policies. The plaintiff elected to appeal his termination to an arbitrator. The arbitrator ruled that the officer be reinstated with back pay. The City appealed the arbitrator's decision. The Court ordered the City to reinstate the officer provided he passes certain requirements, which he has done. In June 2014, the court ruled to award the officer \$164,471 in back pay, but the City has appealed the ruling. In August 2015, the Fort Worth Court of Appeals issued an opinion requiring the trial court to set aside the judgment in accordance with the Court of Appeals' decision. Thus, the case is returning to the trial court for further proceedings. It is uncertain whether "set aside" requires the trial judge to uphold the termination or order another arbitration. Liability with regard to the

officer's back wages is probable. To the extent owed, back pay continues to accrue and a \$277,000 accrual has been recorded at September 30, 2015.

Various other claims and lawsuits are pending against the City. In the opinion of City management, the potential losses, in excess of APFA limitations (see Note 13) of insurance coverage, if any, on all claims will not have a materially adverse effect on the City's financial position as a whole.

13. RISK MANAGEMENT

The City's risk management activities are administered through various internal service funds.

Arlington Property Finance Authority (APFA)

The APFA was created for the purpose of acting on the City's behalf in financing various governmental programs as prescribed by ordinance or resolution of the City Council. In October 1986, the City Council adopted an ordinance to establish the City's Self-insurance and Risk Management Program (the "Program"). The purpose of the Program is to provide the City a defined and funded self-insurance program for bodily injury, property damage, personal injury, advertising injury, and regulatory injury.

Annual transfers from the General Fund and the Water Fund based on actuarial projections of Ultimate Losses, are made to support the program. Under the Program Ordinance, the annual surplus on deposit in the APFA Fund may be withdrawn upon order of the City's APFA Claims Board and used for any lawful purpose. The payments out of the APFA Fund for all purposes cannot exceed \$1,000,000 per occurrence and \$3,000,000 in aggregate in one annual period. Should claims exceed this amount, the excess claims are to be funded by other available City resources.

The APFA claims liabilities are actuarially determined annually to include the effects of specific incremental claims, adjustment expenses, and if probable and material, salvage and subrogation. The actuarially determined liabilities are reported at their present values using an expected future investment yield assumption of 1.0 percent.

Workers' Compensation

The City's workers' compensation plan provides City employees with workers' compensation insurance through the Workers' Compensation Fund (the "WCF"). Under this program, the WCF provides coverage for up to a maximum of \$500,000 per claim. The City purchases commercial insurance for claims in excess of coverage provided by the WCF. No settlements have utilized this commercial insurance coverage for the past three years. All City departments participate in the workers' compensation program. Payments to the WCF from such departments are based on actuarial estimates of the amounts needed to pay prior and current year claims and related administrative expenses. The WCF claims liabilities are actuarially determined annually to take into consideration recently settled claims, the frequency of claims and other economic and social factors. The actuarially determined liabilities are reported at their present values using an expected future investment yield assumption of 1.0 percent.

Group Health

Group medical benefits are paid through the Group Health Fund. Revenues are recognized from payroll deductions and from City contributions for employee and dependent coverage. Changes in the balances of claims liabilities during fiscal 2015 and 2014 were as follows (amounts in thousands):

	Work Compen		Неа	alth	APFA	Other
	2015	2014	2015	2014	2015 2014	2015 2014
Unpaid claims, Oct 1 Incurred Claims (including IBNRs	\$ 3,953	\$ 4,792	\$ 2,135	\$ 1,481	\$ 2,201 \$ 1,917	\$ - \$ -
and changes in estimates) Claim payments	2,599 (2,088)	411 (1,250)	24,489 (24,670)	24,452 (23,798)	950 1,666 (801) (1,382)	277 190
Unpaid claims, Sept 30	\$ 4,464	\$ 3,953	\$ 1,954	\$ 2,135	\$ 2,350 \$ 2,201	\$277 \$190

14. LEASES

As Lessee

As lessee, the City is committed under a lease for fire radio equipment. This lease is considered for accounting purposes to be a capital lease. The liability for future capital lease payments totals approximately \$9,860,000 and is reported as capital lease obligations current liabilities (approximately \$996,000) and capital lease obligations non-current liabilities (approximately \$8,864,000) in the General Fund.

Future minimum lease payments for capital lease including interest and principal are as follows (amounts in thousands):

Year Ending	
September 30	
2016	\$ 1,228
2017	1,228
2018	1,228
2019	1,228
2020	1,228
2021-2024	<u>4,912</u>
	11,052
Less Interest	1,192
Minimum future lease rentals	<u>\$9,860</u>

The City's investment in equipment under the capital lease arrangement as of September 30, 2015 is \$10,814,000.

<u>As Lessor</u>

Effective October 1, 1983, the City entered into a contract to lease a tract of land for the purpose of constructing and developing a hotel. The term of the lease is for an initial period of fifty years with renewal options for two additional terms of fifteen years each. The rental payments are based upon a percentage (ranging from 1.0 percent - 1.75 percent) of gross revenues (as defined in the agreement) through December 31, 2006. After December 31, 2006, the lessee shall pay the total annual rent of \$250,000. For each year thereafter the lessee shall pay an annual rent amount equal to the previous year's rent plus an increase not to exceed the effective percentage change in the Consumer Price Index (Specifically CPI-U for Dallas-Fort Worth region) for the previous 12 month period. Total rental payments received in 2015 were approximately \$286,400.

15. SETTLEMENT AGREEMENT

On April 27, 1999, the City entered into a Dispute Settlement Agreement and Agreement Not To Pursue Claim (the "Dispute Settlement Agreement") with the Texas Rangers baseball club (the "Rangers"). The Dispute Settlement Agreement relates to the amount of costs of acquiring certain tracts of land for the Project, which the City alleged should be paid by the Rangers (the "Claim").

The Dispute Settlement Agreement requires the Rangers to make annual installment payments, without interest, to the City on or before December 31 of each year as follows:

Year	Amount
2015	\$ 1,000,000
2016	1,000,000
2017	1,000,000
2018	1,000,000
2019	1,000,000
2020 to 2024	<u>5,000,000</u>
	10,000,000
Less Discount	2,286,000
	<u>\$7,714,000.</u>

The total is reported as a settlement agreement receivable by the City. The payment amounts will be reduced effective in fiscal year 2016 to reflect reduced interest rates. The payment in 2024 is due on or before March 1. By entering into this agreement, the City agreed to release and discharge the Rangers from the Claim.

16. CAPITAL LEASE

A lease agreement was executed on June 23, 1992 between the Texas Rangers, Ltd. (the Rangers) and the City for the Ballpark Complex Development (the Facility). The lease is a triple net lease to the Rangers, with the Rangers retaining all concession and signage rights. The Rangers agreed to pay a base rent of \$2,000,000 per year for the 30-year term of the lease. At the end of the lease, the Rangers have the option to purchase the Facility, excluding the linear park, at a cost of \$60,000,000, with full credit given for all base and additional rents paid, as well as up to \$1,500,000 annual credit for maintenance costs paid on the Facility by the Rangers. If the purchase option is exercised, the Rangers are committed to play baseball in the City for ten additional years.

Pursuant to applicable accounting standards, the lease of the Facility to the Rangers has been accounted for as a capital lease.

Minimum future rentals are as follows:

\$ 2,000,000
2,000,000
2,000,000
2,000,000
2,000,000
7,055,556
17,055,556
4,688,694
<u>\$12,366,862</u>

17. CONDENSED COMPONENT UNIT INFORMATION

The City includes seven discretely presented component units in its reporting entity (see note I.B.). Condensed component unit information for the year ended September 30, 2015, for all discretely presented component units is as follows (amounts in thousands):

Condensed Schedule of Net Position

	Arlington Tomorrow <u>Foundation</u>	Housing <u>Authority</u>	Other Discretely Presented Component <u>Units</u>	Total Discretely Presented Component <u>Units</u>
Current and other assets	\$105,996	\$3,997	\$1,342	\$ 111,335
Capital assets		271	177	448
Total assets	<u>105,996</u>	4,268	<u>1,519</u>	111,783
Other liabilities	1,254	619	501	2,374
Total liabilities	1,254	619	501	2,374
Net position:				
Net investment in capital assets	-	271	177	448
Restricted	104,742	7	-	104,749
Unrestricted	<u> </u>	3,371	841	4,212
Total net position	<u>\$104,742</u>	<u>\$3,649</u>	<u>\$1,018</u>	<u>\$109,409</u>

Condensed Schedule of Activities

			Other	Total
			Discretely	Discretely
	Arlington		Presented	Presented
	Tomorrow	Housing	Component	Component
	Foundation	<u>Authority</u>	<u>Units</u>	<u>Units</u>
Expenses	<u>\$7,290</u>	<u>\$26,906</u>	<u>\$9,932</u>	<u>\$44,128</u>
Program Revenues:				
Charges for services	-	-	5,354	5,354
Operating grants and				
contributions	-	26,820	4	26,824
Capital grants and				
Contributions			<u>4,565</u>	4,565
Net Program (Expense) Revenue	(7,290)	(86)	(9)	<u>(7,385)</u>
Interest Revenues	2,602	6	2	2,610
Other NonTax General Revenues	<u>(4,707)</u>	182		<u>(4,525)</u>
Change in Net position	(9,395)	102	(7)	(9,300)
Net position, October 1,	114,137	3,547	1,025	118,709
Net position, September 30	<u>\$104,742</u>	<u>\$ 3,649</u>	<u>\$ 1,018</u>	<u>\$109,409</u>

APPENDIX C

FORM OF OPINION OF BOND COUNSEL

[Form of Bond Counsel Opinion]

[Date]

\$39,185,000 CITY OF ARLINGTON, TEXAS WATER AND WASTEWATER SYSTEM REVENUE BONDS SERIES 2016A

WE HAVE represented the City of Arlington, Texas (the "Issuer") as its bond counsel in connection with an issue of bonds (the "Bonds") described as follows:

CITY OF ARLINGTON, TEXAS, WATER AND WASTEWATER SYSTEM REVENUE BONDS, SERIES 2016A, dated June 1, 2016, in the principal amount of \$39,185,000.

The Bonds mature, bear interest, are subject to redemption prior to maturity and may be transferred and exchanged as set out in the Bonds and in the ordinance adopted by the City Council of the Issuer authorizing their issuance (the "Ordinance").

WE HAVE represented the Issuer as its bond counsel for the sole purpose of rendering an opinion with respect to the legality and validity of the Bonds under the Constitution and laws of the State of Texas and with respect to the exclusion of interest on the Bonds from gross income for federal income tax purposes. We have not investigated or verified original proceedings, records, data or other material, but have relied solely upon the transcript of proceedings described in the following paragraph. We have not assumed any responsibility with respect to the financial condition or capabilities of the Issuer or the disclosure thereof in connection with the sale of the Bonds.

IN OUR CAPACITY as bond counsel, we have participated in the preparation of and have examined a transcript of certified proceedings pertaining to the Bonds, on which we have relied in giving our opinion. The transcript contains certified copies of certain proceedings of the Issuer and customary certificates of officers, agents and representatives of the Issuer, and other public officials; and other certified showings relating to the authorization and issuance of the Bonds. We have examined executed Bond No. 1 of this issue. We have also examined such applicable provisions of the Internal Revenue Code of Page 2

1986, as amended (the "Code"), court decisions, Treasury Regulations and published rulings of the Internal Revenue Service (the "Service") as we have deemed relevant. Capitalized terms used herein, unless otherwise defined, have the meanings set forth in the Ordinance adopted by the Issuer with respect to the issuance of the Bonds.

BASED ON SUCH EXAMINATION, IT IS OUR OPINION THAT:

- (A) The transcript of certified proceedings evidences complete legal authority for the issuance of the Bonds in full compliance with the Constitution and laws of the State of Texas presently effective and, therefore, the Bonds constitute valid and legally binding special obligations of the Issuer; and
- (B) The Bonds are payable from and secured by a lien on and pledge of the Net Revenues of the City's water and wastewater system, as defined and described in the Ordinance.

THE RIGHTS OF THE OWNERS of the Bonds are subject to the applicable provisions of the federal bankruptcy laws and any other similar laws affecting the rights of creditors of political subdivisions generally, and may be limited by general principles of equity which permit the exercise of judicial discretion.

IT IS OUR FURTHER OPINION THAT:

- (1) Interest on the Bonds is excludable from gross income for federal income tax purposes under existing law; and
- (2) The Bonds are not "private activity bonds" within the meaning of the Code and, as such, interest on the Bonds is not subject to the alternative minimum tax on individuals and corporations, except that interest on the Bonds will be included in the "adjusted current earnings" of a corporation (other than any S corporation, regulated investment company, REIT or REMIC) for purposes of computing its alternative minimum tax liability.

In providing such opinions, we have relied on representations of the Issuer, the Issuer's Financial Advisor and the Purchaser with respect to matters solely within the knowledge of the Issuer, the Issuer's Financial Advisor and the Purchaser, respectively, which we have not independently verified and have assumed for purposes of this opinion continuing compliance with the covenants in the Ordinance pertaining to those sections of the Code that affect the exclusion from gross income of interest on the Bonds for federal

Page 3

income tax purposes. In the event that such representations are determined to be inaccurate or incomplete or the Issuer fails to comply with the foregoing provisions of the Ordinance, interest on the Bonds could become includable in gross income from the date of original delivery, regardless of the date on which the event causing such inclusion occurs.

Except as stated above, we express no opinion as to any federal, state or local tax consequences resulting from the receipt or accrual of interest on, or acquisition, ownership or disposition of, the Bonds.

Owners of the Bonds should be aware that the ownership of tax-exempt obligations may result in collateral federal income tax consequences to financial institutions, life insurance and property and casualty insurance companies, certain S corporations with Subchapter C earnings and profits, individual recipients of Social Security or Railroad Retirement benefits, taxpayers who may be deemed to have incurred or continued indebtedness to purchase or carry tax-exempt obligations, low and middle income taxpayers otherwise qualifying for the health insurance premium assistance credit and individuals otherwise qualifying for the earned income tax credit. In addition, certain foreign corporations doing business in the United States may be subject to the "branch profits tax" on their effectively-connected earnings and profits (including tax-exempt interest such as interest on the Bonds).

The opinions set forth above are based on existing law, which is subject to change. Such opinions are further based on our knowledge of facts as of the date hereof. We assume no duty to update or supplement these opinions to reflect any facts or circumstances that may hereafter come to our attention or to reflect any changes in any law that may thereafter occur or become effective. Moreover, our opinions are not a guarantee of result and are not binding on the Service; rather, such opinions represent our legal judgment based upon our review of existing law and in reliance upon the representations and covenants referenced above that we deem relevant to such opinions. The Service has an ongoing audit program to determine compliance with rules that relate to whether interest on state or local obligations is includable in gross income for federal income tax purposes. No assurance can be given as to whether or not the Service will commence an audit of the Bonds. If an audit is commenced, in accordance with its current published procedures, the Service is likely to treat the Issuer as the taxpayer. We observe that the Issuer has covenanted in the Ordinance not to take any action, or omit to take any action within its control, that if taken or omitted, respectively, may result in the treatment of interest on the Bonds as includable in gross income for federal income tax purposes.

Financial Advisory Services Provided By

